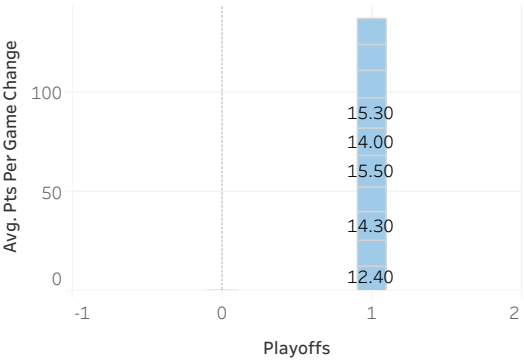


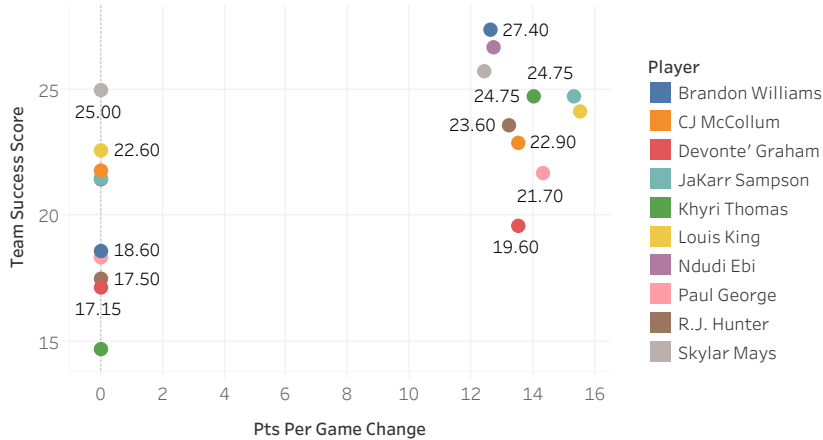
Talent and Development vs. Team Performance in NBA

Average Pts Per Game Change by Playoff Appearance



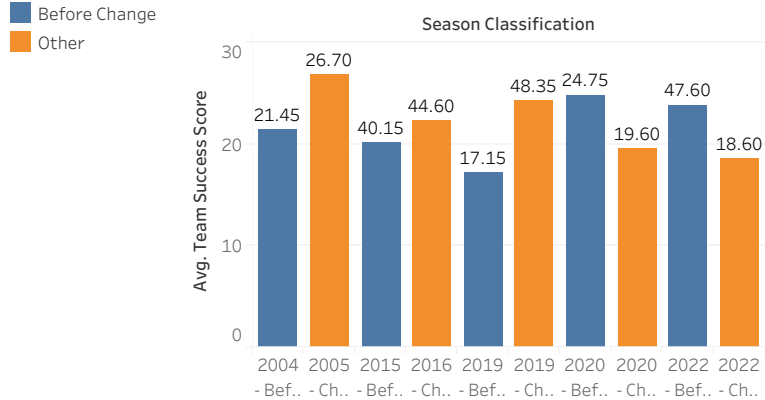
- Demonstrates the average increase in points per game among players who reached the playoffs, signifying a positive correlation between playoff appearances and individual player development.

Team Success vs. Player Improvement



- A scatter plot correlating individual player improvements with team success scores, suggesting that significant jumps in player performance contribute to the team's overall success in the season.

Average Team Success Score by Season Classification



- Compares team success scores before and after key player development milestones, indicating the potential long-term benefits of talent development on team performance.