


Step 1: Main Interface

 Student Management

Name

Age


Grade

Add Student

Delete Student

Name	Age	Grade
------	-----	-------

Step 2: Enter Student Details

 Student Management

Name

Priya K

Age

15

Grade


B

Add Student

Delete Student

Name	Age	Grade
------	-----	-------

Step 3: Click Add Student

 Student Management

Name

Age

Grade

Add Student

Delete Student

Name	Age	Grade
Priya K	15	B

Step 4: Successful Add Message

Student Management

Name

Priya K

Age

15

Grade

B

Add Student

Delete Student

Name	Age	Grade
Priya K	15	B

Success

All the fields are stored!

OK

Step 5: Trying to Delete Without Selecting a Student.

Student Management

Name

Age

Grade

Add Student

Delete Student


Name	Age	Grade
Priya K	15	B
Rahul G	15	C
Fathima A	15	A
Hema M	15	O

Error

Please select any student details!

OK

Step 6: Selecting a Student Record

 Student Management

Name

Age

Grade

Add Student

Delete Student

Name	Age	Grade
Priya K	15	B
Rahul G	15	C
Fathima A	15	A
Hema M	15	O

