

**Note:**

The dashboard only displays movies with box office data  
Filter can be applied by clicking on the top left icon of this dashboard

**Insights:**

Q2 witness high Total Box Office  
There is a parabolic relationship between Box Office and IMDB rating  
IMDB rating changes significantly throughout the year

Total movies

2610

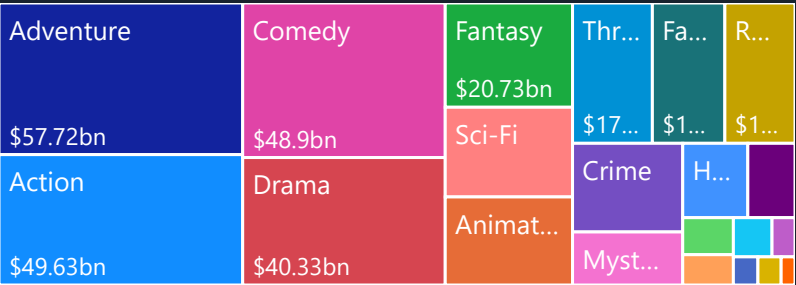
Average IMDB Rating

6.44

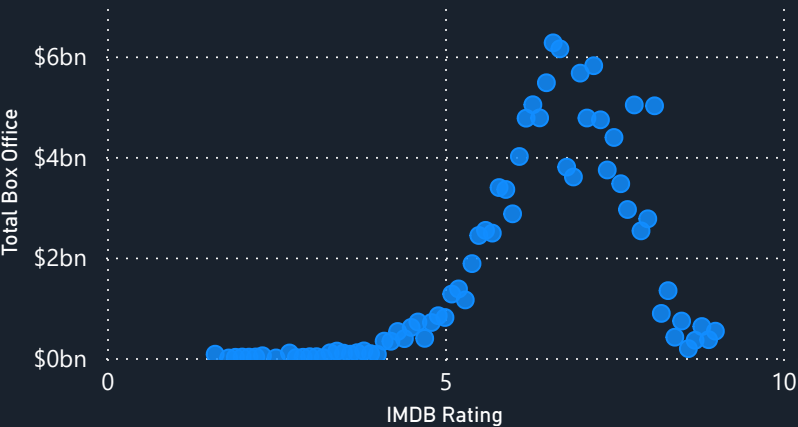
Total Box Office Revenue

\$129.76bn

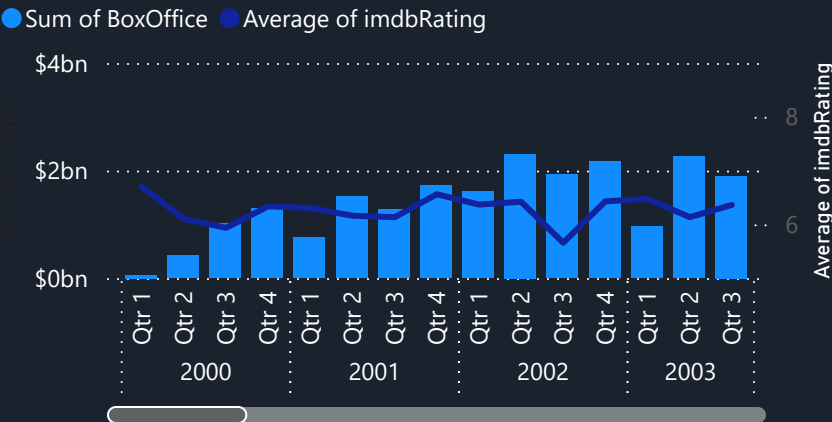
Total box office by genre



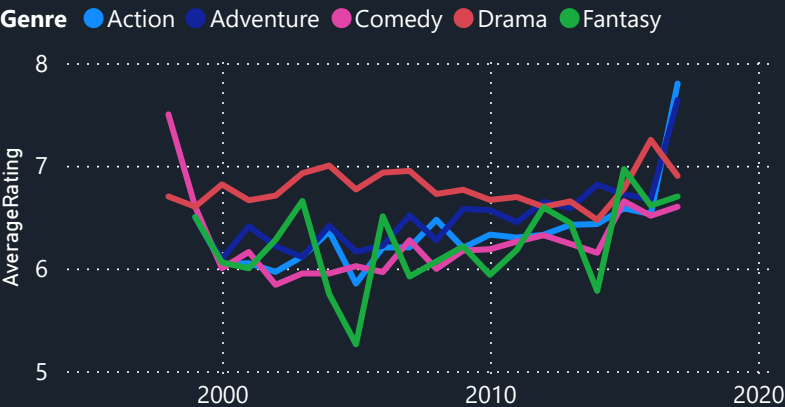
Total Box Office vs IMDB Rating



Box Office by Year and Quarter



Average Rating of Top 5 Box Office Genre



Top 10 movies with gross revenue

Title	Genre	Total Box Office
Star Wars: The Force Awakens	Action, Adventure, Fantasy	\$936,658,640
Avatar	Action, Adventure, Fantasy	\$749,700,000
The Avengers	Action, Sci-Fi	\$623,279,547
The Dark Knight	Action, Crime, Drama	\$533,316,061
Jurassic World	Action, Adventure, Sci-Fi	\$528,757,749
Beauty and the Beast	Family, Fantasy, Musical	\$503,685,062
The Dark Knight Rises	Action, Thriller	\$448,130,642
Shrek 2	Animation, Adventure, Comedy	\$436,471,036
Star Wars: Episode I - The Phantom Menace	Action, Adventure, Fantasy	\$431,000,000

Top 10 movies with IMDB Rating

Title	Genre	Movie IMDB Rating
Avatar	Action, Adventure, Fantasy	7.80
Avengers: Age of Ultron	Action, Adventure, Sci-Fi	7.40
Beauty and the Beast	Family, Fantasy, Musical	7.50
Jurassic World	Action, Adventure, Sci-Fi	7.00
Shrek 2	Animation, Adventure, Comedy	7.20
Star Wars: Episode I - The Phantom Menace	Action, Adventure, Fantasy	6.50
Star Wars: The Force Awakens	Action, Adventure, Fantasy	8.10
The Avengers	Action, Sci-Fi	8.10
The Dark Knight	Action, Crime, Drama	9.00