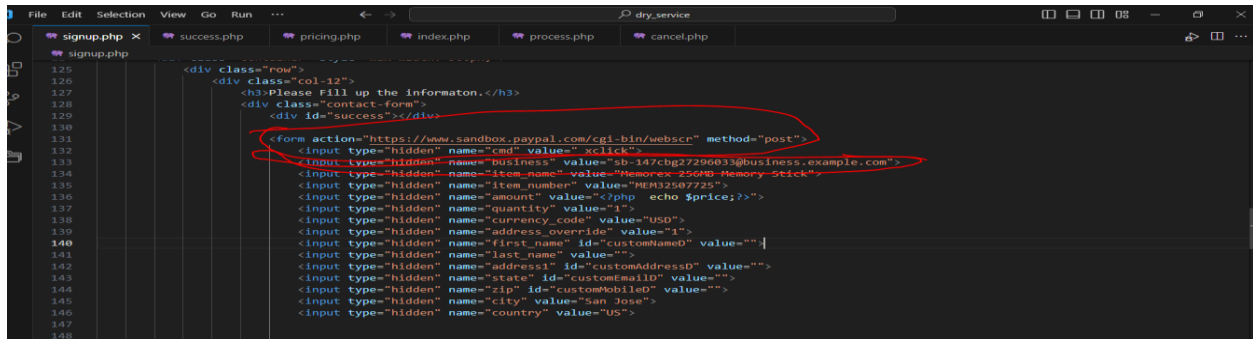


Dear sir, Here I write the step by step for setup the project

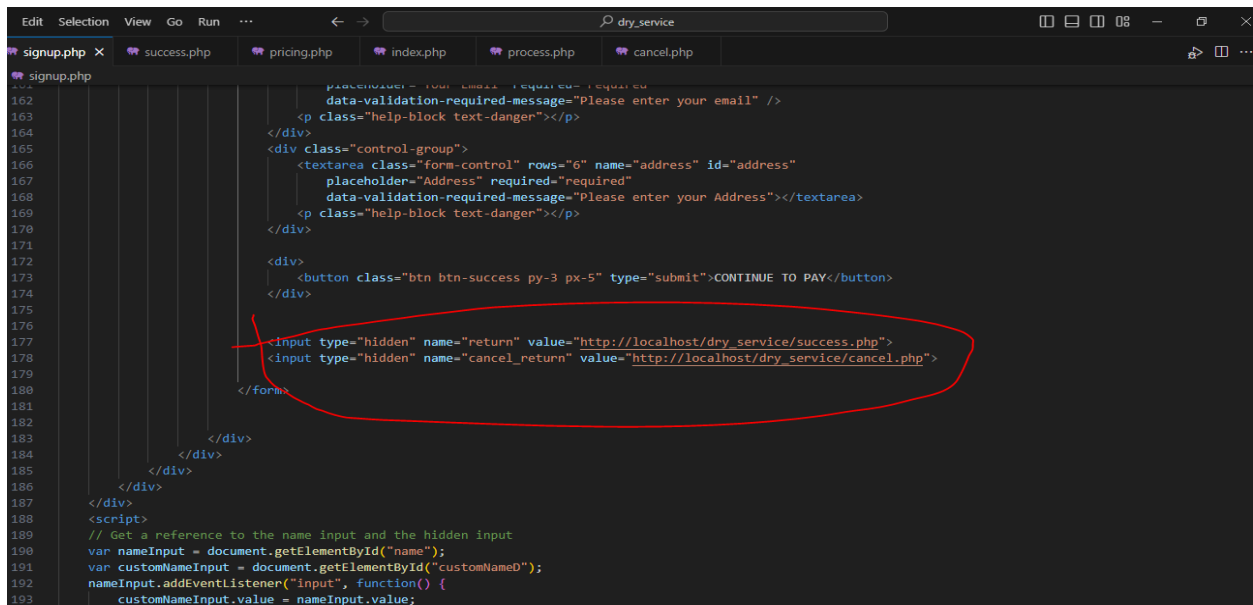
1) Sign up page



```
125 <div class="row">
126 <div class="col-12">
127 <h3>Please fill up the informaton.</h3>
128 <div class="contact-form">
129 <div id="success"></div>
130
131 <form action="https://www.sandbox.paypal.com/cgi-bin/webscr" method="post">
132 <input type="hidden" name="cmd_value" value="" xclick">
133 <input type="hidden" name="business" value="sb-147cbg27296033@business.example.com">
134 <input type="hidden" name="item_name" value="Memorex 256MB Memory Stick">
135 <input type="hidden" name="item_number" value="MEM32507725">
136 <input type="hidden" name="amount" value="<?php echo $price;?>">
137 <input type="hidden" name="quantity" value="1">
138 <input type="hidden" name="currency_code" value="USD">
139 <input type="hidden" name="address_override" value="1">
140 <input type="hidden" name="first_name" id="customName0" value="">
141 <input type="hidden" name="last_name" value="">
142 <input type="hidden" name="address1" id="customAddress0" value="">
143 <input type="hidden" name="state" id="customEmailID" value="">
144 <input type="hidden" name="zip" id="customMobile0" value="">
145 <input type="hidden" name="city" value="San Jose">
146 <input type="hidden" name="country" value="US">
147
148
```

****You give your account there.

**** remove this "sandbox."



```
162 <div class="form-control">
163 <input type="text" class="form-control" value="">
164 </div>
165 <div class="control-group">
166 <div class="form-control">
167 <input type="text" class="form-control" value="">
168 </div>
169 <div class="form-control">
170 <input type="text" class="form-control" value="">
171 </div>
172 <div>
173 <button class="btn btn-success py-3 px-5" type="submit">CONTINUE TO PAY</button>
174 </div>
175
176 <input type="hidden" name="return" value="http://localhost/dry_service/success.php">
177 <input type="hidden" name="cancel_return" value="http://localhost/dry_service/cancel.php">
178
179 </form>
180
181 </div>
182
183 </div>
184 </div>
185 </div>
186 </div>
187 </div>
188 <script>
189 // Get a reference to the name input and the hidden input
190 var nameInput = document.getElementById("name");
191 var customNameInput = document.getElementById("customName0");
192 nameInput.addEventListener("input", function() {
193 customNameInput.value = nameInput.value;
194
```

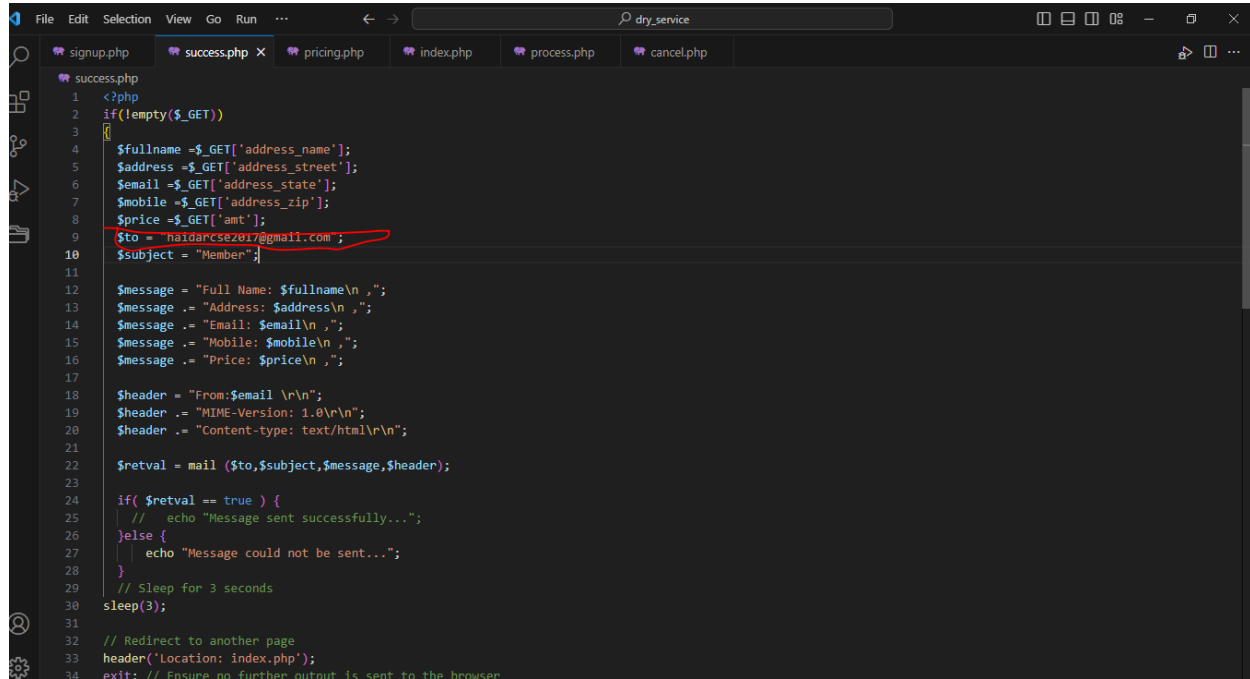
*** give here your URL

Example:

Your url/success.php

Your url/cancel.php

2) success.php page



```
1 <?php
2 if(!empty($_GET))
3 {
4     $fullname = $_GET['address_name'];
5     $address = $_GET['address_street'];
6     $email = $_GET['address_state'];
7     $mobile = $_GET['address_zip'];
8     $price = $_GET['amt'];
9     $to = naidancse2017@gmail.com;
10    $subject = "Member";
11
12    $message = "Full Name: $fullname\n ,";
13    $message .= "Address: $address\n ,";
14    $message .= "Email: $email\n ,";
15    $message .= "Mobile: $mobile\n ,";
16    $message .= "Price: $price\n ,";
17
18    $header = "From:$email \r\n";
19    $header .= "MIME-Version: 1.0\r\n";
20    $header .= "Content-type: text/html\r\n";
21
22    $retval = mail ($to,$subject,$message,$header);
23
24    if( $retval == true ) {
25        // echo "Message sent successfully...";
26    }else {
27        echo "Message could not be sent...";
28    }
29    // Sleep for 3 seconds
30    sleep(3);
31
32    // Redirect to another page
33    header('Location: index.php');
34    exit; // Ensure no further output is sent to the browser
```

*** given there your ***

Example:

Your url/success.php

Your url/cancel.php