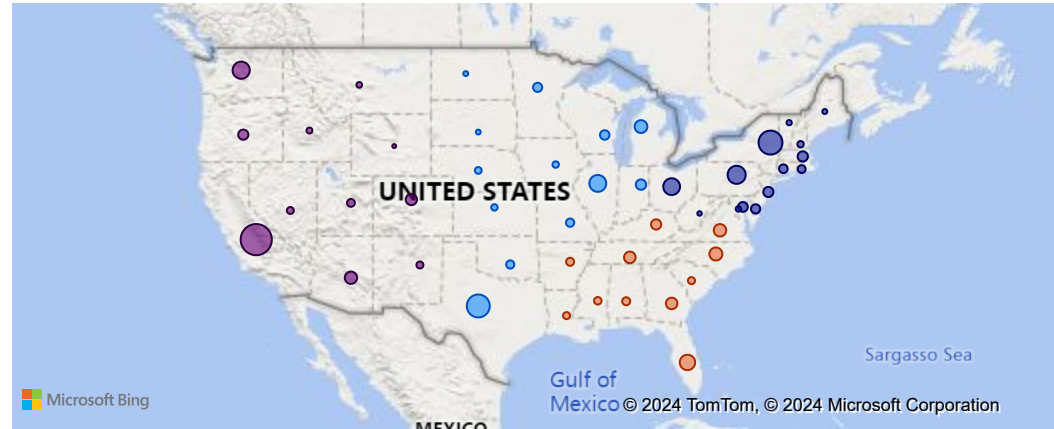


Sales by Category

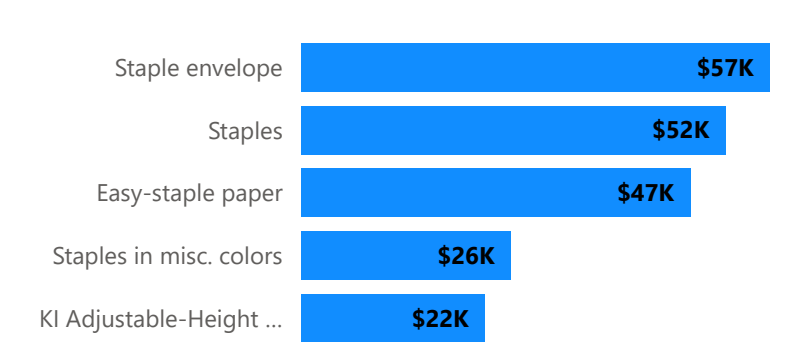
| Category | YTD Sales | PYTD Sales | YOY Sales | Trend |
|-----------------|-----------|------------|-----------|-------|
| Furniture | \$2.5M | \$2.5M | 0.73% | ▲ |
| Office Supplies | \$6.9M | \$7.0M | -1.22% | ▼ |
| Technology | \$2.1M | \$2.1M | -1.37% | ▼ |

Sales by State

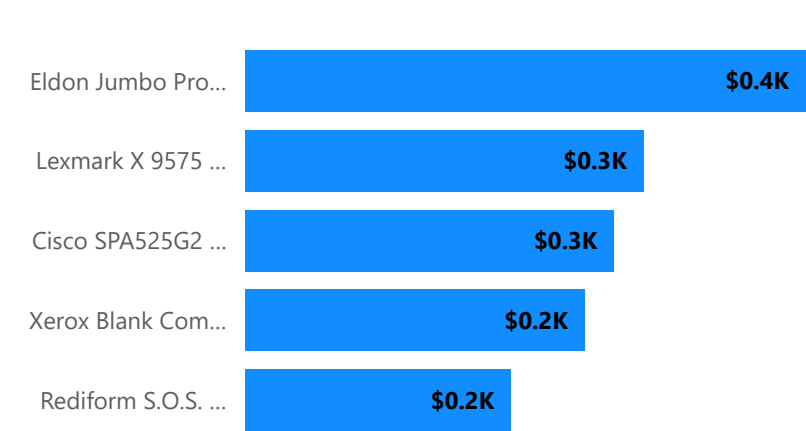
customer_region ● Central ● East ● South ● West



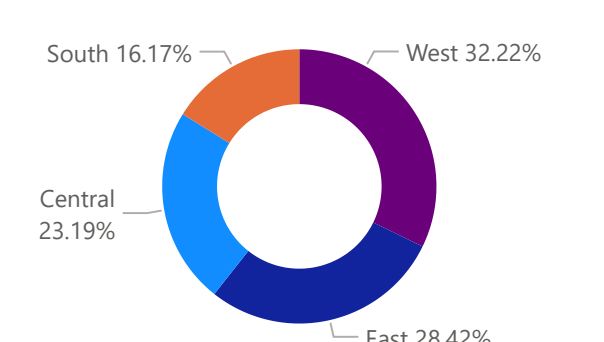
Top 5 Products by YTD Sales



Bottom 5 Products by YTD Sales



YTD Sales by Region



YTD Sales by Shipping Type

