

Dashboard Accident| 2019 - 2022



Total Accident in 2022

144.419

▼ -11,7%

● Highest ● Lowest



Jan Feb Mar Apr May Jun Jul Aug Sep Oct Nov Dec

Total Accident Fatal 2022

1.549

▼ -24,7%



Jan Feb Mar Apr May Jun Jul Aug Sep Oct Nov Dec

Total Accident serious 2022

18.777

▼ -14,6%



Jan Feb Mar Apr May Jun Jul Aug Sep Oct Nov Dec

Total Accident Slight 2022

124.093

▼ -11,0%



Jan Feb Mar Apr May Jun Jul Aug Sep Oct Nov Dec



547

▼ -32,0%



9.013

▲ 9,2%



210.278

▼ -12,0%



21.430

▼ -11,8%



2.009

▼ -23,4%



21.338

▼ -10,4%

Fatal (souls)

2.855

▼ -26,4%

Serious (souls)

27.045

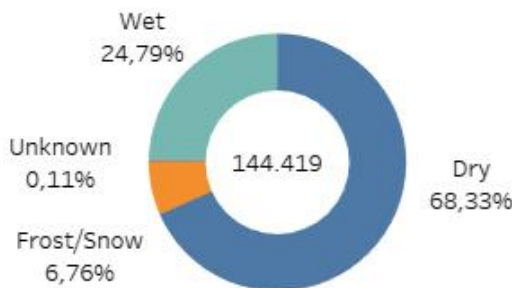
▼ -16,3%

Slight (souls)

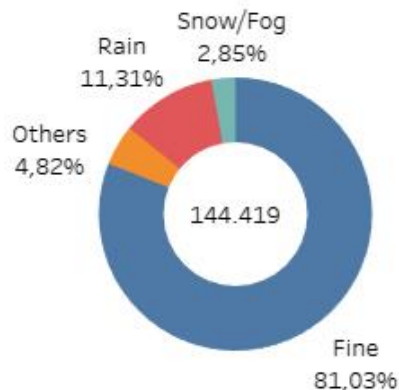
165.837

▼ -10,8%

Total Accident by Road surface



Total Accident by Weather Conditions



Light Condition

107.768



Daylight Darkness .. Darkness .. Darkness .. Darkness ..

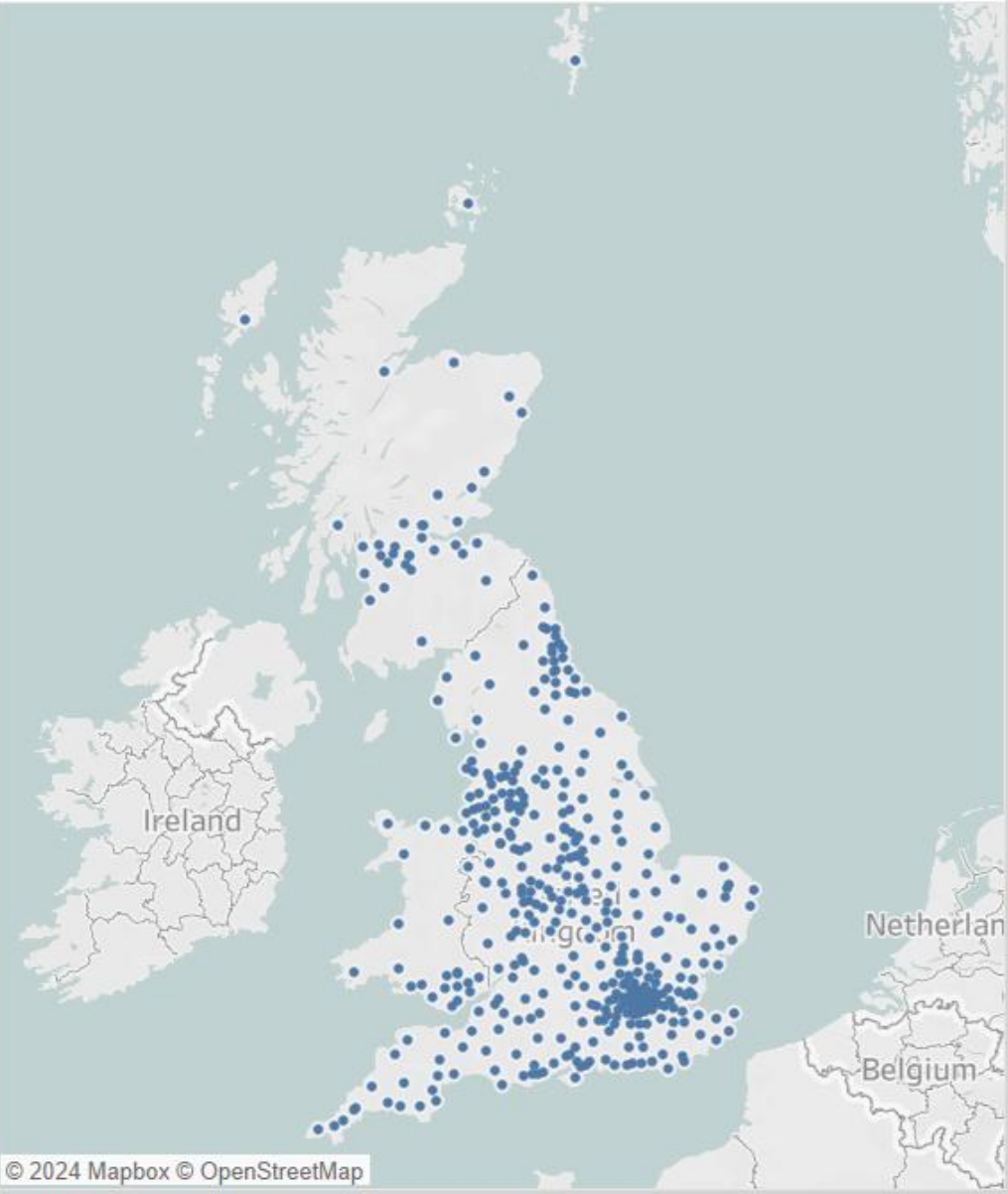
Districk Location Accident



Top 10 District Total Casualties

| | |
|------------------|--------|
| Birmingham | 18.674 |
| Leeds | 12.438 |
| Manchester | 9.437 |
| Bradford | 9.268 |
| Liverpool | 8.669 |
| Sheffield | 7.787 |
| Kirklees | 7.025 |
| Westminster | 6.471 |
| Glasgow City | 6.065 |
| Bristol, City of | 5.868 |

District by Accident



Dashboard Accident| 2019 - 2022

Total Accident in 2022
144.419
▼ -11,7%



Total Accident Fatal 2022
1.549
▼ -24,7%



Total Accident serious 2022
18.777
▼ -14,6%



Total Accident Slight 2022
124.093
▼ -11,0%



547
▼ -32,0%



9.013
▲ 9,2%



210.278
▼ -12,0%



21.430
▼ -11,8%



2.038
▼ -2,4%



338
▼ -0,4%

Fatal (souls)

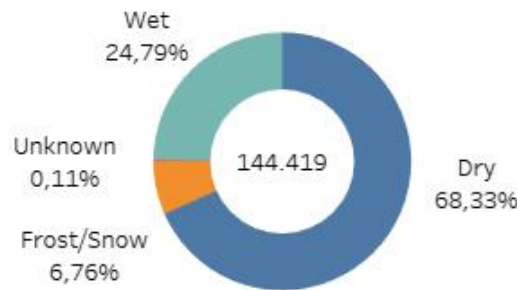
2.855
▼ -26,4%

Serious (souls)

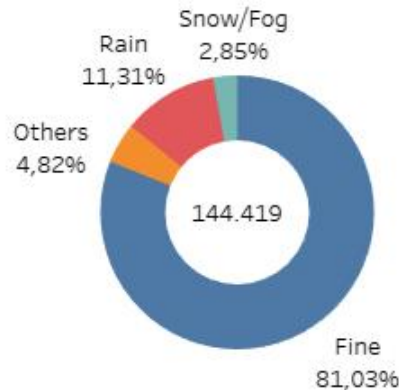
27.045
▼ -16,3%

165.837
▼ -10,8%

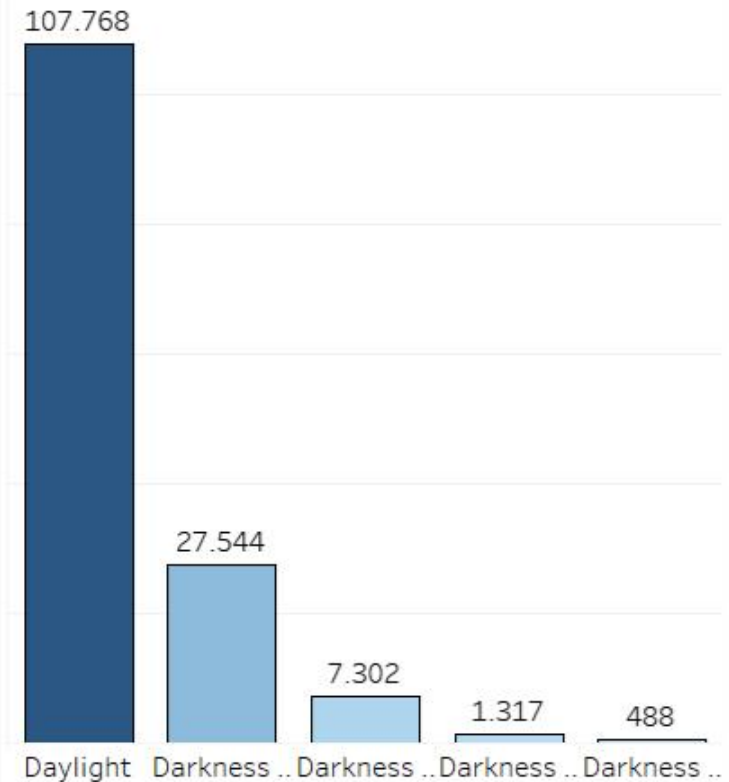
Total Accident by Road surface



Total Accident by Weather Conditions



Light Condition



Filter



Select Year

- ☐ 2019
- ☐ 2020
- ☐ 2021
- ☒ 2022