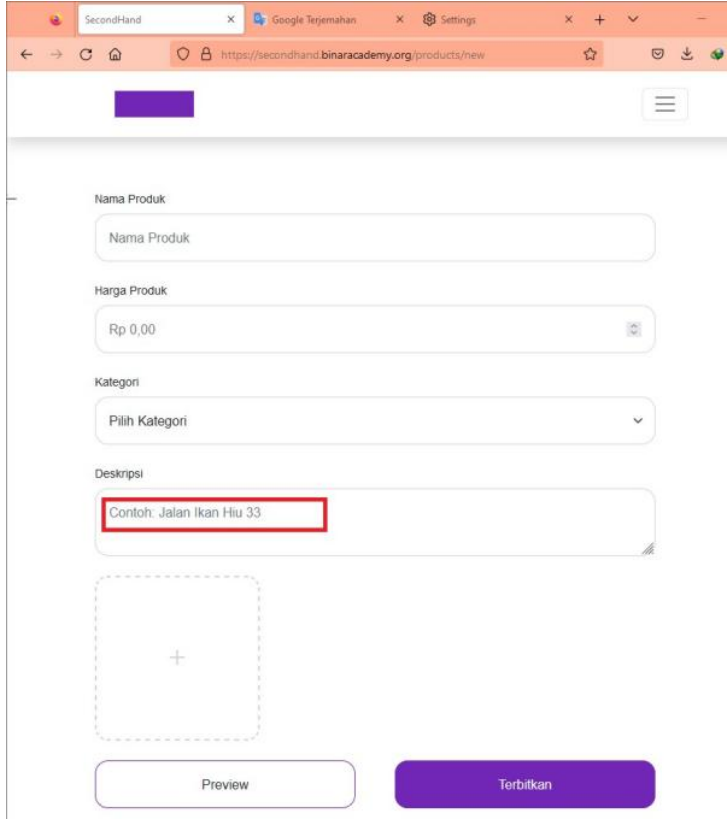
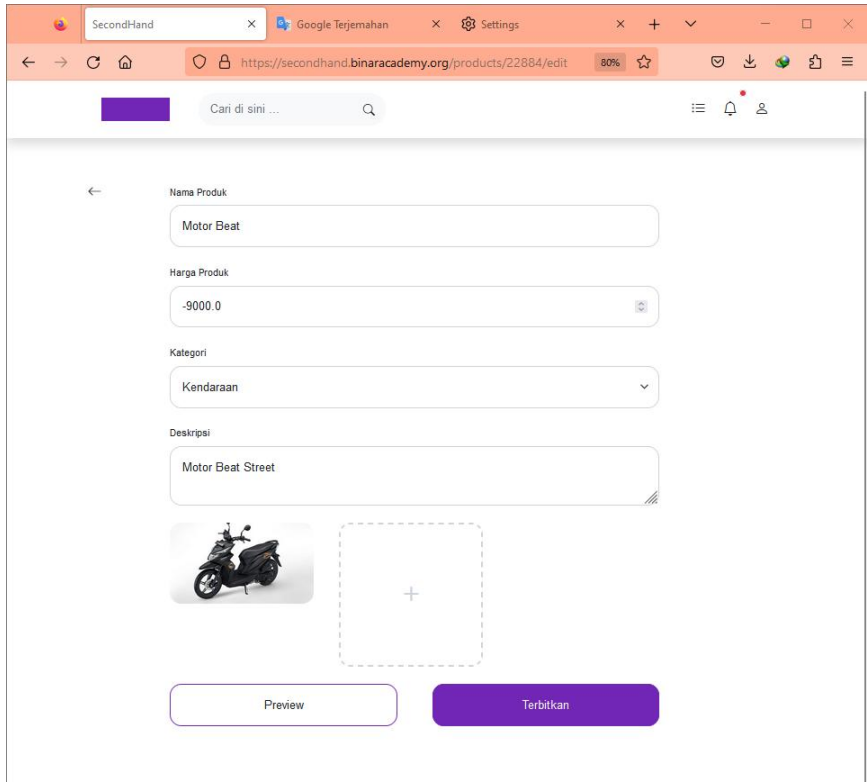


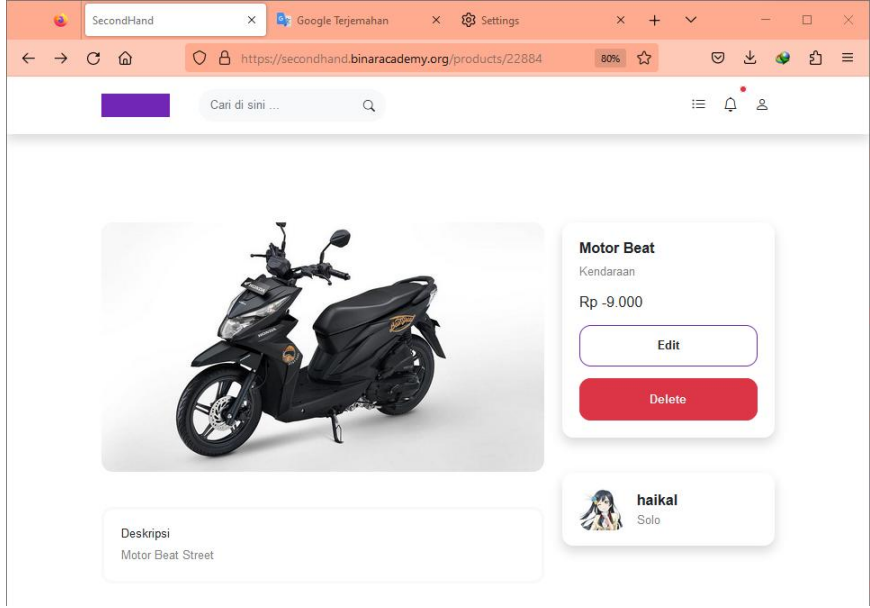
#1

Date	18-07-2023
Title	[Secondhand][Add Products] Placeholder for the product description field is wrong.
Desc	<p>When user want to fill in Add Product form in product page, in Description field, the placeholder is not contain the example of the product description. But the example of address field.</p> <p>Actual result: Placeholder contain the example input of the Address field</p> <p>Expected result: Placeholder must contain the example input of the Product description</p> <p>Additional Details:</p> <ul style="list-style-type: none">- Device: PC, Screen Resolution 1920 x 1080- Operating System : Windows 11 Pro 64-bit- Browser: Mozilla Firefox Version 118.0.2- Repro Rate 100%
Steps	<ol style="list-style-type: none">1. User login the websites2. User click on “ + Jual” in dashboard page3. User in Add Product page.
Attachment	
Severity	Minor
Priority	Low
Label	Web

Reporter	Haikal Zamzami
Assignee	-

#2

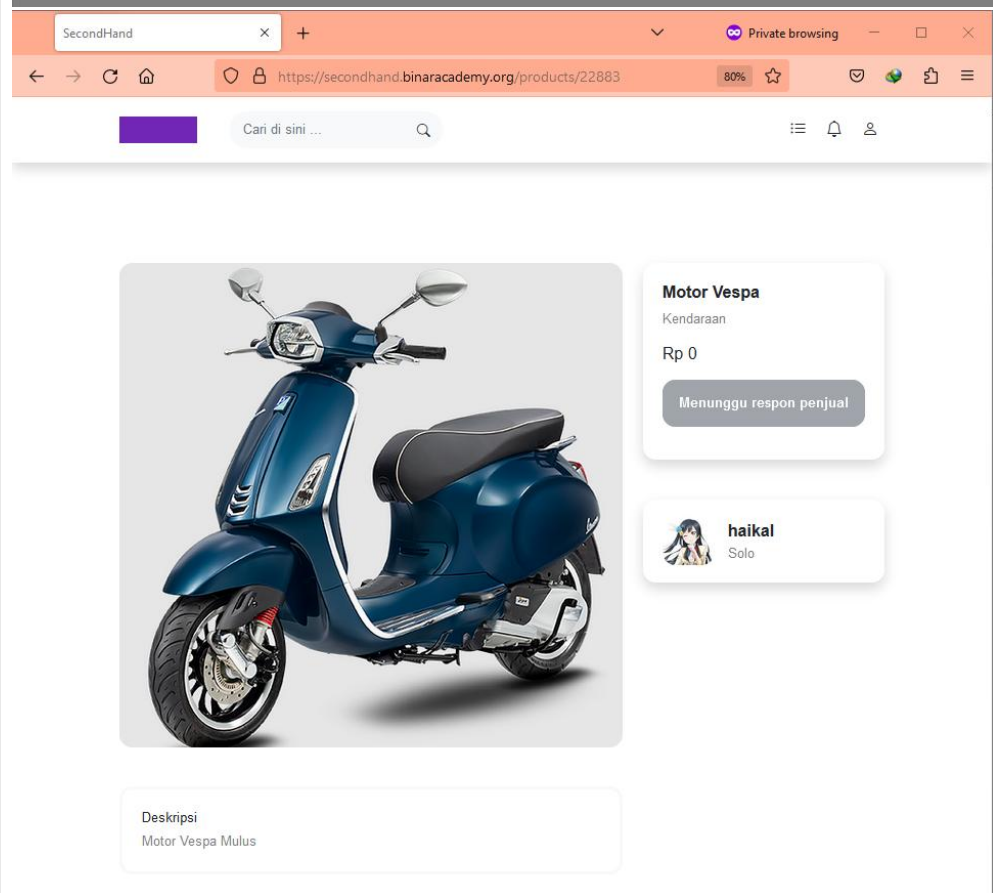
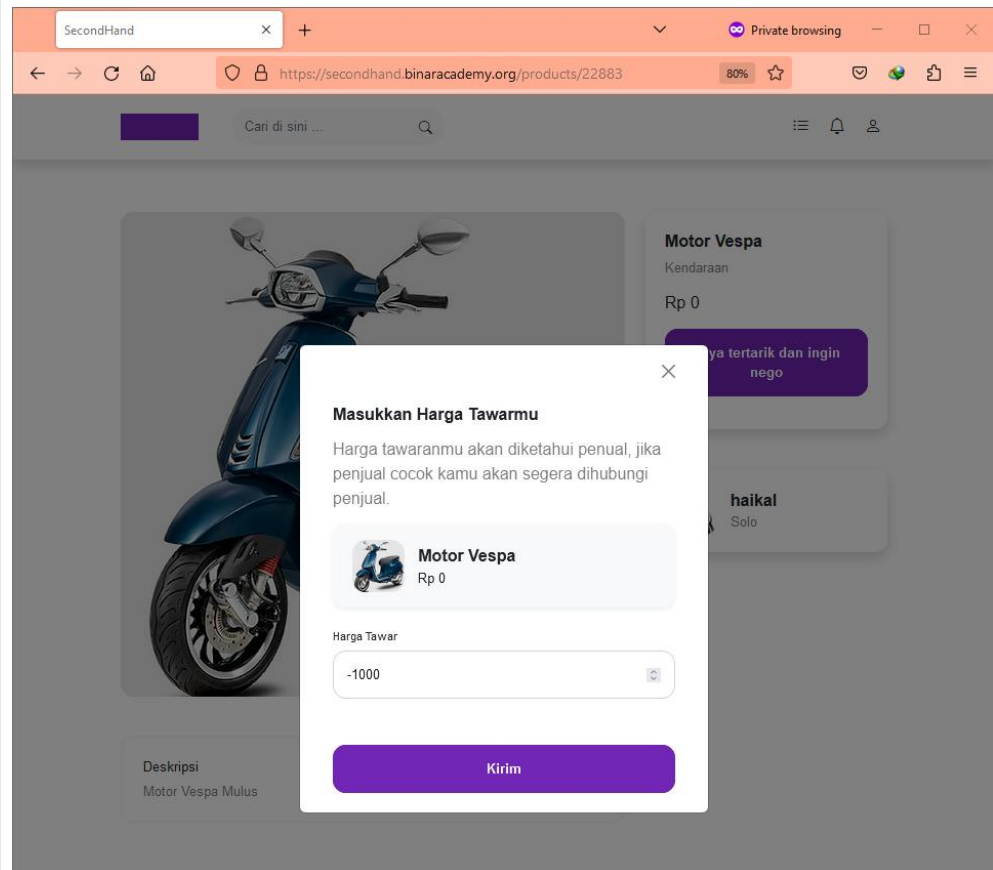
Date	18-07-2023
Title	[Secondhand][Products] User can Add Product even the price is under Rp 0;
Desc	<p>In Add Product form, user can input the price under 0 until minus. And the user can save product form and the the product can be published.</p> <p>Actual result: Can input the price under 0 and the form can be save.</p> <p>Expected result: Showing a message "Price can not be under 0, please input the price above 0".</p> <p>Additional Details:</p> <ul style="list-style-type: none"> - Device: PC, Screen Resolution 1920 x 1080 - Operating System : Windows 11 Pro 64-bit - Browser: Mozilla Firefox Version 118.0.2 - Repro Rate 100%
Steps	<ol style="list-style-type: none"> 1. User login the websites 2. User click on " + Jual" in dashboard page 3. User in Add Product page 4. User fill in the Add Product forms 5. In Price field, user inputing the price under 0. 6. User click Terbitkan (save)
Attachment	

	
Severity	Critical
Priority	High
Label	Web
Reporter	Haikal Zamzami
Assignee	-

#3

Date	18-07-2023
Title	[Secondhand][Products] User can input the offering price under Rp 0;
Desc	<p>On the Dashboard page, when the user (buyer) chooses the product and makes an offer, they can input the price under Rp 0;.</p> <p>Actual result: Can input the price under 0 and the offer can save.</p> <p>Expected result: Showing a message "Price can not be under 0, please input the price above 0".</p> <p>Additional Details:</p> <ul style="list-style-type: none"> - Device: PC, Screen Resolution 1920 x 1080 - Operating System : Windows 11 Pro 64-bit - Browser: Mozilla Firefox Version 118.0.2 - Repro Rate 100%
Steps	<ol style="list-style-type: none"> 1. User login the websites 2. User click on their desired product 3. User in Product page 4. User click on "Saya tertarik dan ingin nego" button 5. In Price field, user inputing the price under 0. 6. User click Kirim(save)

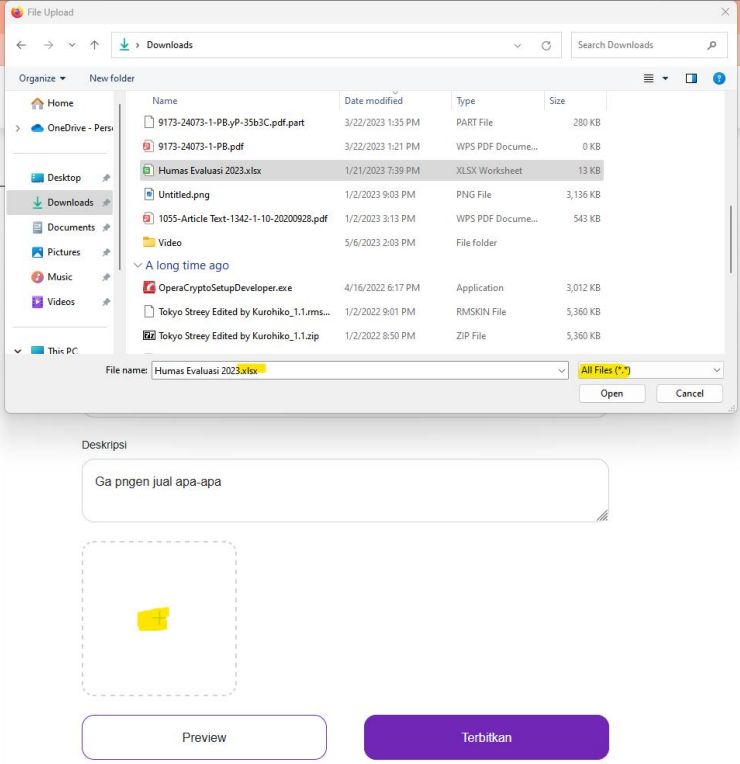
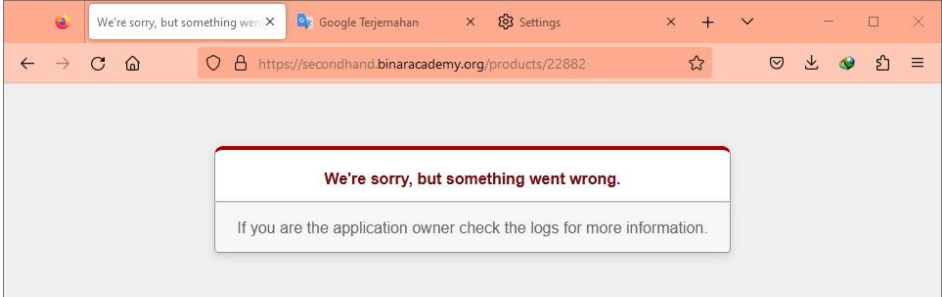
Attachment



Severity	Critical
Priority	High
Label	Web
Reporter	Haikal Zamzami
Assignee	-

#4

Date	18-07-2023
Title	[Secondhand][Product] Users can add product picture with other file extension.
Desc	<p>In Add Product form, when users upload an image, they can upload using other file extension than jpg or png format, when the users save the form, can cause an error but the product can still be added.</p> <p>Actual result: The error “We’re sorry, but something went wrong” appears</p> <p>Expected result: When the user has uploaded an image with other extension than .jpg or .png, will show a message “please use .jpg or .png format for the image”.</p> <p>Additional Details:</p> <ul style="list-style-type: none"> - Device: PC, Screen Resolution 1920 x 1080 - Operating System : Windows 11 Pro 64-bit - Browser: Mozilla Firefox Version 118.0.2 - Repro Rate 100%
Steps	<ol style="list-style-type: none"> 1. User login the websites 2. User click on “ + Jual” in dashboard page 3. User in Add Product page 4. User fill in all fields in Product forms 5. User click on + (add picture) button. 6. The file explorer window will appear. 7. The user selects a file in a format other than jpg and png 8. User click Terbitkan (save)

<p>Attachment</p>	 
<p>Severity</p>	<p>Critical</p>
<p>Priority</p>	<p>High</p>
<p>Label</p>	<p>Web</p>
<p>Reporter</p>	<p>Haikal Zamzami</p>
<p>Assignee</p>	<p>-</p>