

Uber

AnyTime



Overall



Vehicle
Type



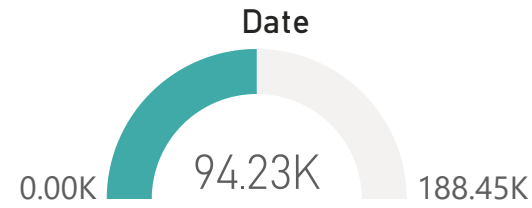
Revenue



Cancellati
on



Ratings



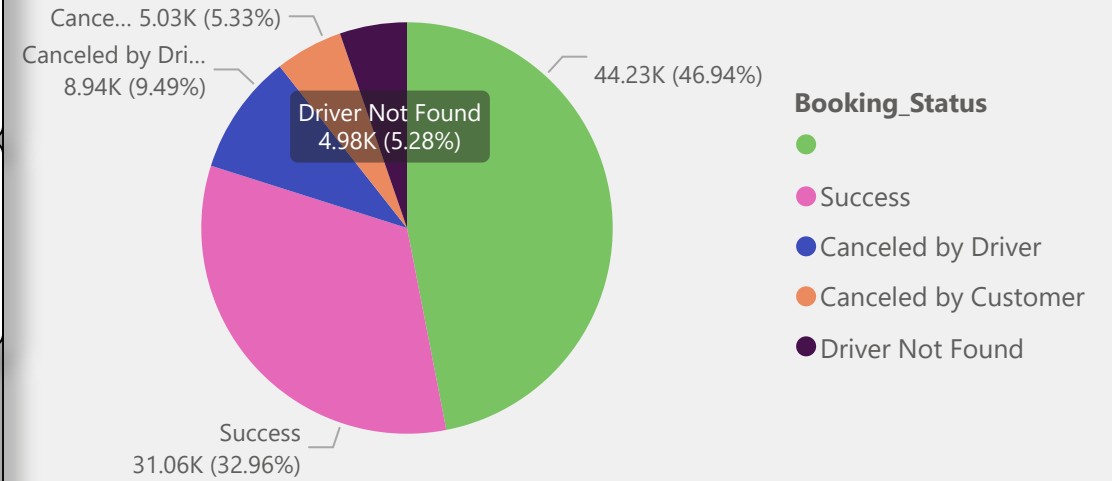
Total Booking

94227

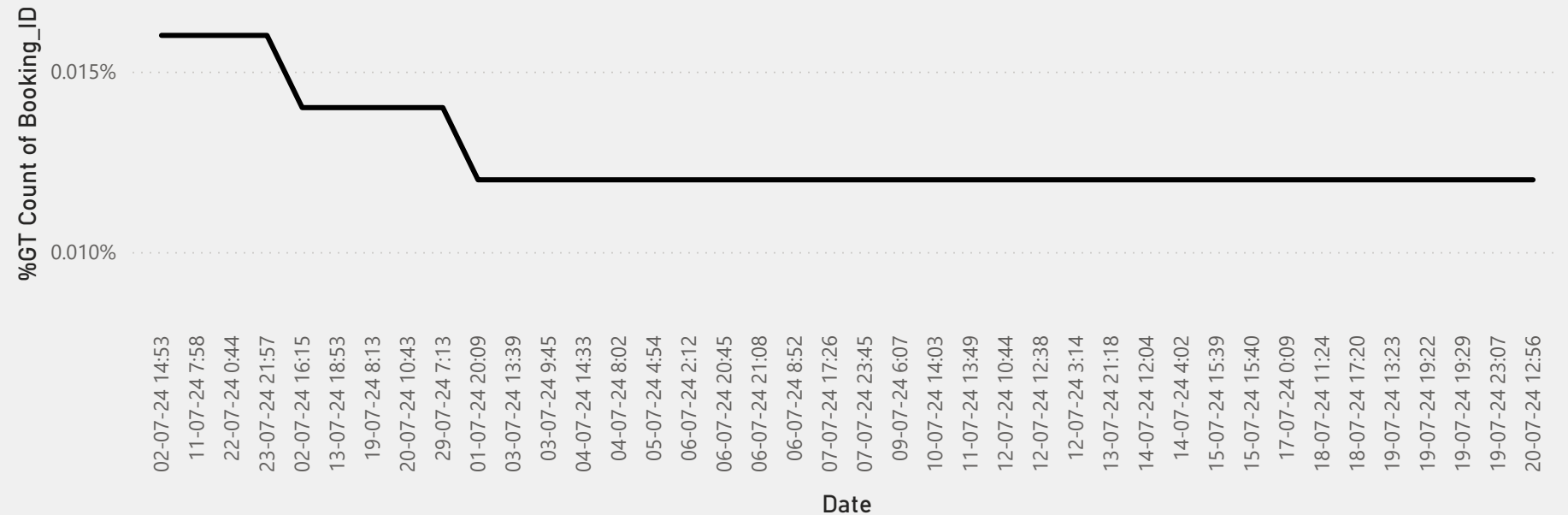
Total Booking value

27M

Booking Status breakdown



Ride volume overtime





4.053M 3M 24.74 113K
7.970M 4.957M 24.8 221.9K
11.741M 4.921M 24.8 219.9K

Uber AnyTime
7.892M 4.903M 24.9 220.8K

7.927M 4.854M 17.5 156.6K
7.945M 4.960M 25.0 226.6K
8.021M 5.001M 24.9 226.5K

Overall

Vehicle Type

Revenue

Cancellation

Ratings

Vehicle Type	Total Booking Value	Success Booking Value	Avg. Distance Travelled	Total Distance Travelled
Prime Sedan				
Prime SUV				
Prime Plus				
Mini				
Auto				
Bike				
E-Bike				

Uber AnyTime

Overall

Vehicle Type

₹

Revenue

Cancellation

Ratings

booking by Payment_Method

Payment_Method	Sum of Booking_Value
Cash	9.5M
UPI	7M
Credit Card	0.5M
Debit Card	0.1M

Date

0.00K75.28K150.57K

Top 5 customer

Customer_ID	Sum of Booking_Value
CID100043	357
CID100046	385
CID100070	491
CID100084	473
CID100085	440
CID100118	230
CID100206	291
Total	17019199

booking by Payment_Method

Date	Sum of Ride_Distance
17-07-24 0:09	205
04-07-24 14:33	195
10-07-24 19:39	180
30-07-24 4:33	175
04-07-24 11:45	170
05-07-24 4:54	165
24-07-24 4:39	155
22-07-24 3:50	150
15-07-24 15:40	148
28-07-24 12:27	145
06-07-24 21:08	142
21-07-24 20:16	140
26-07-24 16:06	138
22-07-24 5:03	135
22-07-24 3:54	132
07-07-24 23:01	130
15-07-24 12:32	128
28-07-24 8:07	125
02-07-24 14:53	122
18-07-24 3:59	120
19-07-24 13:23	118
16-07-24 7:54	115
30-07-24 13:35	112
01-07-24 23:37	110
20-07-24 1:14	108
16-07-24 3:39	105
21-07-24 0:35	102
27-07-24 17:29	100
02-07-24 2:40	98
05-07-24 23:28	95
06-07-24 2:12	92
06-07-24 20:55	90
02-07-24 10:41	88
13-07-24 5:44	85
19-07-24 21:10	82
23-07-24 21:57	80
06-07-24 21:14	78
14-07-24 8:43	75
04-07-24 4:04	72
22-07-24 0:59	70
06-07-24 3:49	68
27-07-24 3:02	65
10-07-24 23:17	62

Uber AnyTime



Overall



Vehicle
Type



Revenue

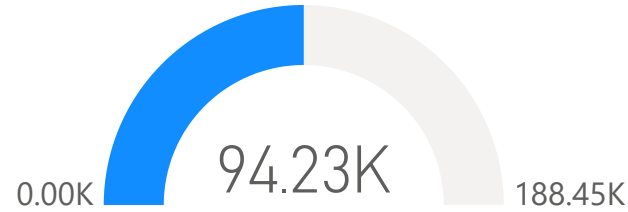


Cancellati
on



Ratings

Date of booking



Total Booking

94227

success Booking

31055

Canceled Booking

18.94K

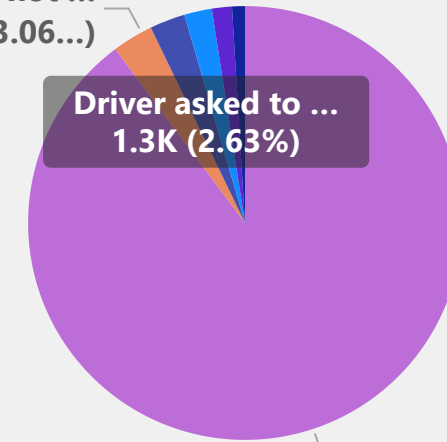
Cancelled Rate

124,056.00

Canceled Rides by the customer

Driver is not ...
1.51K (3.06...)

Driver asked to ...
1.3K (2.63%)



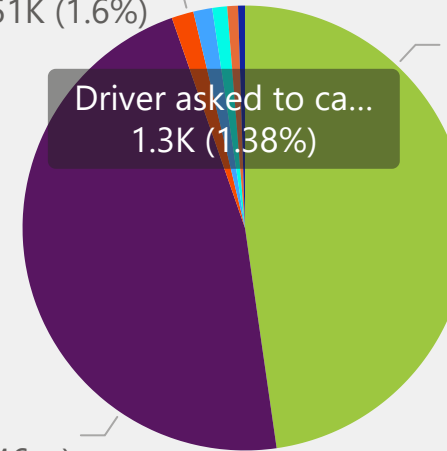
Canceled_Rides_by_Cust...

- Driver is not moving t...
- Driver asked to cancel
- Change of plans
- AC is Not working
- Wrong Address

Canaceled Rides by the Drivers

Driver is not mo...
1.51K (1.6%)

Driver asked to ca...
1.3K (1.38%)



null
44.... (4...)

Canceled_Rides_by_Cust...

- null
- Driver is not moving t...
- Driver asked to cancel
- Change of plans
- AC is Not working
- Wrong Address

Uber AnyTime

 Overall








 Vehicle Type

 Revenue








 Cancellation

 Ratings

Driver Ratings

 Prime Sedan	 Prime SUV	 Prime Plus	 Mini	 Auto	 Bike	 E-Bike
4	4	4	5	3	4	5

Customer Ratings

 Prime Sedan	 Prime SUV	 Prime Plus	 Mini	 Auto	 Bike	 E-Bike
4	4	5	4	4	4	4