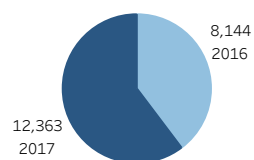




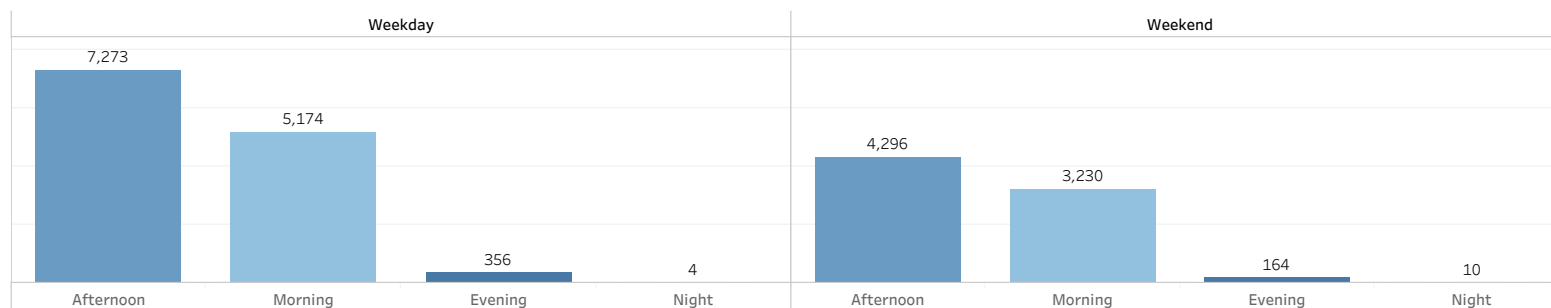
Online Bakery Orders

Items

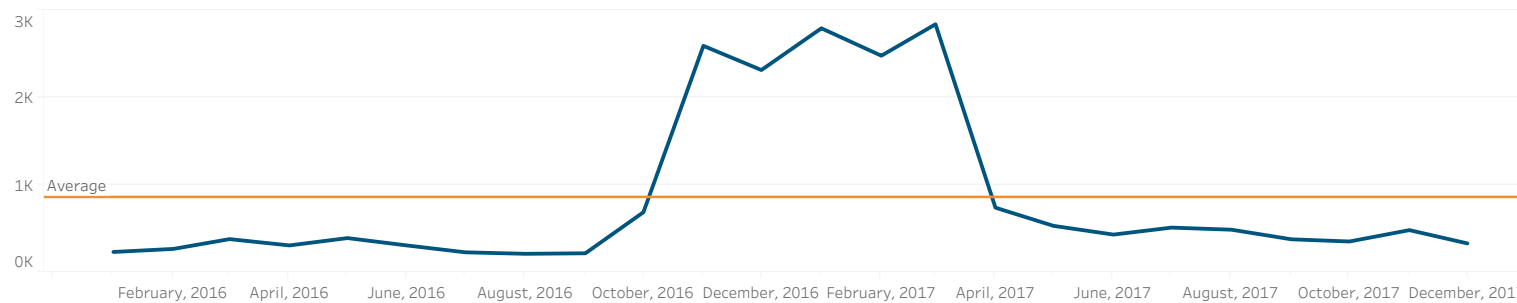
count of transaction



count of transaction depending on DayType & DayPart



count of Transaction over two years





Online Bakery Orders

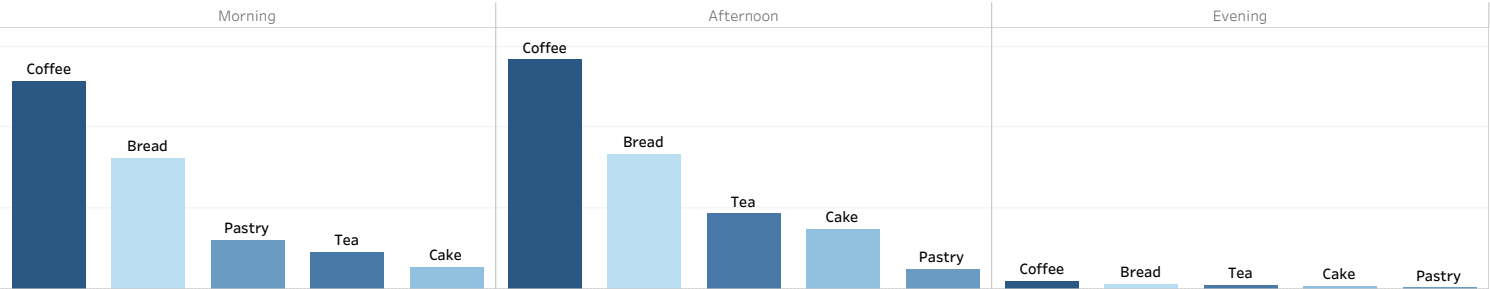
Transaction										
-------------	--	--	--	--	--	--	--	--	--	--

Top 10 Items

Items	2016				2017				Grand Total
	Q1	Q2	Q3	Q4	Q1	Q2	Q3	Q4	
Coffee	217	279	188	1,530	2,138	462	356	301	5,471
Bread	137	152	103	998	1,268	244	225	198	3,325
Tea	64	67	49	397	572	110	94	82	1,435
Cake	32	28	16	187	504	99	73	86	1,025
Pastry	70	41	27	228	311	74	58	47	856
Sandwich	33	18	19	165	355	79	63	39	771

Year
All

top 5 items depending on DayPart



top 5 items depending on DayType

