

Credit Card Transaction Report

110.63M

15.69M

1M

89M

card_category	Sum of Revenue	Sum of total_trans_amt	Sum of interest_earned
Blue	9,22,78,795.48	73915750	1,29,91,775.48
Gold	49,08,144.32	4048156	7,47,568.32
Platinum	22,71,216.10	1906628	3,23,258.10
Silver	1,11,72,664.56	9173492	16,24,162.56
Total	11,06,30,820.46	89044026	1,56,86,764.46

Q4

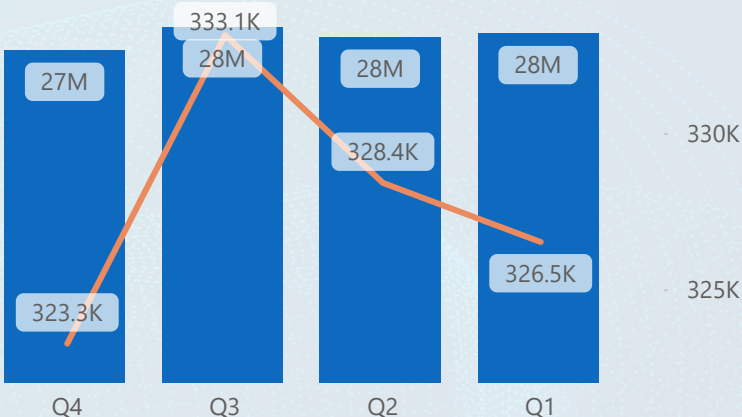
Q3

Q2

Q1

QTR Revenue and total trans count

Sum of Revenue Sum of total_trans_ct



week_start_date

All

Average of client_num by card_category



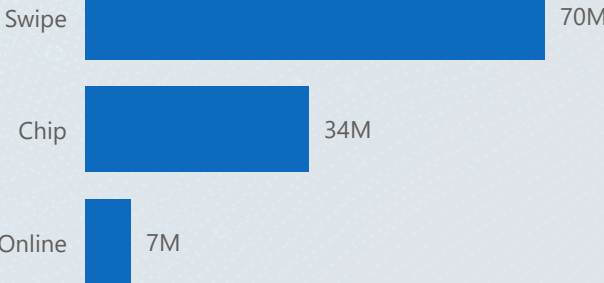
Average of client_num by IncomeGroup



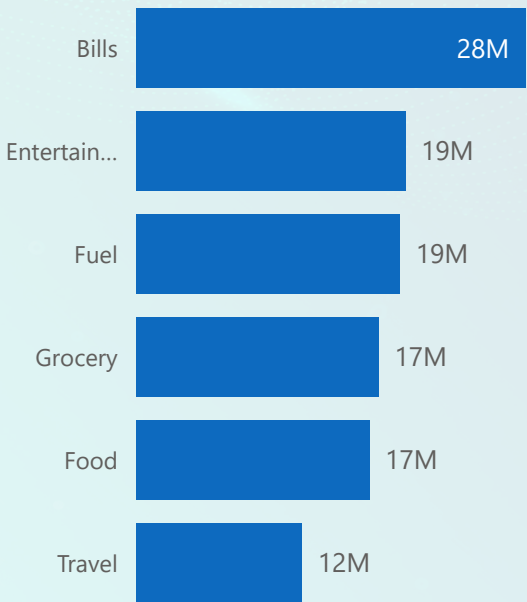
Average of client_num by gender



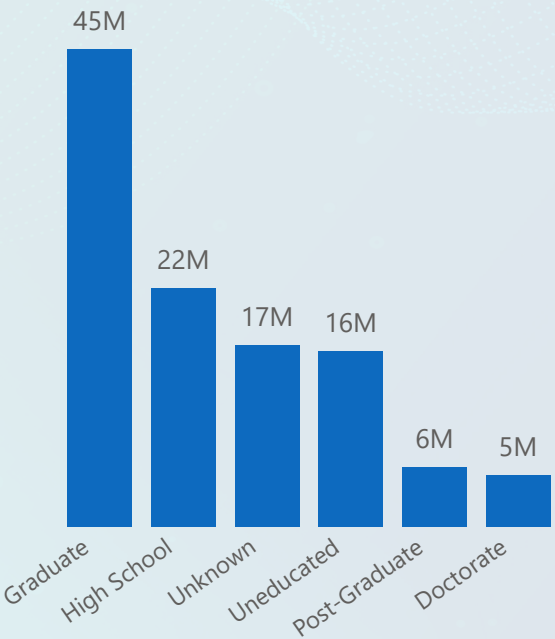
Revenue by Use Chip



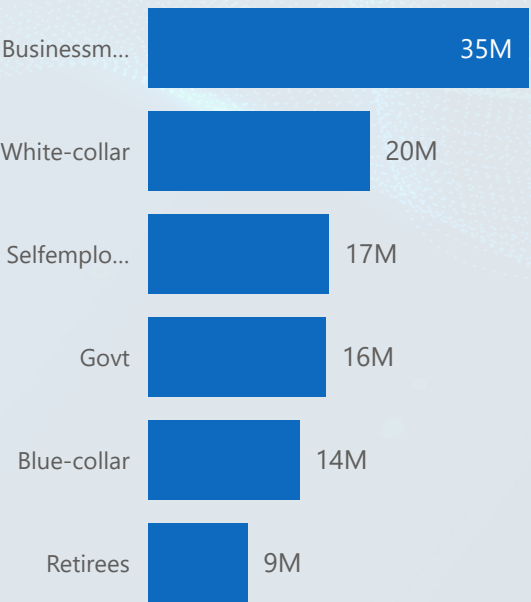
Revenue by Expenditure type



Revenue by Education



Revenue by Customer Job



Customer Acq Cost

