




Sine1_W_50 vs. NB + RDDM




Sine1_W_50 vs. NB + CDDM




Sine1_W_50 vs. NB + HDDM.A.test




Sine1_W_50 vs. PR + CDDM



Sine1_W_50 vs. PR + RDDM



Sine1_W_50 vs. PR + HDDM.A.test



0%

20%

40%

60%

80%

100%