

MySQL Workbench

Local instance MySQL80

FileEditViewQueryDatabaseServerToolsScriptingHelp

SQL

SQL

File

Database

Server

Tools

Scripting

Help

Limit to 1000 rows

Jump to

Navigator

SCHEMAS

Filter objects

employee3

user_engagement_data-1

Columns

Total Session Duration

Number of Sessions

Total Download Bytes

Total Upload Bytes

Average Session Duration

Average Data Usage Bytes

Cluster

Social Media

Google Ads

Administration

Schemas

Information

Table: user_engagement_data-1

Columns:

Total Session Duration

int

Duration ms

Number of Sessions

int

Total Download Bytes

int

Total Upload Bytes

int

Object Info

Session

revision work sql

SQL File 6*

SQL File 4*

SQL File 5*

Administration - Data Import/Res...

user_engagement_data-1_1

1 • SELECT * FROM employee_data.`user_engagement_data-1`;

Result Grid

Filter Rows:

Export:

Wrap Cell Content:

Fetch rows:

	Total Session Duration ms	Number of Sessions	Total Download Bytes	Total Upload Bytes	Average Session Duration	Total Data Usage Bytes	Average Bytes
▶	116720	1	842637466	36053108	116720	878690574	87869057
	181230	1	120755184	36104459	181230	156859643	15685964
	134969	1	556659663	39306820	134969	595966483	59596648
	49878	1	401993172	20327526	49878	422320698	42232069
	37104	2	1363130417	94280527	18552	1457410944	72870547
	253983	2	555207972	60009249	126992	615217221	30760861
	128360	2	553041208	101681858	64180	654723066	32736153
	86399	1	294085078	38575279	86399	332660357	33266035
	495702	2	896560173	93572016	247851	990132189	49506609
	124854	1	685372753	47091008	124854	732463761	73246376
	248424	1	79473365	35502671	248424	114976036	11497603
	38416	1	581209615	48882819	38416	630092434	63009243
	97363	1	426768017	55651065	97363	482419082	48241908
	242317	1	308268784	50643116	242317	358911900	35891190
	169979	1	185343847	44980549	169979	230324396	23032439
	34544	1	517606208	24173758	34544	541779966	54177996
	91753	1	661970164	35589503	91753	697559667	69755966
	55730	1	596129923	40923152	55730	637053075	63705307

ent_data-1_1

Output

SQLAdditions

Automatic context help is disabled. Use the toolbar to manually get help for the current caret position or to toggle automatic help.

Result Grid

Form Editor

Field Types

Query Stats

Execution Plan

Activate Windows

Read Only

Context Help

Snippets

Go to Settings to activate Windows.

Type here to search

21°C Clear

2:44 AM

11/11/2024

MySQL Workbench

Local instance MySQL80

FileEditViewQueryDatabaseServerToolsScriptingHelp

SQL File 6*

SQL File 4*

SQL File 5*

Administration - Data Import/Res...

user_engagement_data-_1_

Limit to 1000 rows

SCHEMAS

Filter objects

employee3

user_engagement_d

Columns

Total Session

Number of Se

Total Downlo

Total Upload

Average Sess

Total Data U

Average Data

Total Data U

Cluster

Social Media

Google Usar...

Administration

Schemas

Information

Table:

user_engagement_data-_1_

Columns:

Total

Session

Duration ms

Number of

Sessions

Total

Download

Bytes

Total Upload

Bytes

Object Info

Session

1 • SELECT * FROM employee_data.`user_engagement_data-_1_`;

Result Grid

Filter Rows:

Export:

Wrap Cell Content:

Fetch rows:

	Total Data Usage Bytes_[0]	Cluster	Social Media Usage Ratio	Google Usage Ratio	YouTube Usage Ratio	Netflix Usage Ratio	Gaming Usage Ratio	Ot Ra
	680465109	1	0		0	0	0	
	244515262	0	0		0	0	0	
	487817858	0	0		0	0	0	
	363426291	0	0		0	0	0	
	93126515	0	0		0	0	0	
	877939510	1	0		0	0	0	
	832513137	1	0		0	0	0	
	865482964	1	0		0	0	0	
	1523764879	2	0		0	0	0	
	413858392	0	0		0	0	0	
	379137921	0	0		0	0	0	
	546265833	0	0		0	0	0	
	110823269	0	0		0	0	0	
	1476088179	2	0		0	0	0	
	850022647	1	0		0	0	0	
	632744673	1	0		0	0	0	
	785531969	1	0		0	0	0	
	782198975	1	0		0	0	0	

ent_data-_1_1

Output

SQLAdditions

Automatic context help is disabled. Use the toolbar to manually get help for the current caret position or to toggle automatic help.

Result Grid

Form Editor

Field Types

Query Stats

Execution Plan

Activate Windows

Go to Settings to activate Windows.

Type here to search

21°C Clear

2:44 AM

11/11/2024

Filter objects

The screenshot shows the Tableau interface with the 'Columns' shelf populated with the following metrics:

- Total Session
- Number of Sessions
- Total Downloads
- Total Uploads
- Average Session Length
- Total Data Uploaded
- Average Data Uploaded
- Total Data Uploaded per User
- Cluster
- Social Media
- Google User

Administration Schemas

Information ::::::::::::::::::::::::::::::

Table:
user_engagement_data-
1

```
Columns:
  Total
Session      int
Duration ms
Number of
Sessions      int
Total
Download      int
Bytes
Total Upload  int
Bytes
```

Object Info

```
1 • SELECT * FROM employee_data.`user_engagement_data-1`;
```

Result Grid
Filter Rows:
Export:
Wrap Cell Content:
Fetch rows:


	Total Session Duration ms_[0]	Total Session Duration per Session	Session Duration x Sessions	Data Usage per Session	Data Consumer Segment	Data Encod
	16778	16778	16778	680465109	Medium	1
	58646	58646	58646	244515262	Low	0
	31416	31416	31416	487817858	Medium	1
	158946	158946	158946	363426291	Medium	1
	17281	17281	17281	93126515	Low	0
	28885	14443	28885	438969755	High	2
	105309	105309	105309	832513137	Medium	1
	86399	86399	86399	865482964	High	2
	179066	59689	179066	507921626	High	2
	64197	32099	64197	206929196	Medium	1
	168200	168200	168200	379137921	Medium	1
	85670	85670	85670	546265833	Medium	1
	129298	129298	129298	110823269	Low	0
	532948	177649	532948	492029393	High	2
	30651	30651	30651	850022647	Medium	1
	83965	41983	83965	316372337	Medium	1
	260803	260803	260803	785531969	Medium	1
	363613	181807	363613	391099488	Medium	1

ent data- 1 1 x

[illegible]


◀ ▶ | | Jump to

Automatic context help is disabled. Use the toolbar to manually get help for the current caret position or to toggle automatic help.






Form Editor



Field Types



Query Stats

Execution Plan

Activate Windows
Read Only Context Help Snippets
Go to Settings to activate Windows.

MySQL Workbench

Local instance MySQL80

FileEditViewQueryDatabaseServerToolsScriptingHelp

SQL File 6*

SQL File 4*

SQL File 5*

Administration - Data Import/Res...

user_engagement_data-_1_

Limit to 1000 rows

SCHEMAS

Filter objects

employee3

user_engagement_d

Columns

Total Session

Number of Se

Total Downlo

Total Upload

Average Sess

Total Data U

Average Data

Total Data U

Cluster

Social Media

Google Usar...

Administration

Schemas

Information

Table: user_engagement_data-_1_

Columns:

Total Session int

Duration ms

Number of Sessions int

Total Download int

Bytes

Total Upload int

Bytes

Object InfoSession

1 • SELECT * FROM employee_data.`user_engagement_data-_1_`;

Result Grid

Filter Rows:

Export:

Wrap Cell Content:

Fetch rows:

	Data Usage per Session	Data Consumer Segment	Data Consumer Segment Encoded	Satisfaction Level	Engagement Score	Experience Score
	680465109	Medium	1	Low	647216100.1	9636
	244515262	Low	0	Low	211266259.3	51504
	487817858	Medium	1	Low	454568849.6	24274
	363426291	Medium	1	Medium	330177316.9	151804
	93126515	Low	0	Low	59877506.86	10139
	438969755	High	2	Medium	844690501	7301
	832513137	Medium	1	Medium	799264134	98167
	865482964	High	2	Medium	832233958.8	79257
	507921626	High	2	High	1490515871	52547
	206929196	Medium	1	Medium	380609383.8	24957
	379137921	Medium	1	Medium	345888949.5	161058
	546265833	Medium	1	Medium	513016830	78528
	110823269	Low	0	Medium	77574356.18	122156
	492029393	High	2	High	1442839180	170507
	850022647	Medium	1	Low	816773638.3	23509
	316372337	Medium	1	Medium	599495665	34841
	785531969	Medium	1	High	752283002.8	253661
	391099488	Medium	1	High	748949986.4	174665

Output

SQLAdditions

Automatic context help is disabled. Use the toolbar to manually get help for the current caret position or to toggle automatic help.

Result Grid

Form Editor

Field Types

Query Stats

Execution Plan

Activate Windows

Read Only

Context Help

Snippets

Go to Settings to activate Windows.

Type here to search

21°C Clear

2:45 AM

11/11/2024

MySQL Workbench

Local instance MySQL80

FileEditViewQueryDatabaseServerToolsScriptingHelp

SQL File 6*

SQL File 4*

SQL File 5*

Administration - Data Import/Res...

user_engagement_data-_1_

Limit to 1000 rows

SCHEMAS

Filter objects

employee3

user_engagement_d

Columns

Total Session

Number of Se

Total Downlo

Total Upload

Average Sess

Total Data U

Average Data

Total Data U

Cluster

Social Media

Google IIsar

Administration

Schemas

Information

Table:

user_engagement_data-_1_

Columns:

Total

Session

Duration ms

Number of

Sessions

Total

Download

Bytes

Total Upload

Bytes

Object Info

Session

1 • SELECT * FROM employee_data.`user_engagement_data-_1_`;

Result Grid

Filter Rows:

Export:

Wrap Cell Content:

Fetch rows:

Page per	Data Consumer Segment	Data Consumer Segment Encoded	Satisfaction Level	Engagement Score	Experience Score	Satisfaction Score
109	Medium	1	Low	647216100.1	9636	0.01875782
262	Low	0	Low	211266259.3	51504	0.018934071
358	Medium	1	Low	454568849.6	24274	0.018210804
291	Medium	1	Medium	330177316.9	151804	0.036955848
15	Low	0	Low	59877506.86	10139	0.009953211
755	High	2	Medium	844690501	7301	0.028775109
137	Medium	1	Medium	799264134	98167	0.035377389
264	High	2	Medium	832233958.8	79257	0.03281765
226	High	2	High	1490515871	52547	0.053271557
196	Medium	1	Medium	380609383.8	24957	0.024609652
221	Medium	1	Medium	345888949.5	161058	0.038690315
333	Medium	1	Medium	513016830	78528	0.027870239
269	Low	0	Medium	77574356.18	122156	0.028338831
393	High	2	High	1442839180	170507	0.071629471
247	Medium	1	Low	816773638.3	23509	0.023566941
337	Medium	1	Medium	599495665	34841	0.029519888
269	Medium	1	High	752283002.8	253661	0.059816551
288	Medium	1	High	748949986.4	174665	0.054396461

Output

SQLAdditions

Automatic context help is disabled. Use the toolbar to manually get help for the current caret position or to toggle automatic help.

Result Grid

Form Editor

Field Types

Query Stats

Execution Plan

Activate Windows

Read Only

Context Help

Snippets

Go to Settings to activate Windows.

Type here to search

21°C Clear

2:45 AM

11/11/2024

MySQL Workbench

Local instance MySQL80

FileEditViewQueryDatabaseServerToolsScriptingHelp

SQL File 6*

SQL File 4*

SQL File 5*

Administration - Data Import/Res...

user_engagement_data-_1_

revision work sql

Limit to 1000 rows

1 • SELECT * FROM employee_data.`user_engagement_data-_1_`;

Result Grid

Filter Rows:

Export:

Wrap Cell Content:

Fetch rows:

	Total Session Duration ms	Number of Sessions	Total Download Bytes	Total Upload Bytes	Average Session Duration ms	Total Data Usage Bytes	Average Bytes
25343	1	609049922	42772637	25343	651822559	65182255	
182431	1	864527744	53068647	182431	917596391	91759639	
62653	2	714341899	68370869	31327	782712768	39135638	
120075	1	405057764	33952081	120075	439009845	43900984	
17476	1	309760775	49875972	17476	359636747	35963674	
408039	4	1472057852	163976491	102010	1636034343	40900858	
30418	1	289684737	61678901	30418	351363638	35136363	
86397	1	662374286	51605207	86397	713979493	71397949	
148805	1	388478713	28067729	148805	416546442	41654644	
137977	1	674065165	54482524	137977	728547689	72854768	
174869	2	654846708	106191997	87435	761038705	38051935	
101325	1	605172220	40288716	101325	645460936	64546093	
73050	1	340712822	56023559	73050	396736381	39673638	
86399	1	865103430	57510682	86399	922614112	92261411	
159668	1	283095828	14094658	159668	297190486	29719048	
48356	2	1173079556	82254246	24178	1255333802	62766690	
92406	1	454003754	39095401	92406	493099155	49309915	
86407	1	151527573	42197863	86407	193725436	19372543	

Table:
user_engagement_data-_1_

Columns:
Total Session Duration ms int
Number of Sessions int
Total Download Bytes int
Total Upload Bytes int

Object Info

Session

Automatic context help is disabled. Use the toolbar to manually get help for the current caret position or to toggle automatic help.

Result Grid

Form Editor

Field Types

Query Stats

Execution Plan

Activate Windows
Go to Settings to activate Windows.

Type here to search

21°C Clear

2:45 AM
11/11/2024