

Total Ambulances



35

Total Emergencies



7589

Total Users



2568

Total Crews



40

Total Stations



15

Total Dispatchers



45

Total Drivers



40


Total Medics



90

## Users Pie Chart


- Platform**
- Mobile Application
  - Traditional Way



## Emergencies Pie Chart

- Incident Types**
- Bombing
  - Heart Attack
  - Fire Breaks
  - Breaks

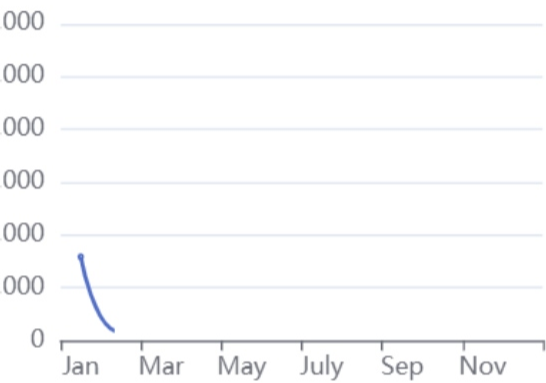
Fire





## Emergencies-Time Line Chart

Emergencies  Emergencies

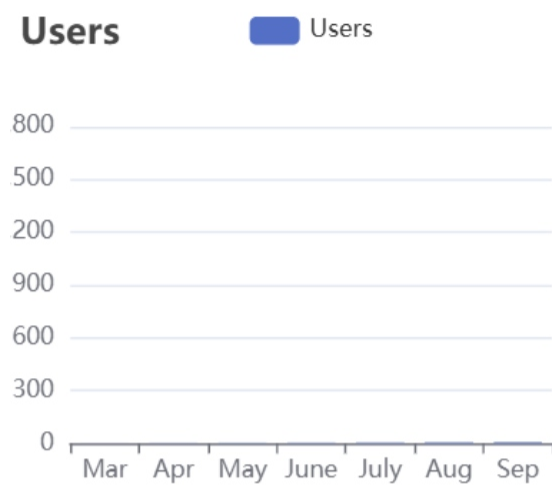


## Response Time-Time Line Chart

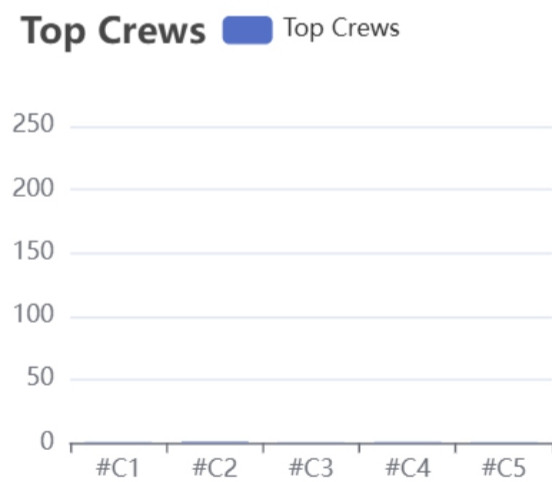
Response Times  Response Times



## Users\_Time Bar Chart



## Top Crews Bar Chart



## Platform Pie Chart





Dispatcher-Emergencies Bar Chart

Requests per Day

