



SALES PERFORMANCE DASHBOARD



TOTAL PROFIT
10,0 B

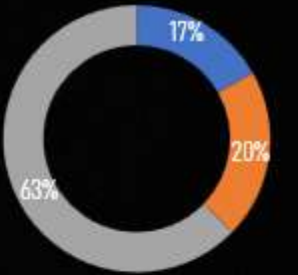


TOTAL QUANTITY
177,8 K



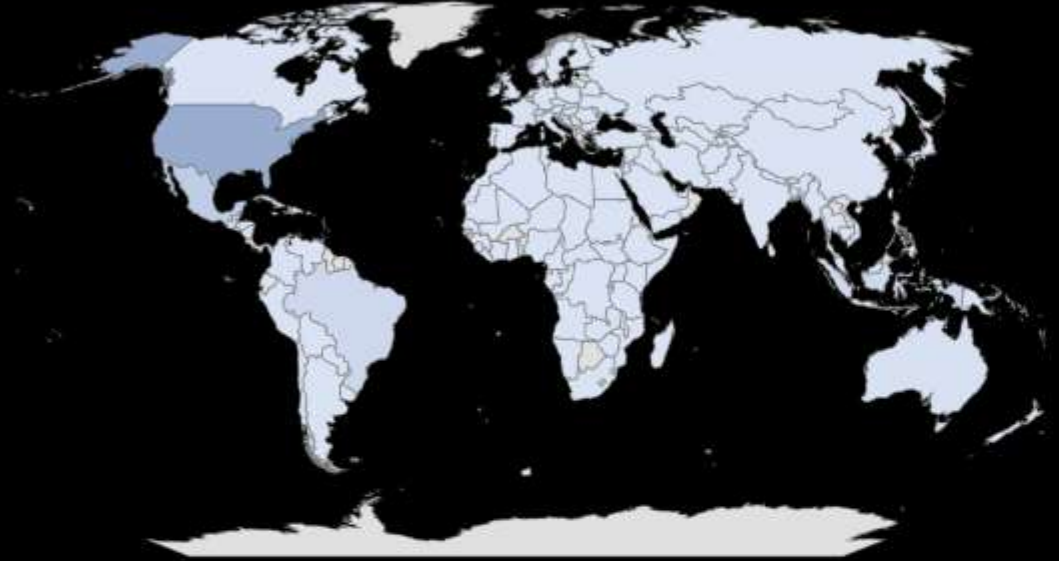
TOTAL SHIPPING COST
122,8 M

Profits By Category



Furniture
Office Supplies
Technology

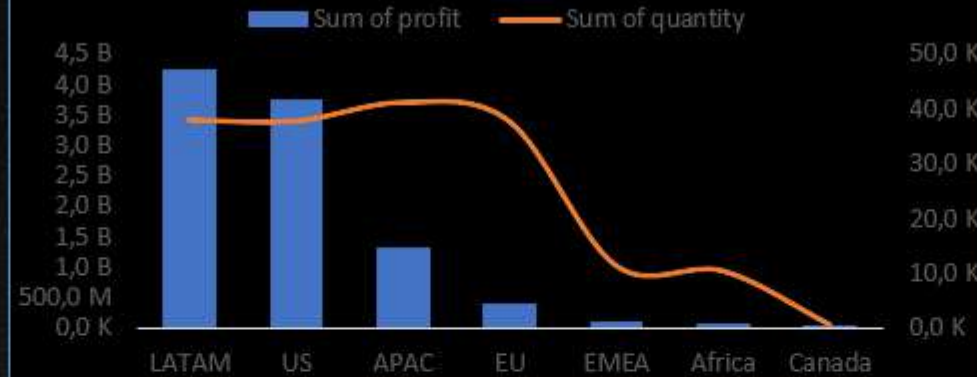
PROFITS DISTRIBUTION ON A GLOBAL SCALE



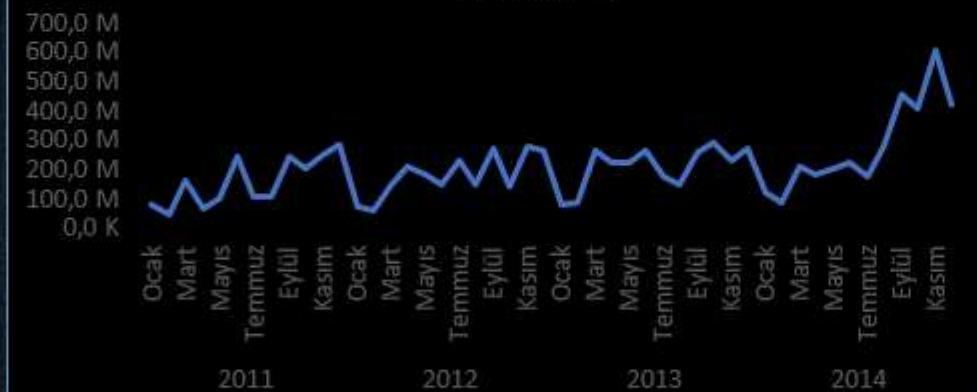
Powered by Bing
© Australian Bureau of Statistics, GeoNames, Microsoft, NavInfo, OpenStreetMap, TomTom, Zenrin

Series1
0,09 K 9,97 B


Markets Profit-Sales Quantity



Profit Trend



Top 5 Profit Product



Top 5 Profit Country



Customer Segment Profit-Sales Quantity



Average Shipping Cost



Segment	Category	Order Month	Order Year
Consumer	Furniture	Ocak	2011
Consumer	Furniture	Şubat	2011
Consumer	Furniture	Mart	2011
Consumer	Furniture	Nisan	2011
Consumer	Office Supplies	Mayıs	2012
Consumer	Office Supplies	Haziran	2012
Consumer	Office Supplies	Temmuz	2012
Consumer	Office Supplies	Ağustos	2012
Consumer	Technology	Eylül	2013
Consumer	Technology	Ekim	2013
Consumer	Technology	Kasım	2013
Consumer	Technology	Aralık	2013
Consumer	Technology	Ocak	2014
Consumer	Technology	Şubat	2014
Consumer	Technology	Mart	2014
Consumer	Technology	Nisan	2014
Consumer	Technology	Mayıs	2014
Consumer	Technology	Haziran	2014
Consumer	Technology	Temmuz	2014
Consumer	Technology	Ağustos	2014
Consumer	Technology	Eylül	2014
Consumer	Technology	Ekim	2014
Consumer	Technology	Kasım	2014
Consumer	Technology	Aralık	2014

Avreage Shipping Time

Same Day : 0
First Class : 2
Second Class : 3
Standart Class : 5