

My Wallet Application

This is a mobile finance management. It allow to control personal budget and increase your saving efficiency.

Require techniques:

- Activity
- Fragment
- Nine patch image
- Layout
- Sqlite
- Shared preference.
- Interface
- 3rd library.

Your assignment is build a application following this design.

Below is app description:

This app used sqlite to store data including 2 table: Items and Categories.

+ **Properties of an item:**

ID : *Item ID*

Type: *Item type - including 2 type: **INCOME** and **EXPENSE***

Name: *Item name (note) - description about this item.*

Date: *the date that user selected to add item.*

Value: *value of money that you got/spent (currency is VND)*

CategoryID: *the category id.*

+ **Properties of a category:**

ID: Category ID.

Name: Category name.

IconName: Category icon name.

I used a 3rd library in this project. You can find the guideline here

<https://github.com/BlackBoxVision/material-calendar-view>

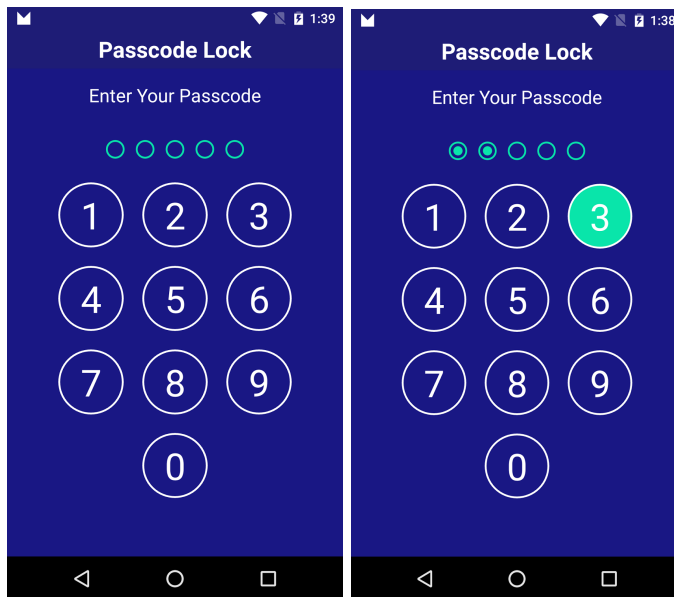
I recommend you should follow this guideline:

https://github.com/ribot/android-guidelines/blob/master/project_and_code_guidelines.md

<https://github.com/futurice/android-best-practices#activities-and-fragments>

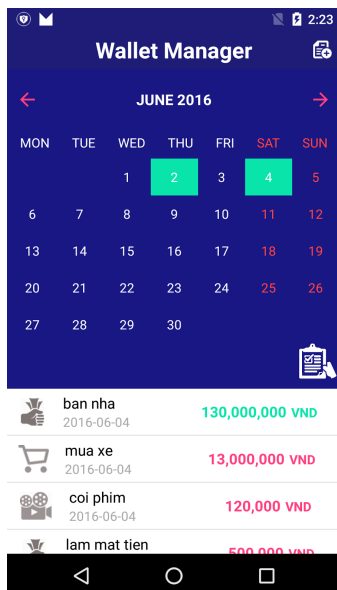
There are 5 screens:

1. Passcode Lock screen: let user set his passcode in first time and use this passcode for the next access time. Below is the design for this screen.



2. Main Screen: this screen shows daily finance log data.


- All current date logged data in a list.

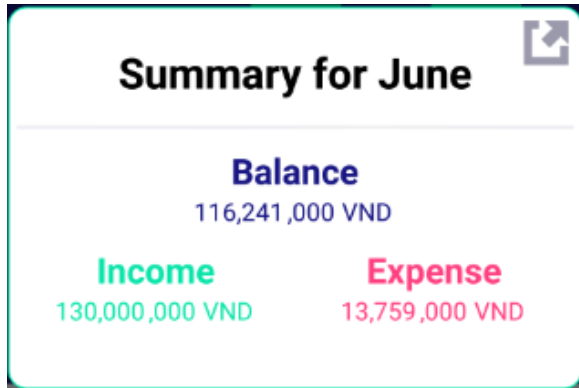


- You can pick another date to see logged data in that date.
- You also switch to view other month.
- Show **Add New** screen when user clicks on add button (the top right button)

- Show **Edit** screen when user long clicks on a item of the list ==> select edit and delete this item when select delete button.

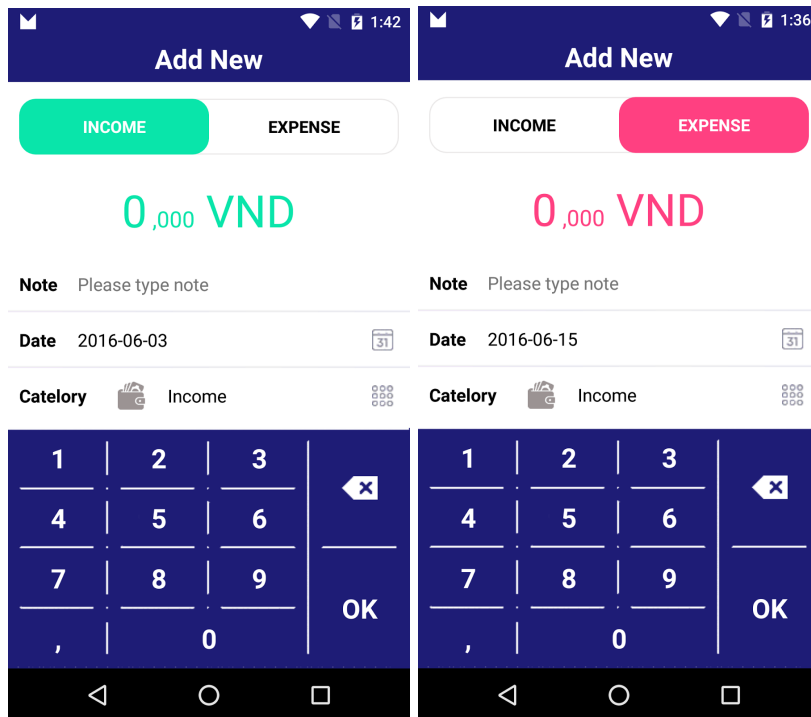


- Show **Summary Dialog** when user selects report icon  ==> show **Detail Report** screen when selects expand button (the top right button) on below dialog.



3. Add New Screen: add new item into selected date

There are 2 type of item: **INCOME** and **EXPENSE**



4. Edit Screen: edit information in selected date.

Edit

INCOME EXPENSE

139,000 VND

Note bx di sieu thi

Date 2016-06-03

Category Market

1 2 3 4 5 6 7 8 9 , 0 OK

5. Detail Report Screen: Detail for finance monthly report.

Detail for June		
	Cinema	120,000 VND
	coi phim 2016-06-04	120,000 VND
	Market	13,139,000 VND
	bx di sieu thi 2016-06-03	139,000 VND
	mua xe 2016-06-04	13,000,000 VND
	Others	129,500,000 VND
	ban nha 2016-06-04	130,000,000 VND
	lam mat tien 2016-06-04	500,000 VND

