

SUMMARY

Average

Median

Specialty_Name

All

Archive_Date

1/31/2018

3/31/2021

709K

Latest Month Wait List

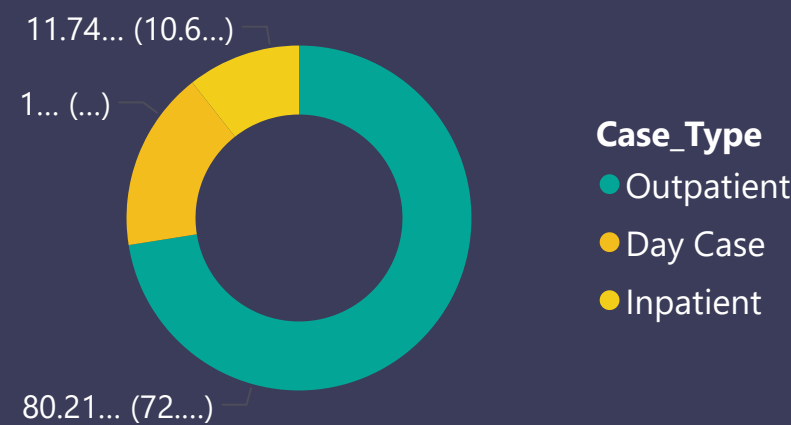
640K

PY Latest Month Wait List

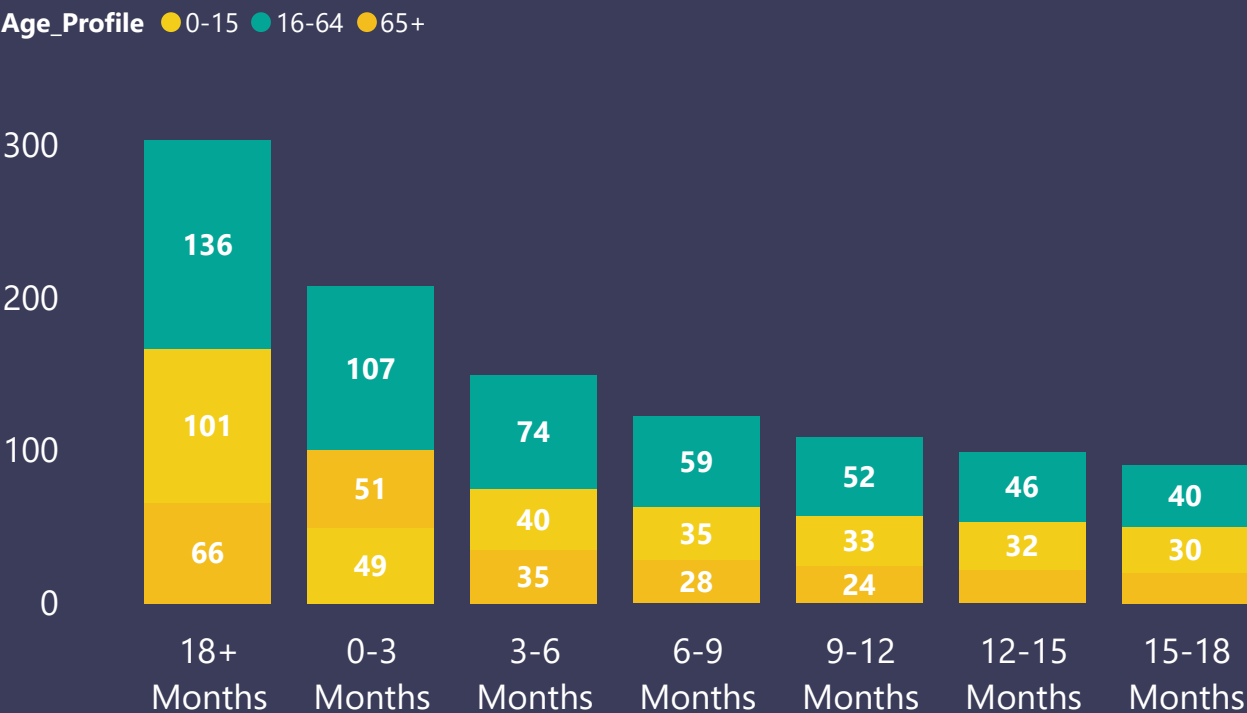
Case_Type

All

Avg/med by Case_Type



Average Wait List by Time_Bands and Age_Profile



Accident & Emergency

111.19

Avg/med

Paed Cardiology

101.77

Avg/med

Paed Orthopaedic

114.50

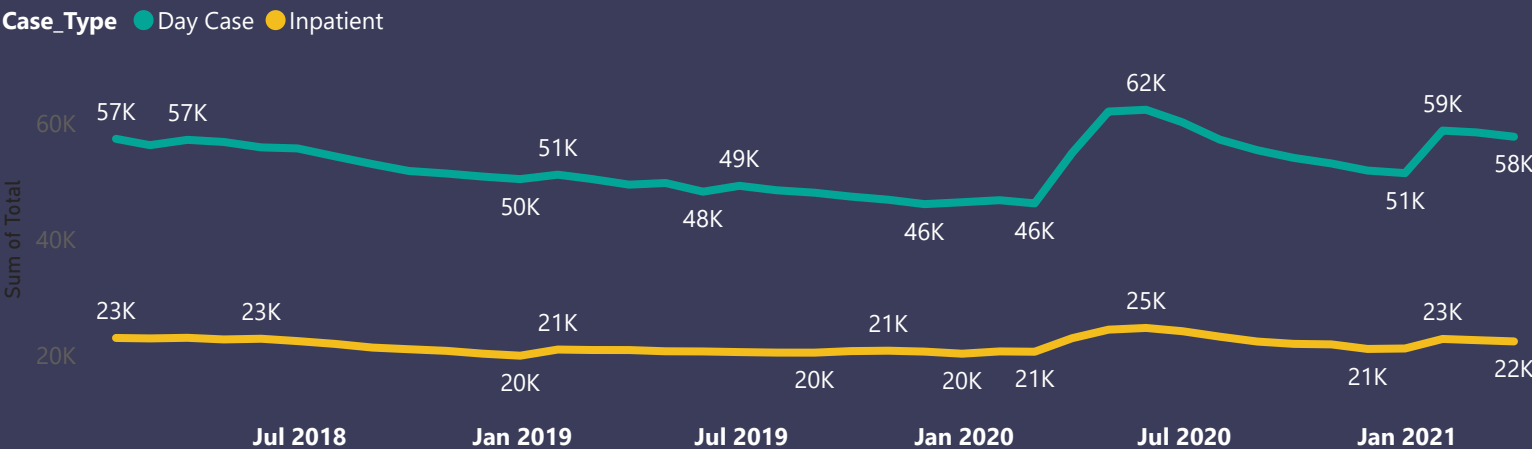
Avg/med

Paediatric Dermatology

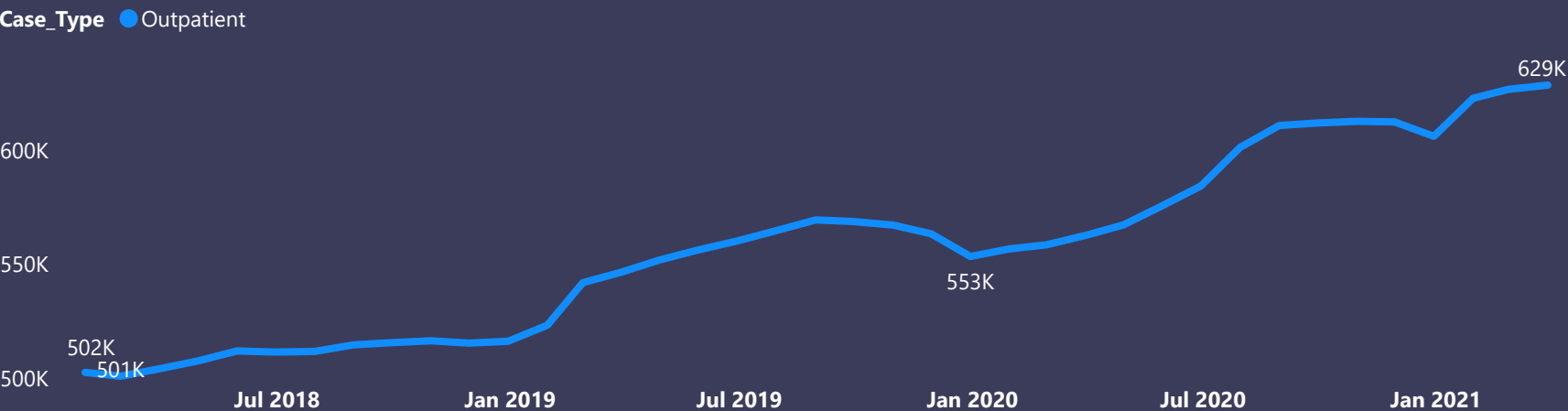
167.89

Avg/med

Sum of Total by Archive_Date and Case_Type



Sum of Total by Archive_Date and Case_Type



DETAILED VIEW

Archive_Date

1/31/2018

3/31/2021

Specialty_Name

All

Case_Type

All

Age_Profile

0-15

Time_Bands

All

Specialty_Name	Day Case	Inpatient	Outpatient	Total
+ Accident & Emergency			256	256
+ Anaesthetics			287	287
+ Breast Surgery			589	589
+ Cardiology	52	61	19892	20005
+ Cardio-Thoracic Surgery	102	2906	2254	5262
+ Chemical Pathology			347	347
+ Child/Adolescent Psychiatry			2141	2141
+ Clinical (Medical) Genetics			56502	56502
+ Clinical Immunology	9308	171	47918	57397
+ Clinical Neurophysiology			1003	1003
+ Clinical Pharmacology			1	1
+ Dental Surgery	9310	671	14105	24086
+ Dermatology	461	36	167279	167776
+ Developmental Paediatrics	11	15	30077	30103
+ Diabetes Mellitus		16	326	342
+ Endocrinology	81	13	2449	2543
+ Gastro-Enterology	4		925	929
+ Gastro-Intestinal Surgery	9		57	66
+ General Medicine	38	24	6093	6155
+ General Surgery	11939	2203	77993	92135
+ Geriatric Medicine	3		26	29
+ Gynaecology	123	60	14098	14281
+ Haematology	88		3697	3785
+ Hepato-Biliary Surgery	1		13	14
+ Immunology	6128	5	18992	25125
+ Infectious Diseases	8		1833	1841
+ Maxillo-Facial	3025	448	17972	21445
+ Metabolic Medicine	4	69	975	1048
+ Neonatology	51	75	730	856
Total	158604	109017	3234877	3502498