

Medical Insurance

Current Year Consumption

773.9K

Vs2023: 735.8K (+5.18%)

Current Month Consumption

119.99K

Vs2023: 82.06K (+46.21%)

Current Year Medician Consumption

17.76K

Vs2023: 17.58K (+1.02%)

# Of Users

132

Claim Type

Dental

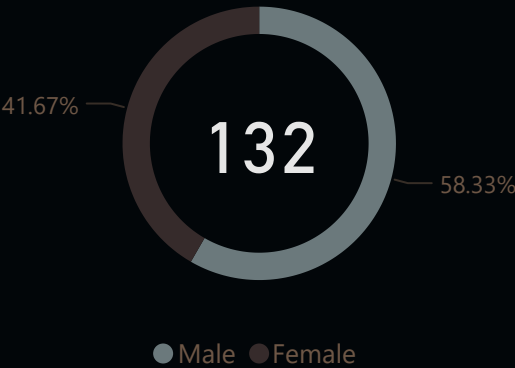
Emergency

Inpatient


Optical

Outpatient

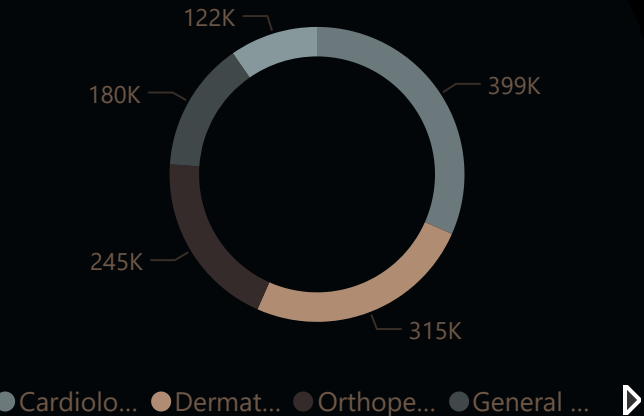
Gender



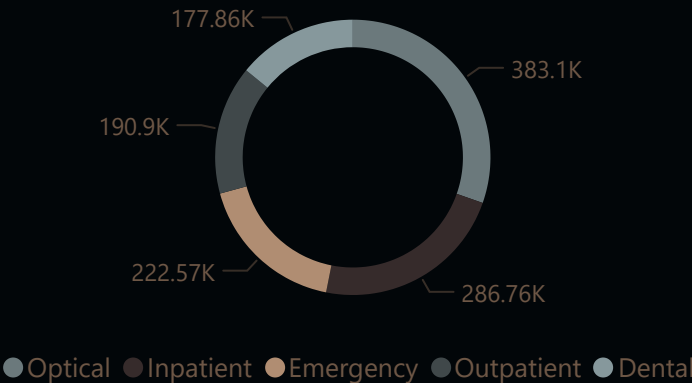
Consumption Per Hospetal



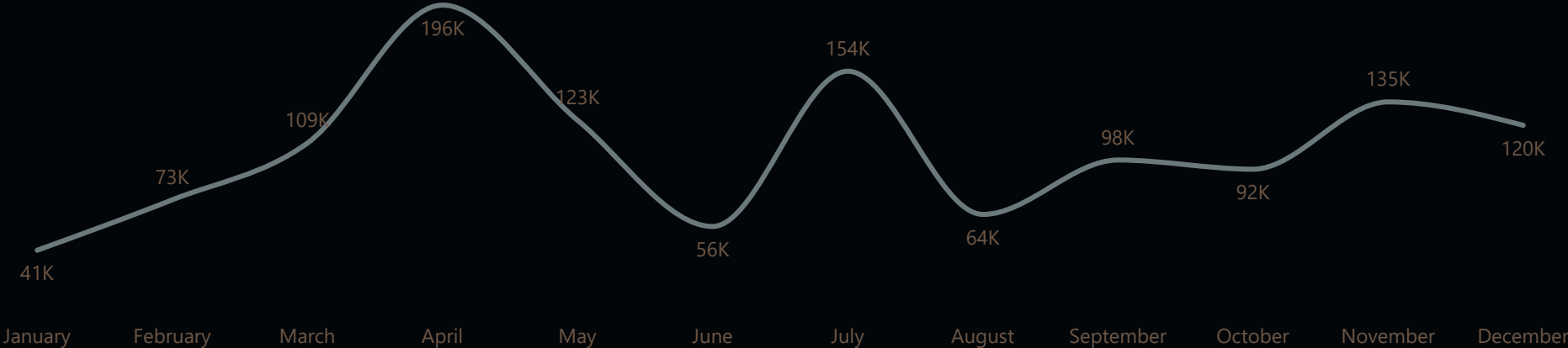
Doctor Specialty Consumption



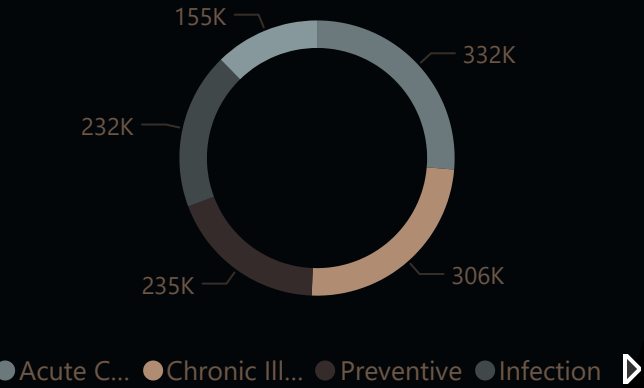
Clam Type Consumption



Treatment Cost



DiagnosisType Consumption



Medical Insurance

Current Year Consumption

773.9K

Vs2023: 735.8K (+5.18%)

Current Month Consumption

119.99K

Vs2023: 82.06K (+46.21%)

Current Year Medician Consumption

17.76K

Vs2023: 17.58K (+1.02%)

# Of Users

132

Claim Type

Dental

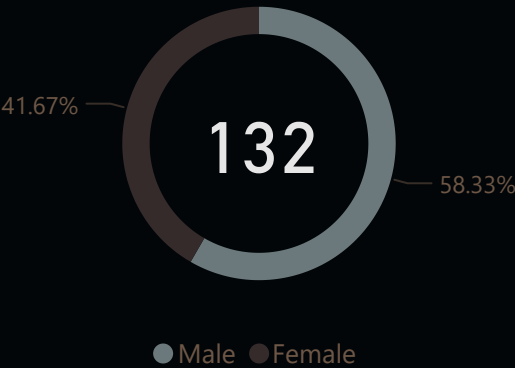
Emergency

Inpatient

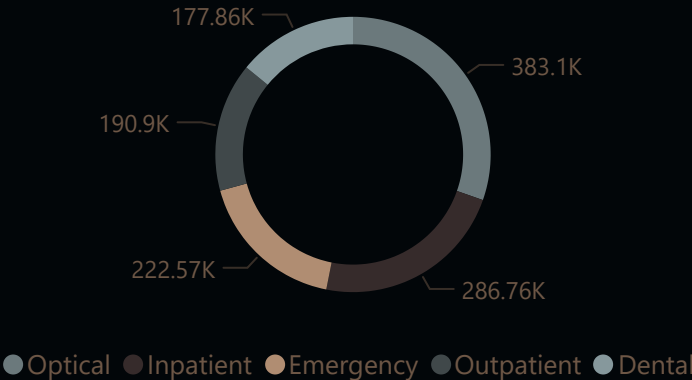
Optical

Outpatient

Gender




Clam Type Consumption



Doctor Performance

1 2 3 4 5



Top 10 Users Consumption

