

Credit Card Transaction Report

Revenue

55M

Total Interest


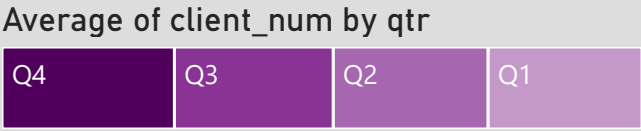
\$8M

T-Amount

45M

Count

656K



Week

All

Gender

F

M

Income

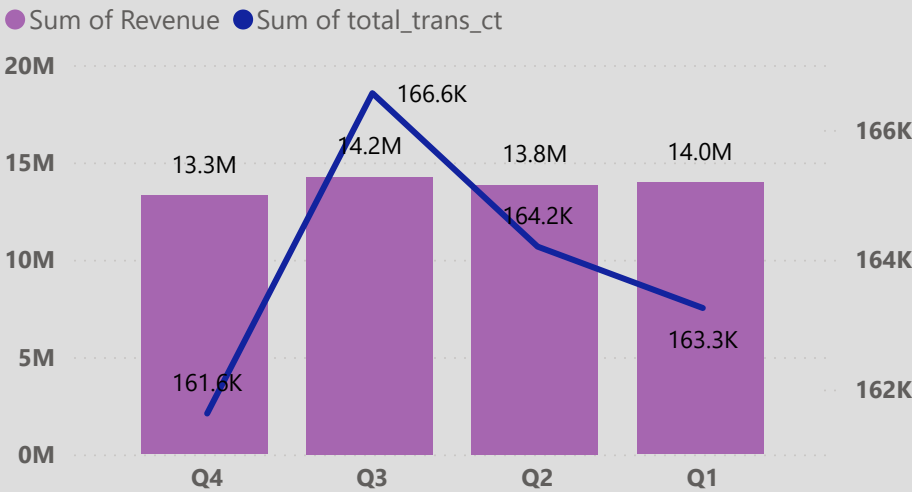
Low

Medium

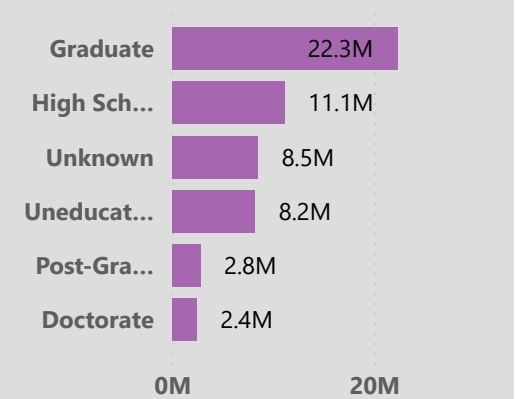
High

card_category	Sum of Revenue	Sum of total_trans_amt	Sum of interest_earned
Blue	46139398	36957875	\$6,495,888
Gold	2454072	2024078	\$373,784
Platinum	1135608	953314	\$161,629
Silver	5586332	4586746	\$812,081
Total	55315410	44522013	\$7,843,382

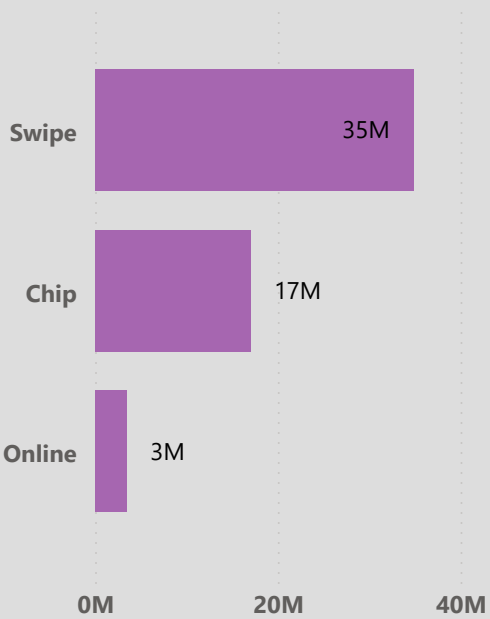
Quarterly Revenue by Count



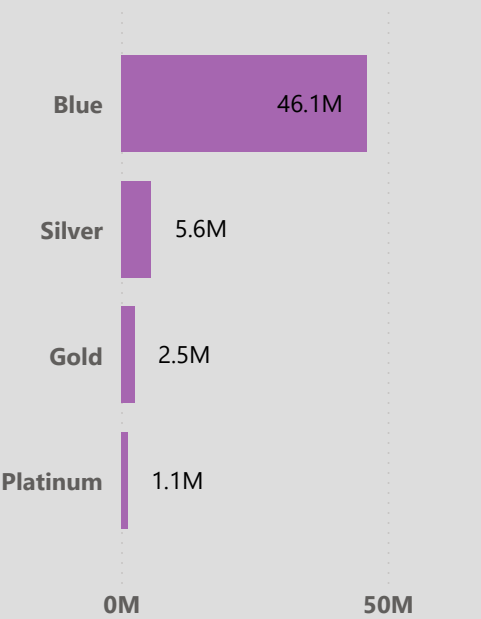
Revenue by Education



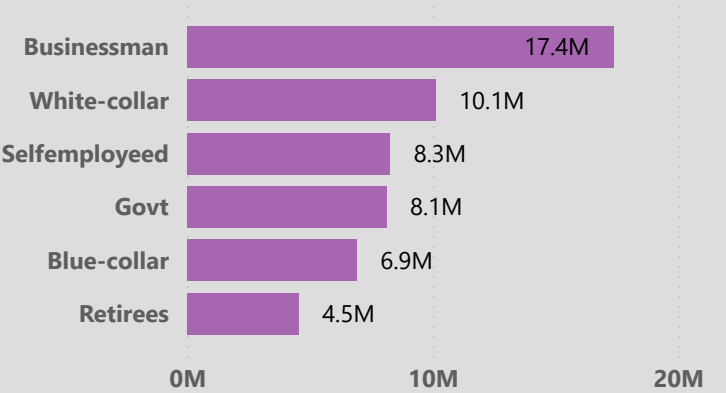
Revenue by Card Used Type



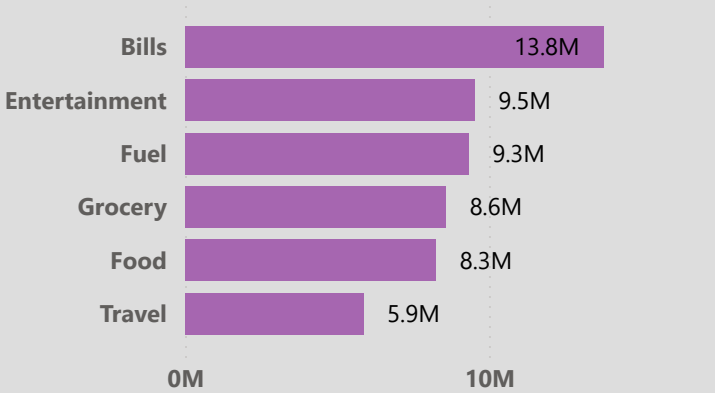
Revenue by Card Type



Revenue by Job



Revenue by Expenditure



Credit Card Transaction Report

Revenue

55M

Total Interest

\$8M

Income

576M

CSS

3.19

Average of client_num by qtr

Q4

Q3

Q2

Q1

Category

Silver

Blue

Gold

Platinum

Income

Low

Medium

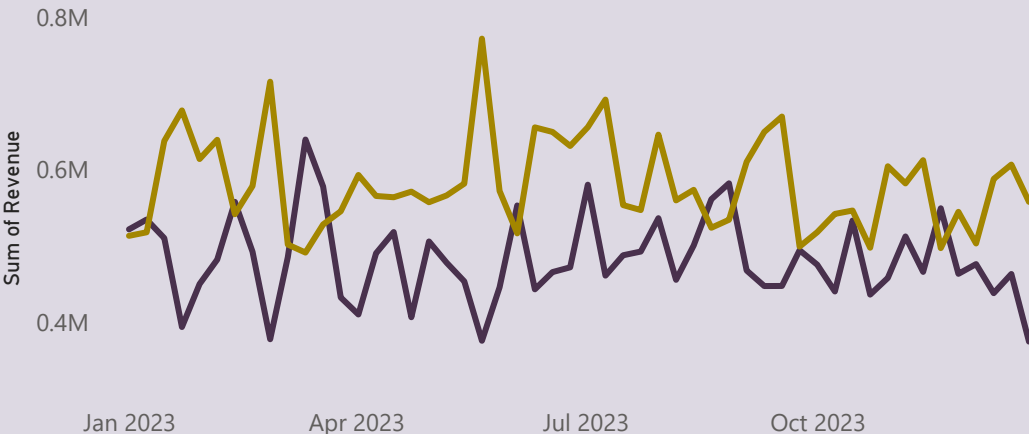
High

Gender

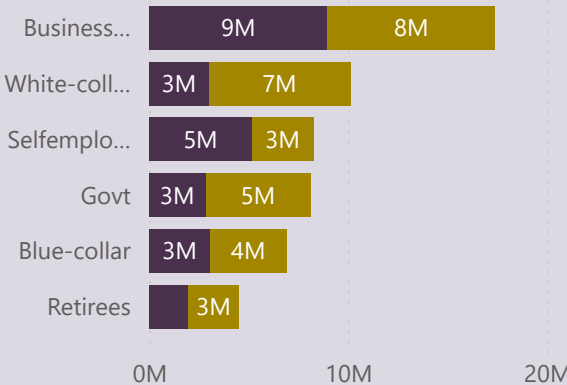
30M

25M

Revenue by Gender

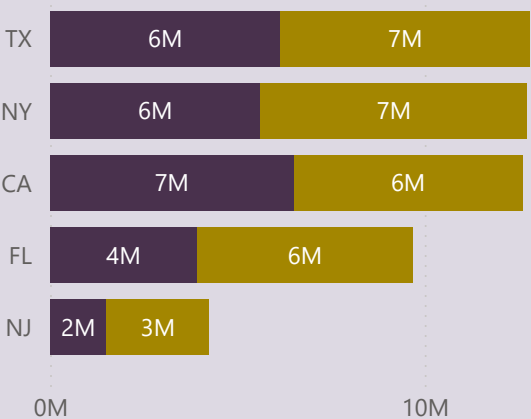


Revenue by Job

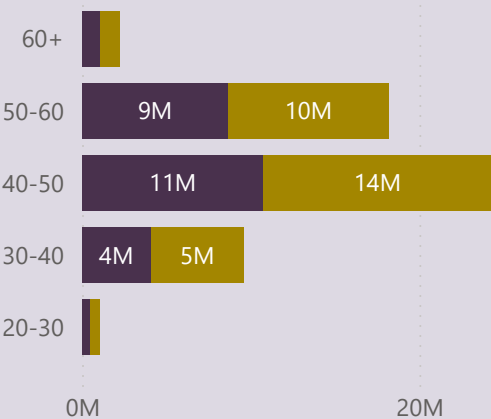


customer_job	Sum of Revenue	Sum of interest_earned
White-collar	\$10,114,656	\$1,441,074
Selfemployed	\$8,261,758	\$1,119,742
Retirees	\$4,535,184	\$630,359
Govt	\$8,111,701	\$1,160,016
Businessman	\$17,387,832	\$2,539,390
Blue-collar	\$6,904,279	\$952,801
Total	\$55,315,410	\$7,843,382

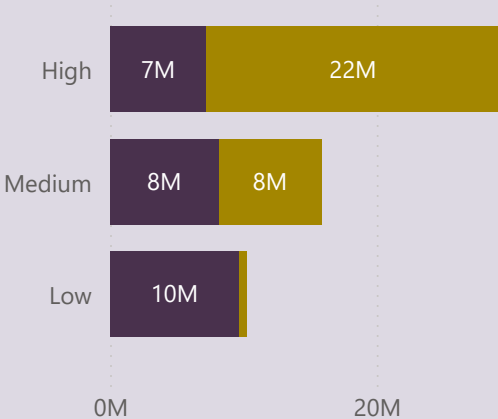
Top 5 State



Revenue by Age Group



Revenue by Income Group



Revenue by Education

