



N=600

**Data**




RWS




**Inference**

APG (K=3)



APG (K=6)



**Reconstruction**

APG (K=6)

