

UPS Internet Shipping: View/Print Label

- 1. **Ensure there are no other shipping or tracking labels attached to your package.** Select the Print button on the print dialog box that appears. Note: If your browser does not support this function select Print from the File menu to print the label.
- 2. **Fold the printed label at the solid line below.** Place the label in a UPS Shipping Pouch. If you do not have a pouch, affix the folded label using clear plastic shipping tape over the entire label.

3. **GETTING YOUR SHIPMENT TO UPS**

Customers with a Daily Pickup

Your driver will pickup your shipment(s) as usual.





Customers without a Daily Pickup

Schedule a same day or future day Pickup to have a UPS driver pickup all of your Internet Shipping packages.

Hand the package to any UPS driver in your area.

Take your package to any location of The UPS Store®, UPS Access Point(TM) location, UPS Drop Box, UPS Customer Center, Staples® or Authorized Shipping Outlet near you. Items sent via UPS Return Services(SM) (including via Ground) are also accepted at Drop Boxes. To find the location nearest you, please visit the 'Find Locations' Quick link at ups.com.

FOLD HERE

SAKER 1-800-430-3376 HOMEDEPOT.COM C/O 1100 CRANBURY SOUTH RIVER JAMESBURG NJ 08831	1 LBS DWT: 8.7,2	1 OF 1
SHIP TO: DENISE KOVACS (910) 581-7199 DENISE KOVACS 1 DALTON CT RICHLANDS NC 28574-8153		
	NC 285 1-01 	
UPS GROUND TRACKING #: 1Z 06X 451 03 9220 3755		
		
BILLING: 3RD PARTY		
		
Reference#1: 94937693 Reference#2: 8119 UIS 12.0.14. WNTNV50 51.0A 12/2022*		