

IPIN 2023 Competition Track 5 Smartphone (Offsite-Offline)



Track chairs: Ryosuke Ichikari, Akihiro Sato (AIST, Japan)




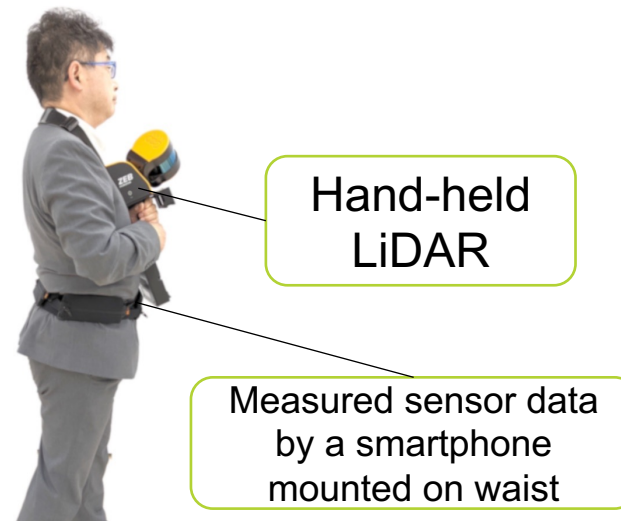
IPIN 2023
THIRTEENTH INTERNATIONAL CONFERENCE ON
**INDOOR POSITIONING
AND INDOOR NAVIGATION**
25th-28th Sep. 2023, Nuremberg Germany

NUREMBERG



Overview of the Track 5

- We have organized tracking competition named PDR/xDR challenge in IPIN mainly for evaluating the method with xDR in industrial fields (Warehouse, Manufacturing, Restaurant)
- Competition task: Estimating trajectories of pedestrian in a commercial facility
- Dataset for integrated localization using PDR are provided (IMU, BLE, MAP etc.)
- Evaluating the estimates by comparing precise ground-truth measured with a hand-held LiDAR
- Evaluating practical performance of the methods by multi-faceted metrics



Sponsors

Kawasaki Heavy
Industries, Ltd.



SSEI
杉原エス・イー・アイ株式会社
Sugihara Software & Electron Industry

Supporting Communities

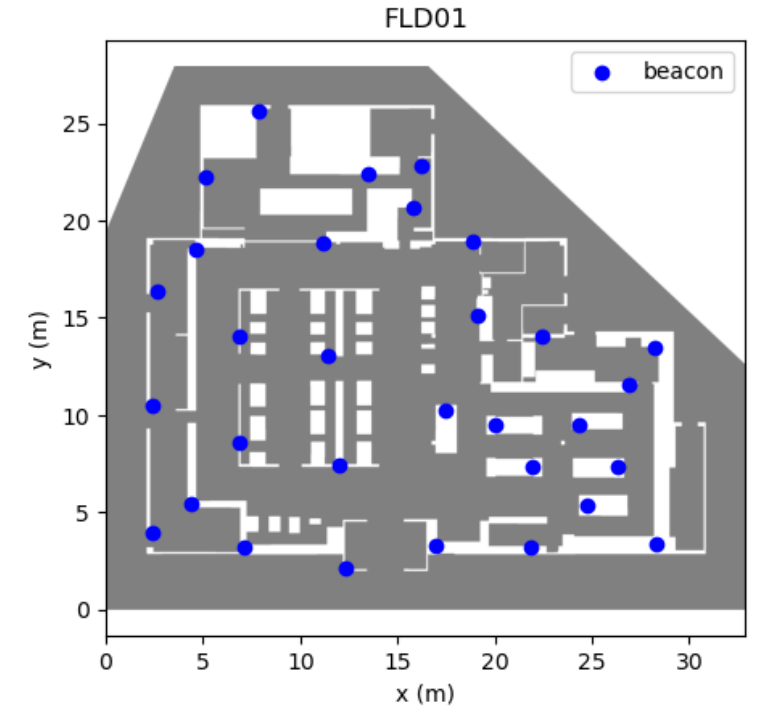
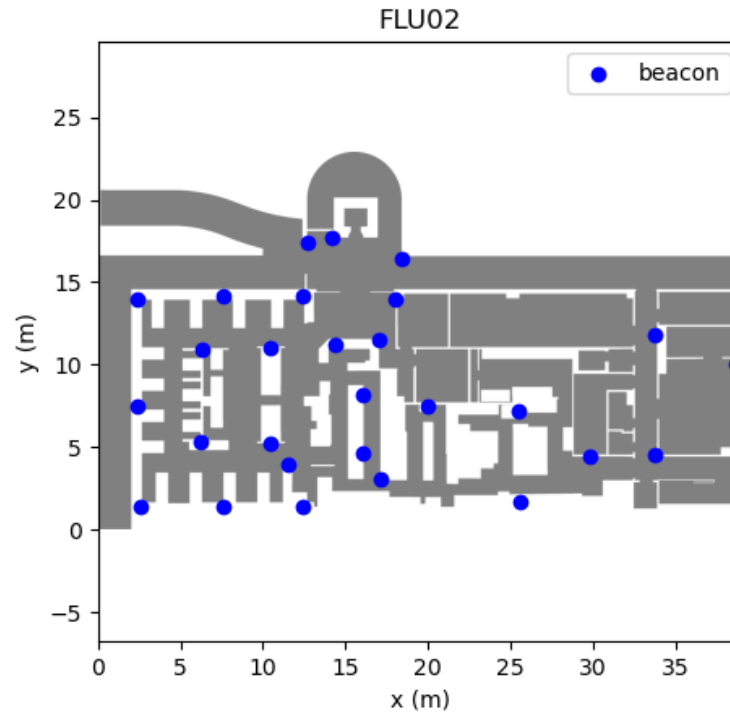
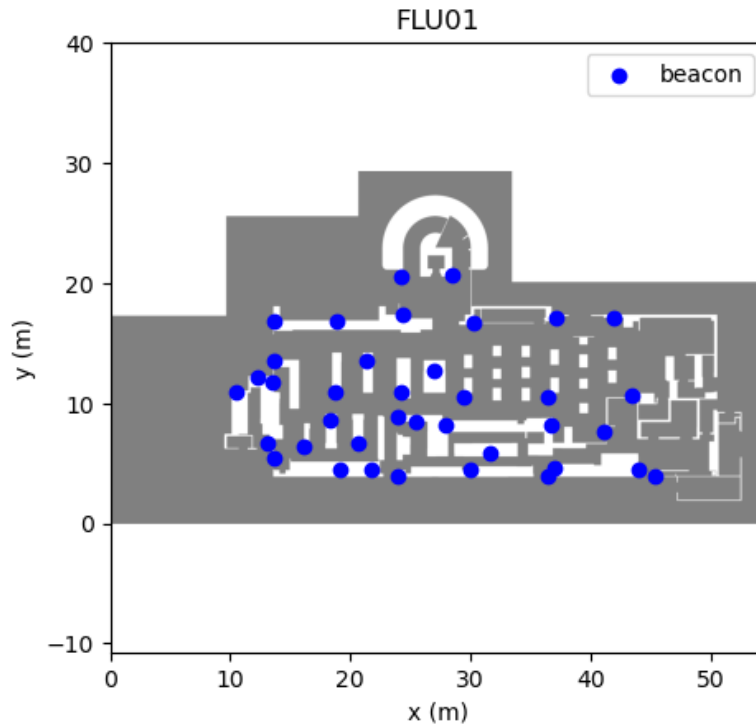


H A S C
Human Activity Sensing Consortium
人間行動認識のための携帯型センサによる大規模データベース構築



Target Environment

- Data measurement have been carried out in three floors of the commercial facilities in an express way service area. (Total about 2500m²)
- Total 97 BLE tags are arranged



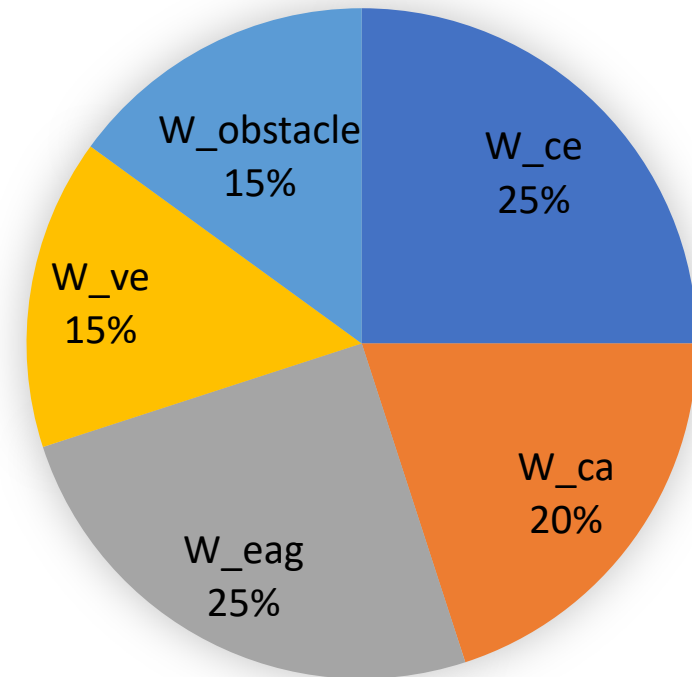
Evaluation Metrics

Index	Corresponding indicators	Description (unit)
I _{ce}	CE (Circular Error)	Absolute positional error between trajectory and ground truth at evaluation points (m)
I _{ca} (NEW)	CA_I (Circular Accuracy in the local space)	Deviation of the error distribution in local x-y coordinate system (m)
I _{eag}	EAG (Error Accumulation Gradient)	Speed of error accumulation from the correction points (m/sec)
I _{ve} (NEW)	VE (Velocity Error)	Error of velocity compared with correct velocity of ground-truth (m/sec)
I _{obstacle}	Requirement for Obstacle Avoidance	Percentage of points of the trajectory in walkable area

Formulas for Scores

Index	Max. Score (100)	Min Score (0)	Formula
I _{ce}	ce < 1.0	30 < ce	$100 - (100 * (ce - 1.))/29$
I _{ca}	ca = 0.0	10 < ca	$100 - (10 * ca)$
I _{eag}	eag < 0.05	2.0 < eag	$100 - (100 * (eag - 0.05))/1.95$
I _{ve}	ve < 0.1	2.0 < ve	$100 - (100 * (ve - 0.1))/1.9$
I _{obstacle}	obs = 1.0	obs = 0.0	$100 * \text{obs (percentage of pixels)}$
I _i (Final Score)			$W_{ce} * I_{ce} + W_{ca} * I_{ca} + W_{eag} * I_{eag} + W_{ve} * I_{ve} + W_{obstacle} * I_{obstacle}$

Weights for final score



Two Types of Sub-trials

- Sub-trials without BLE information
 - BLE measurement data are deleted for evaluating performance of dead-reckoning
 - Evaluating for I_{eag}
 - Location of Start and End points are known
 - 3 sub-trails
- Sub-trials with BLE information
 - Sub-trials for evaluation performance of integrated localization with all data
 - Evaluating for I_{ce} , I_{ca} , I_{ve} , $I_{obstacle}$
 - Location of Start and End points are known
 - 6 sub-trails

Teams Participated in the Track 5

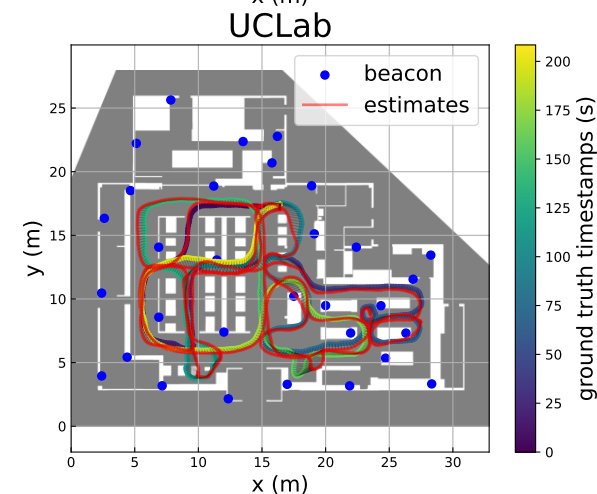
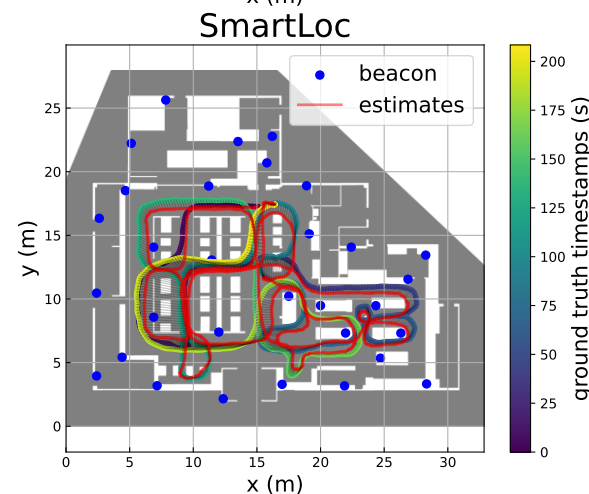
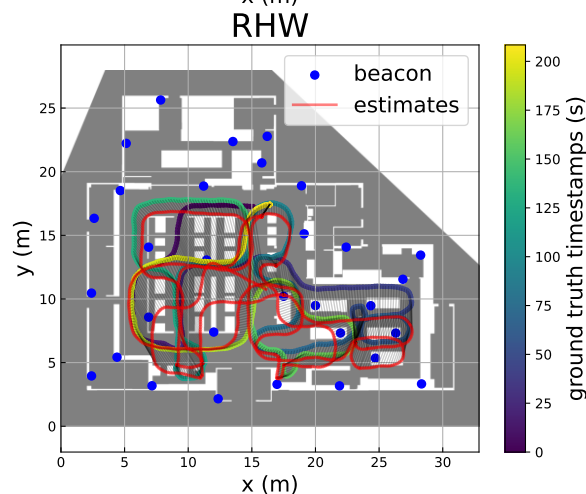
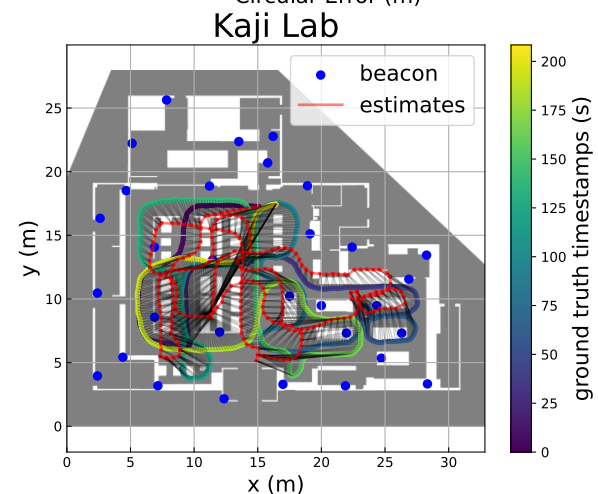
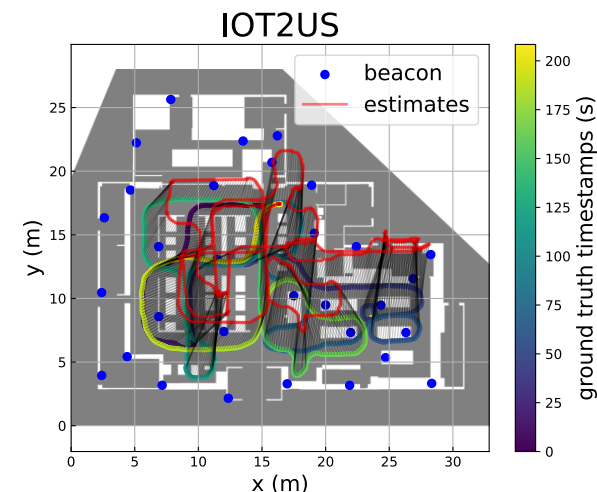
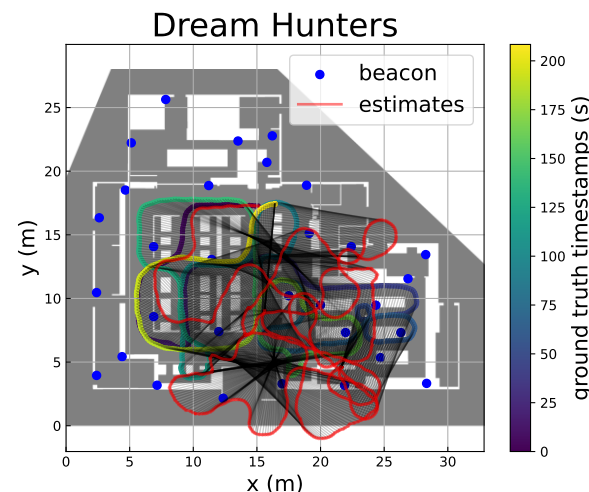
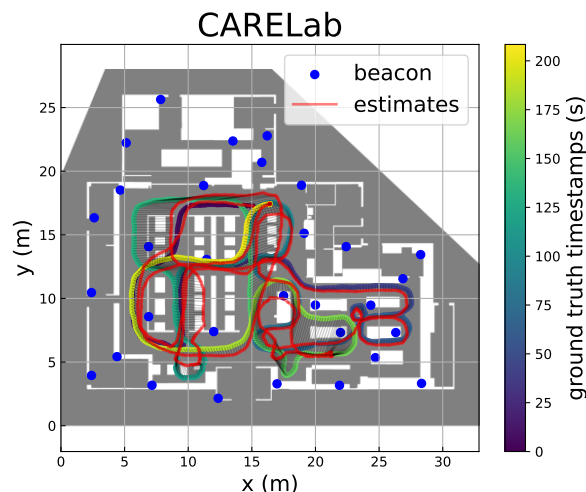
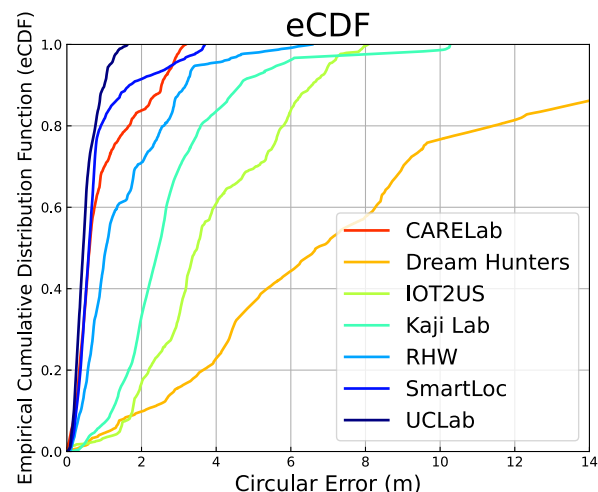


- CARELab Nara Institute of Science and Technology (Japan)
- Dream Hunters University of Tsukuba (Japan)
- IOT2US Queen Mary, University of London (UK), Peking University (China)
- Kaji Lab Aichi Institute of Technology (Japan)
- RHW Royal Holloway University of London (UK)
- SmartLoc Nanyang Technological University (Singapore)
- UCLab Nagoya University (Japan)

9 teams applied, and
7 teams above completed the scoring trials

Example of Submitted Trajectories

- A case of sub-trial with BLE information



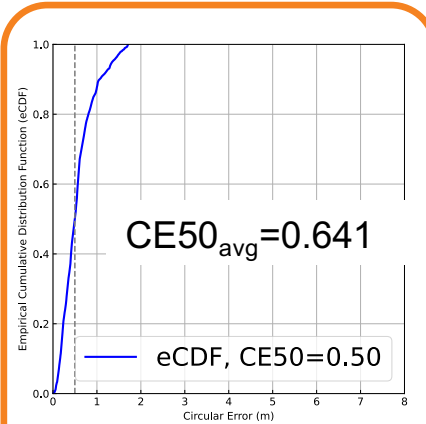
The top 2 teams competed at a high-level !



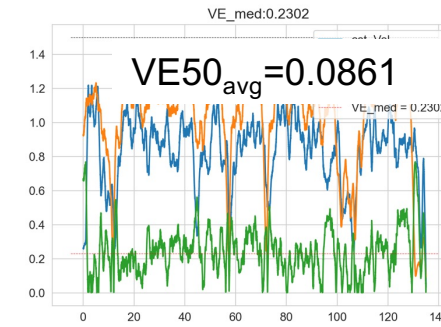
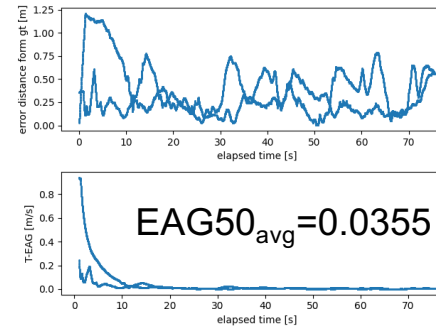
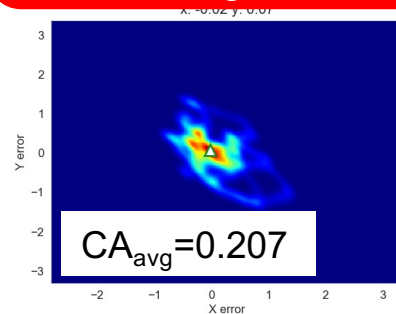
IPIN 2023
THIRTEENTH INTERNATIONAL CONFERENCE ON
INDOOR POSITIONING
AND INDOOR NAVIGATION
25th-28th Sep. 2023, Nuremberg Germany

- Figures are brought from 2 sub-trials (with/without BLE info) on another floor.
- Comparison by average indices of sub-trials are provided.

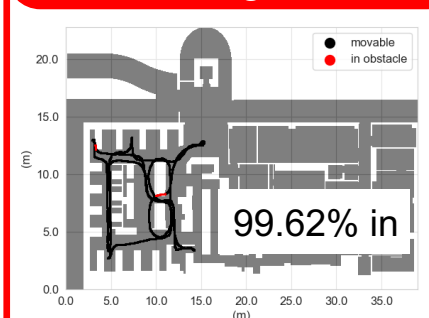
1st Place



Better Avg. Score

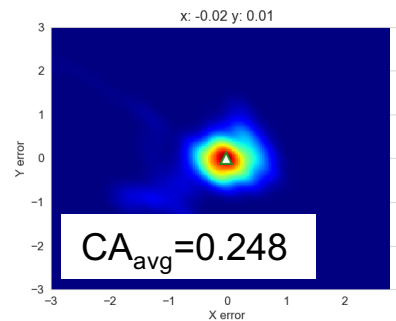
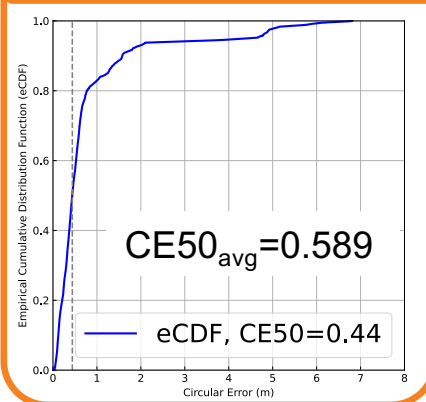


Better Avg. Score

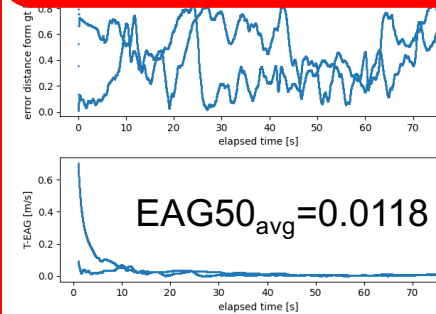


2nd Place

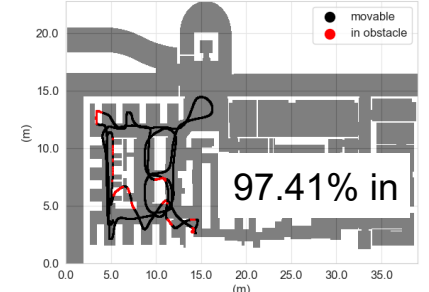
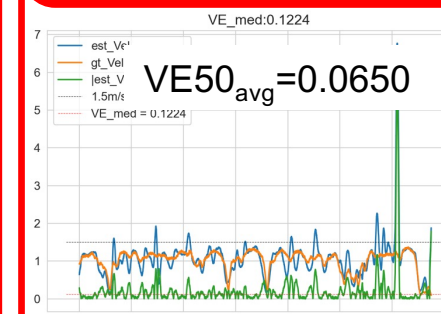
Got Even the Score



Better Avg. Score



Better Avg. Score



CE

CA

EAG

VE

Obstacle

Winner announcement ...



Winner announcement

- 1 SmartLoc
- 2 UCLab
- 3 CARELab

Breakdown of Indicators

Ranking	Team	I_ce (CE50/CE75)	I_ca	I_eag	I_ve	I_obstacle	Total Score
1	SmartLoc	100.00 (0.64m/1.27m)	97.93	100.00	99.71	99.62	99.37
2	UCLab	100.00 (0.59m/0.96m)	97.51	100.00	99.97	97.41	99.11
3	CARELab	96.11 (2.04m/3.56m)	92.18	98.85	97.96	92.60	95.98
4	RHW	96.29 (2.08m/3.41m)	78.44	98.08	99.43	84.91	91.93
5	Kaji Lab	88.55 (4.32m/6.31m)	62.51	93.02	95.55	93.48	86.25
6	IOT2US	85.42 (5.23m/6.79m)	52.00	92.97	99.42	83.26	82.40
7	Dream Hunters*	73.20 (8.77m/11.88m)	45.95	91.59	100.00	79.67	77.34

* Members include some students concurrently appointed as guest researchers of AIST.

10th IPIN Competition Track 5

WINNER

SmartLoc



Congratulations, team SmartLoc!
Thank you for participating our track, all competitors,
and thank you for supporting us, all sponsors!

Sponsors

Kawasaki Heavy
Industries, Ltd.



Supporting Communities



IPIN 2023

THIRTEENTH INTERNATIONAL CONFERENCE ON
**INDOOR POSITIONING
AND INDOOR NAVIGATION**

25th-28th Sep. 2023, Nuremberg Germany

NUREMBERG



IPIN 2023 Competition Track5: xDR Challenge 2023

- Team SmartLoc

- Team Member: Wang Han
- Nanyang Technological University, Singapore
- Email: hwang027@e.ntu.edu.sg



IPIN 2023

THIRTEENTH INTERNATIONAL CONFERENCE ON
INDOOR POSITIONING
AND INDOOR NAVIGATION

25th-28th Sep. 2023, Nuremberg Germany

NUREMBERG

