

PWM TIMER FOR WHITE LED PIN 10 → ~~8bit timer~~ 16 bit timer (N/A) (UNUSED) N/V

MOVE WHITE LED TO PIN 9 PWM CHANNEL (EX RGB DATA)

CONNECT RADIO INT TO ~~PIN 3 IRQ 1~~
PIN 2 INT ~~φ~~ RADIO- ~~INT~~ ^{IRQ} (EX ADDR ~~φ~~)

CONNECT RGB-DATA TO PIN 4

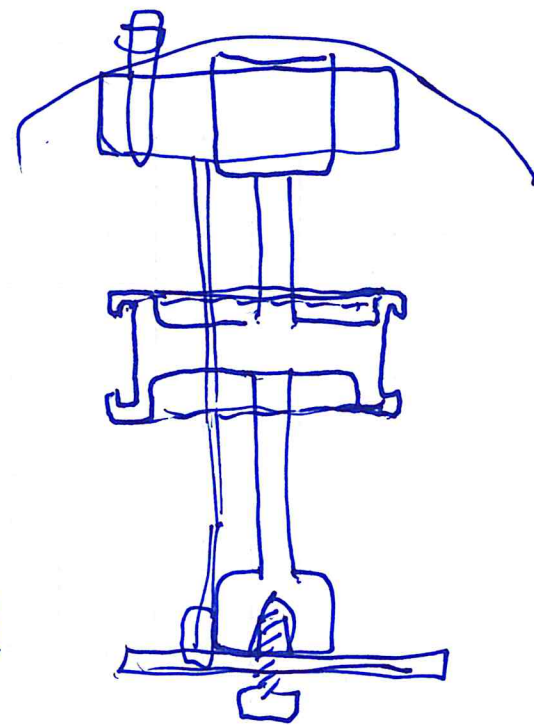
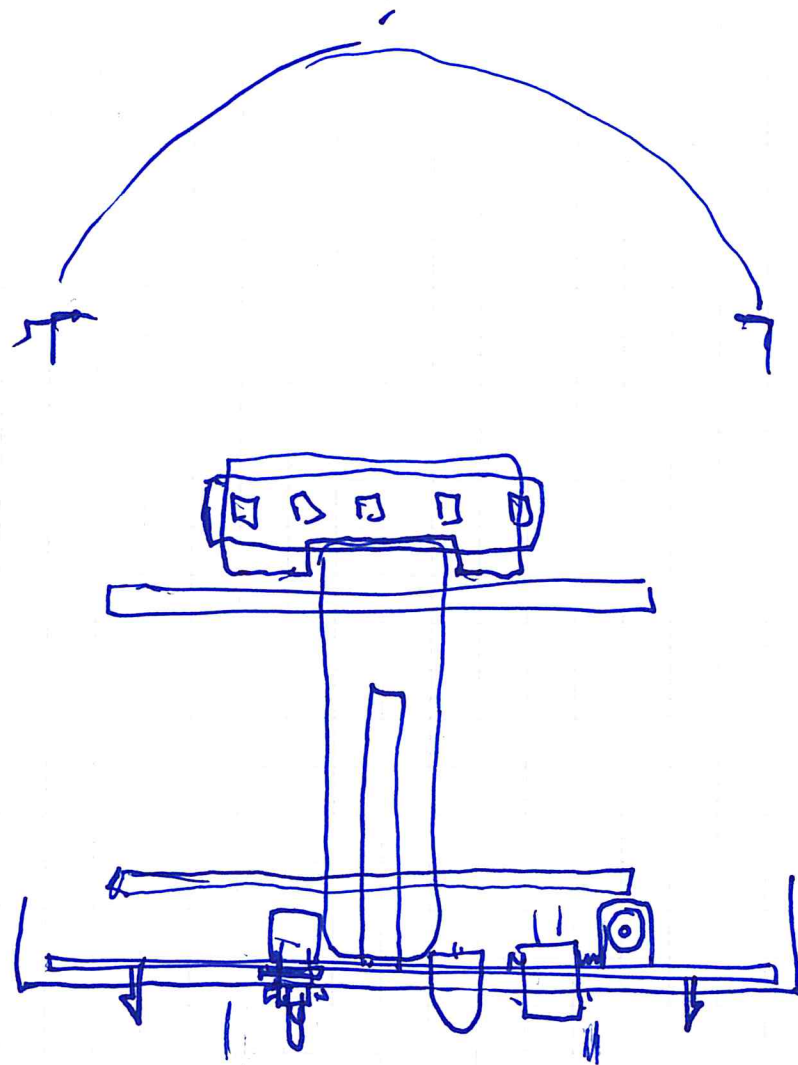
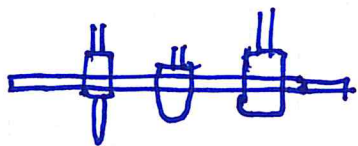
ZONE ~~φ~~ PIN 5
ZONE 1 PIN 6

MOTION A3 PIN 17

SOUND A2 PIN 16

- POWER Switch
- ZONE Jumpers OR DIP SWITCH
- BARREL conn for charging.

ILLUMINUS 1.5 ELEC.caps



THE BATTERY
DANGLER™

