

Super Store Sales Dashboard

Central

East

South

West

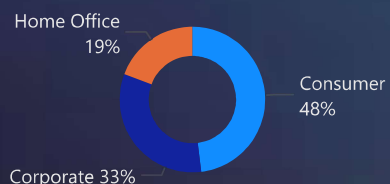
Sales

1.57M

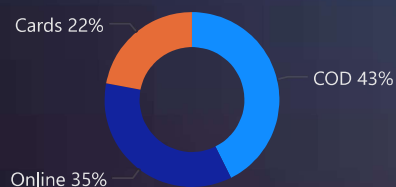
Quantity

22K

Sum of Sales by Segment



Sum of Sales by Payment Mode



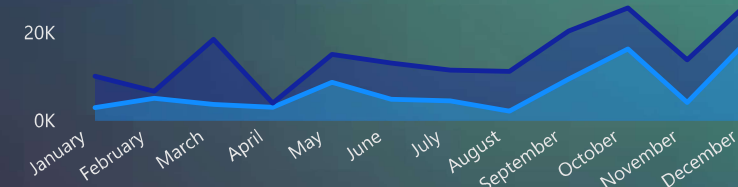
Monthly Sales by YoY

Year ● 2019 ● 2020



Monthly Profit by YoY

Year ● 2019 ● 2020



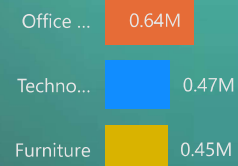
Days

3.93

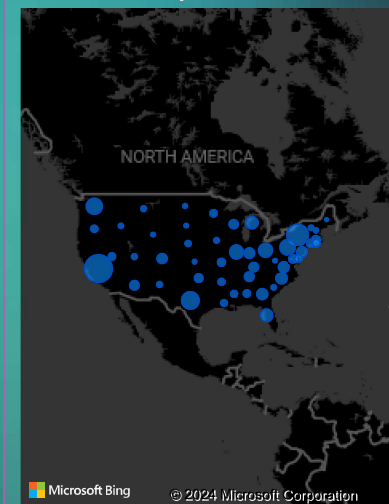
Profit

175.26K

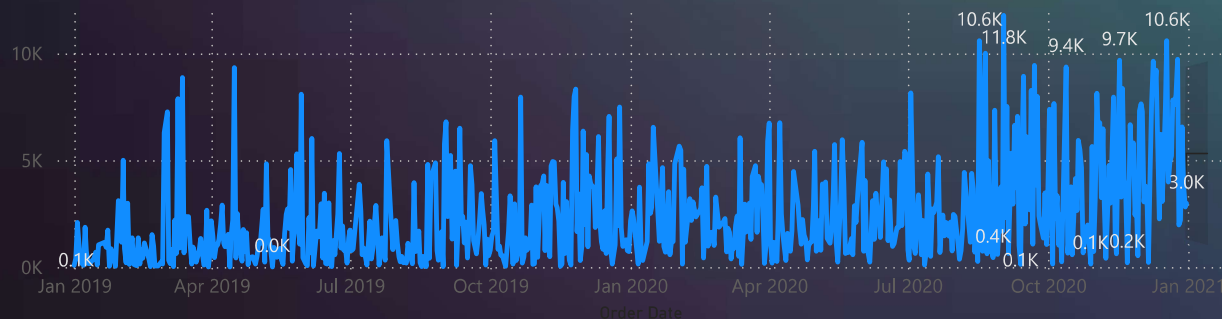
Sales by Category



Sum of Sales and Sum of Profit by State



Sales Forecasting



Sales by Ship Mode



Sales by SubCategory

