



Installation of **ZOOM App** for online sessions

Install Zoom Application for cloud meeting on your laptop.

To **download** and install the **Zoom** Application:

1. Go to <https://zoom.us/download> and
2. From the **Download** Center, click on the **Download** button under “**Zoom Client For Meetings**”.
3. This application will automatically **download** when you start your first **Zoom Meeting**.



SOLUTIONS PLANS & PRICING CONTACT SALES

JOIN A MEETING

HOST A MEETING

SIGN IN

SIGN UP, IT'S FREE

We have developed resources to help you through this challenging time. [Click here](#) to learn more.

[Download](#) for IT Admin

Zoom Client for Meetings

The web browser client will [download](#) automatically when you start or join your first Zoom meeting, and is also available for manual [download](#) here.



Version 4.6.9 (19253.0401)

2. Click on the download button to install .exe file

Zoom Plugin for Microsoft Outlook

The Zoom Plugin for Outlook installs a button on the Microsoft Outlook tool bar to enable you to start or schedule a meeting with one-click.



Activate Windows
Go to Settings to activate Windows

Help

Download Center - Zoom

I am sharing 'Installing Eclipse.do

← → ↺ 🏠 🔒 zoom.us/download

Apps Home Registration IELTS Online Practic... Current local time i... Y Signup Voter ID - Form 6 IELTS Online Practic... Indian Institute of T... » Other bookmarks

REQUEST A DEMO 1.888.799.9666 RESOURCES ▾ SUPPORT

zoom SOLUTIONS ▾ PLANS & PRICING CONTACT SALES JOIN A MEETING HOST A MEETING ▾ SIGN IN

SIGN UP, IT'S FREE

We have developed resources to help you through this challenging time. [Click here](#) to learn more.

Download for IT Admin ▾

Zoom Client for Meetings

The web browser client will **download** automatically when you start or join your first Zoom meeting, and is also available for manual **download** here.

Download

Version 4.6.9 (19253.0401)

Zoom Plugin for Microsoft Outlook

The Zoom Plugin for Outlook installs a button on the Microsoft Outlook tool bar to enable you to start or schedule a meeting with one-click.

ZoomInstaller.exe

3. Check status and Notification for download here

SUNBEAM

?

Help

Activate Windows
Go to Settings to activate Windows.

Show all

18:17
03-04-2020

Download Center - Zoom

I am sharing 'Installing Eclipse.do

zoom.us/download

AppsHomeRegistrationIELTS Online Practic...Current local time i...Y SignuVoter ID - Form 6IELTS Online Practic...Indian Institute of T...Other bookmarks

REQUEST A DEMO1.888.799.9666RESOURCESSUPPORT

zoom

SOLUTIONSPLANS & PRICINGCONTACT SALES

JOIN A MEETINGHOST A MEETINGSIGN INSIGN UP, IT'S FREE

We have developed resources to help you through this challenging time. [Click here](#) to learn more.

Zoom Client for Meetings

The web browser client will [download](#) automatically

Download

Version 4.6.9 (19253.0401)

Zoom Installer

Installing...

14%

Download here.

Download for IT Admin

4. Installation in progress

Zoom Plugin for Microsoft Outlook

The Zoom Plugin for Outlook installs a button on the Microsoft Outlook tool bar to enable you to start or schedule a meeting with one-click.

Activate Windows

Go to Settings to activate Windows

Help

Type here to search

18:21

03-04-2020

- After installing .exe file
- Go to www.zoom.us and click on sign Up, its free.

[SOLUTIONS](#) ▾[PLANS & PRICING](#)[CONTACT SALES](#)[JOIN A MEETING](#)[HOST A MEETING](#) ▾[SIGN IN](#)[SIGN UP, IT'S FREE](#)[REQUEST A DEMO](#)[1.888.799.9666](#)[RESOURCES](#) ▾[SUPPORT](#)

After installing .exe
Go to www.zoom.us
and sign Up

Sign Up Free

Your work email address



Sign Up using same
email id which you
have submitted to
SUNBEAM

Zoom is protected by reCAPTCHA and the [Privacy Policy](#) and [Terms of Service](#) apply.

Sign Up

By signing up, I agree to the [Privacy Policy](#) and [Terms of Service](#).

OR



Sign in with Google



Sign in with Facebook



Help

Show all X

22:23
03-04-2020



[Resend another email](#)



Compose

 **Inbox** 589

 Starred

 Snoozed

 Important

 Sent

Sign in

Signing in will sign you into Hangouts
across Google
[Learn more](#)

←    |    |   : 1 of 1,940 < >  

Welcome to Zoom!

To activate your account please click the button below to verify your email address:

Activate Account

Click here to activate account

By clicking this button, you confirm that you are at least 16 years of age.

Or paste this link into your browser:

<https://zoom.us/activate?code=c1SQbUtlDsrdVWepOdmUoqFlksSI-u7mguHDQfQSrks.BQgAAAFxQCPEGQAnjQAYc291a2h5YS5tb2hpdGVAZ21haWwuY29tAQBkAAAWUUVVVmTnhRTXU2YWQ5M2tLNXFzAAAAA&fr=signup>

Questions? Please visit our [Support Center](#).

Happy Zooming!





Login to zoom.us using your credentials Sign In



Email Address

Password

Forgot?

Zoom is protected by reCAPTCHA and the [Privacy Policy](#) and [Terms of Service](#) apply.

Sign In

☒ Stay signed in New to Zoom? [Sign Up Free](#)

or

Sign in with SSO

Sign in with Google

Sign in with Facebook



PERSONAL

Profile

Meetings

Webinars

Recordings

Settings

ADMIN

> User Management

> Room Management

> Account Management

> Advanced



Change

Delete

Eg :- OM12_Nitin

_12345

First Name

BatchCode_firstName

Last Name

_RollNd

Phone

Select Country/Region ▾

Phone Number

Department

e.g. Product

Job Title

e.g. Product Manager

Company

Company/Organization Name

Location

e.g. San Jose

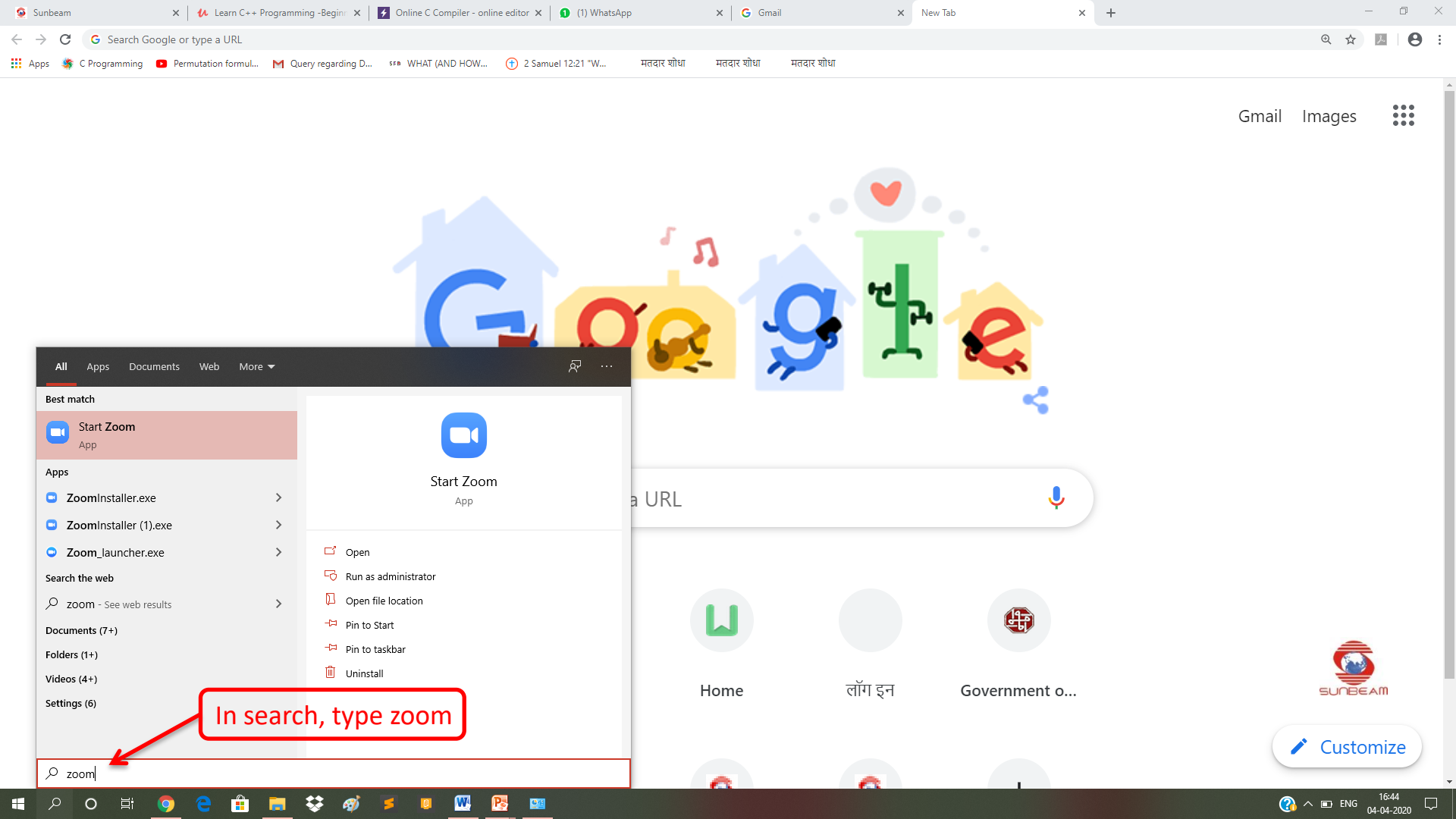
Save Changes

Cancel

Click on Profile

Click here to save profile changes





In search, type zoom

zoom

Start Zoom
App

- Open
- Run as administrator
- Open file location
- Pin to Start
- Pin to taskbar
- Uninstall

Gmail Images

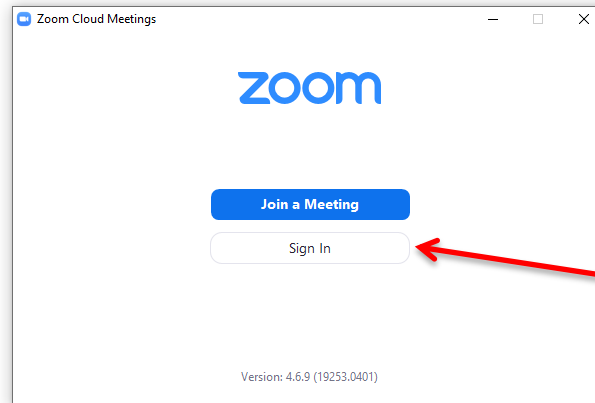
Customize



Home

लॉग इन

Government o...



Click here to Sign In



Zoom Cloud Meetings

Sign In

xyz@gmail.com

Password

Forgot?

☐ Keep me signed in

Sign In

or

Sign In with SSO

Sign In with Google

Sign In with Facebook

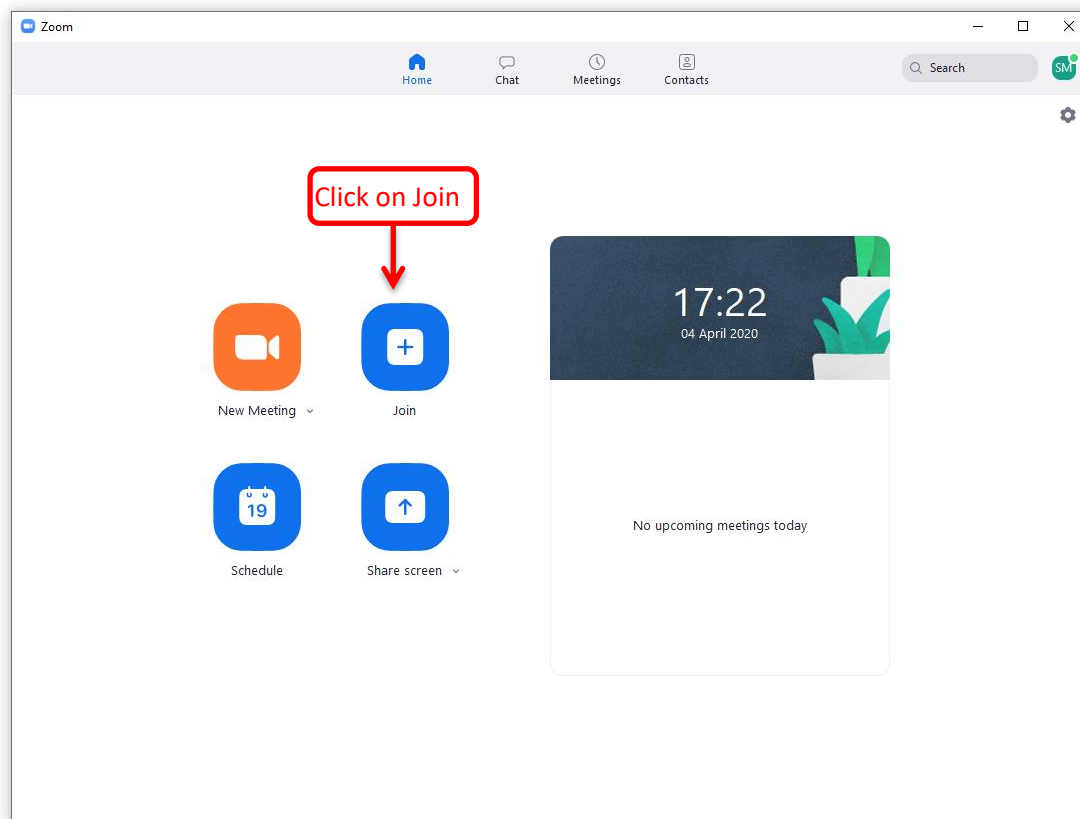
< Back

Sign Up Free

Sign-in using same email id which you have submitted to SUNBEAM

Once request is accepted it may take little time to switch your account so wait till process in progress.







How to attend
ZOOM Online
session

We will share online session invitation on whatsapp group. You just need to login using Meeting ID and password with specified email - id.



Join our Cloud HD Video Meeting now

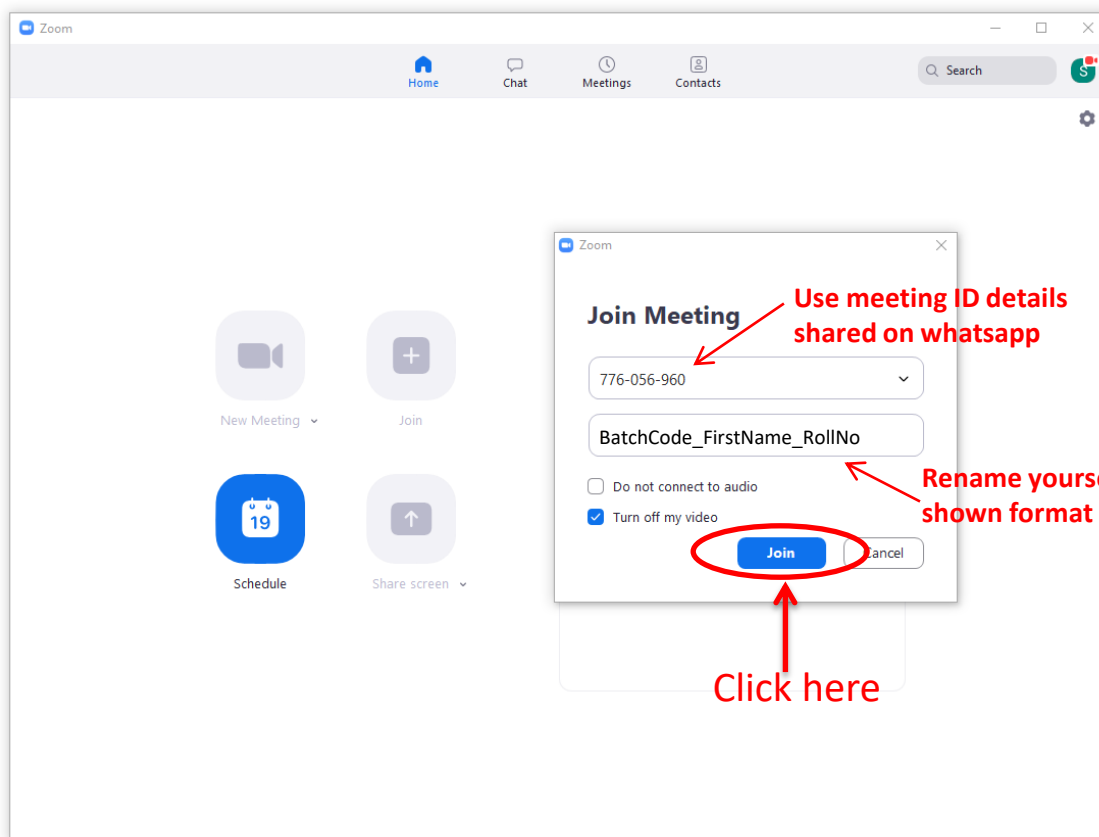
Zoom is the leader in modern enterprise video communications, with an easy, reliable cloud platform for video and audio conferencing, chat, and us04web.zoom.us

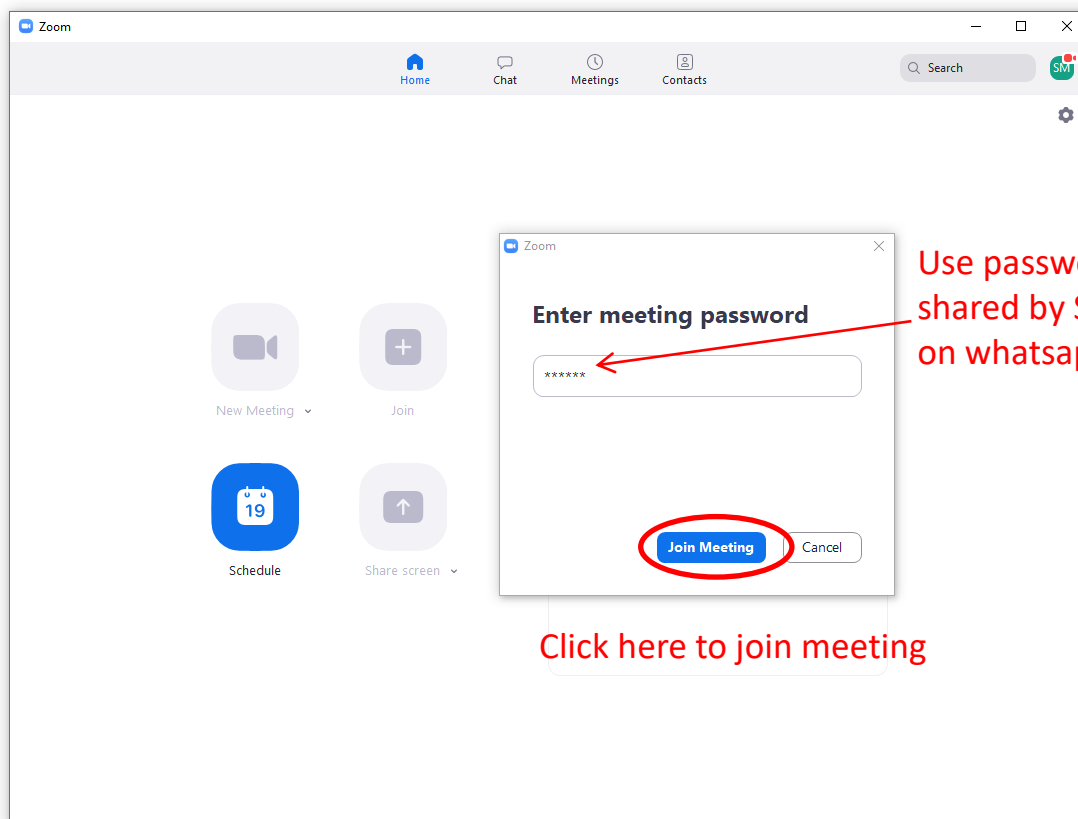
Sunbeam is inviting you to a scheduled Zoom meeting.

Topic: Getting to know Zoom features
Time: Apr 2, 2020 04:00 PM India Date and time mentioned here

Meeting ID: 776 056 960 Use details shared on whatsapp to **join meeting** when prompted
Password: 824114

15:51 ✓✓



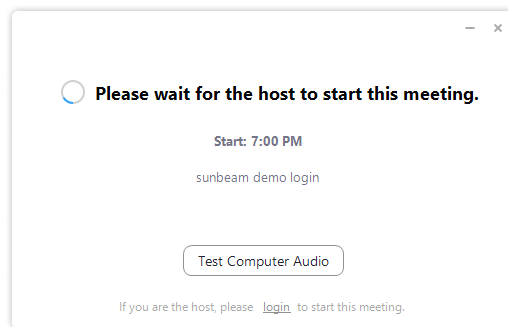


Use password
shared by Sunbeam
on whatsapp

Click here to join meeting

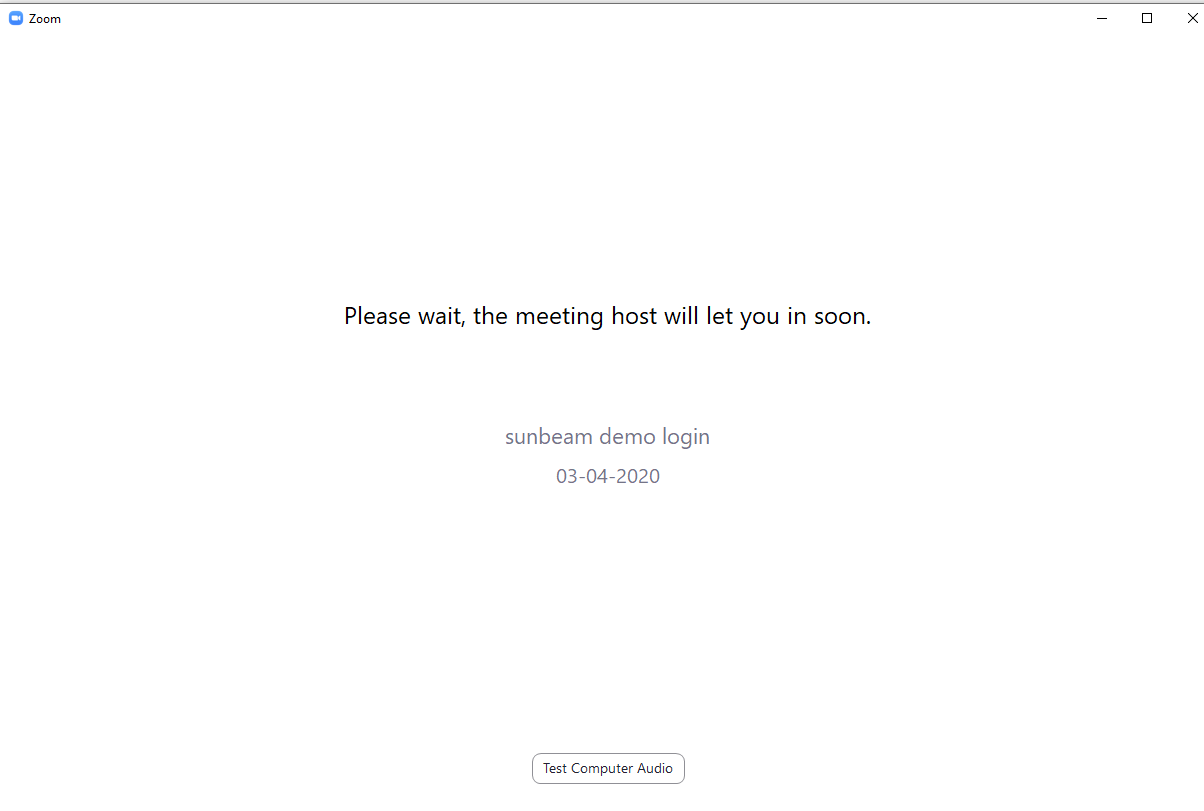


If you join meeting before time you will have to wait till the host admits you for online session.



You will be by default on mute mode however you will be able to listen to host (Lecture Faculty).





 **Help**

Talking:

Meeting Topic:

Sunbeam Faculty's Personal Meeting Room

Host:

Sunbeam Faculty

Password:

procat

Numerical

(Telephone)

Invitation

Participants

Choose ONE of the audio conference options

Phone Call

Computer Audio

Join with Computer Audio

Test Speaker and Microphone

Click here to select audio options

☐ Automatically join audio by computer when joining a meeting

Join Audio

Share Screen

Invite Others

Click to mute
/unmute audio

Click to start
/stop video

Click to chat in
chat box




End Meeting





Speaker View



Sunbeam Faculty



BatchCode_FirstName_RollNo

BatchCode_FirstName_RollNo

Participants (2)



BatchCode_FirstName_RollNo(Me)



Sunbeam Faculty (Host)



Mute/unmute yourself

Mute Me

Raise Hand

Zoom Group Chat

Click here if you need help from faculty



To: Sunbeam Faculty

Type message here...



Mute



Stop Video



Participants 2



Chat



Share Screen



Record



Reactions

Leave Meeting



Rules for
ZOOM Online
session

1. Adhere to the Schedule

1. Be prepared for the session with the list of questions with you.
2. Organize yourself before the session.
3. Prepare the agenda to be discussed in the session.
4. Be punctual and present at least 15 minutes before the session starts.
5. Dress appropriately (in case video is required) before the session starts.
6. Be on Mute mode.
7. Turn off your video for better bandwidth.
8. Always keep a notebook and a pen for some quick notes.

2. During the Session

1. If you want to speak, raise your hand (using a button in the zoom application below the participant list).
2. Mute your microphone when you're not talking.
3. When organizer unmutes you, stick to the point.
4. Don't speak anything which is irrelevant to the session topic.
5. Minimize distractions.
7. Keep your phone on silent mode.
8. If you're attending the session on your phone, do not work on other projects on your computer/laptop, stay focused on the session.
9. Avoid rustling papers, eating noisy foods or making other distracting noises in the background.
10. Be careful not to interrupt others when they're speaking.

How to Check Audio for your Device

1. If using laptop,

Take your cursor to bottom left corner inside zoom app.

Click on icon join video using computer audio.

Immediately mute yourself if it's on unmute mode.

2. If using mobile,

Tap finger to bottom left corner inside zoom app.

Click on icon of speaker and make sure it's on mute mode.

If it's not audible click on speaker icon and select Connect to Internet Audio.

THANK YOU

LOOKING FORWARD TO YOUR SEAMLESS
ZOOM EXPERIENCE WITH US