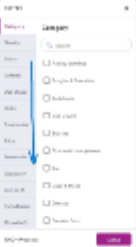




TSc ID	Test Scenario	Modules	Precondition	Prerequisite	Test Step	Features	Competiter Analysis	Scope
TSc 001	To verify and valdate the Filters in Meesho Application Version 16.6(Android)	Filters	User should have 16.6 version of the app	Meesho Application	1. Open the Application 2. Scroll down the page. 3. In Products for you, click on the Filters	Filters, Product images, Product details	Myntra	Functional
TSc 002	To verify and valdate the Filters in Search Meesho Application Version 16.6(Android)	Filters	User should have 16.6 version of the app	Meesho Application	1. Open the Application 2. Click on the search textbox. 3. Enter valid product name and search 4. Click Filters in search result page	Filters, Product images, Product details	Myntra	Functional

Tc ID	Feature	Module	Test Case	Classification	Test Data	Pre Condition	Prerequisite	Test Step	Expected Result	Actual Result	Status	Comments or Remarks
TC 001	Category	Filters	To verify the Category textbox in the Filters Screen	UIUX	Meesho Application 16.6			1. Open App(Refer Test Data). 2. Scroll down to get to the Products For You section. 3. Click on the Filters	User should be able to see the Category search textbox in the Filter module along with all categories and their corresponding Checkbox. Below Category only few other Filter options before selecting a category	Category Search textbox is observed in the screen along with all the categories and corresponding check boxes, but every filter option is observed instead of a certain options.	Fail	Every option for filter should appear only after selection of one Category, need to fix
TC 002	Gender	Filters	To verify the Men Gender Selection in the Filters Screen	UIUX	Meesho Application 16.6			1. Open App(Refer Test Data). 2. Scroll down to get to the Products For You section. 3. Click on the Filters. 4. Select Gender Option. 5. Select Men as Gender	User should be able to see Men and Boys as the options	Gilris option was observed instead of Boys	Fail	Need to Change the Option
TC 003	Gender	Filters	To verify the Men Gender Selection in the Filters Screen	Functional	Meesho Application 16.6			1. Open App(Refer Test Data). 2. Scroll down to get to the Products For You section. 3. Click on the Filters. 4. Select Gender Option. 5. Select Men as Gender	User should be able to choose any one of the option and browse for products	Only option is working, app glitches if other option is selected	Fail	

TC 004	Brand	Filters	To verify the Brand Selection in the Filters Screen	UIUX	Meesho Application 16.6			<p>1. Open App(Refer Test Data). 2. Scroll down to get to the Products For You section. 3. Click on the Filters. 4. Select Brand Option.</p>	User should be able to see all the brands available in Meesho	Only few random brands were observed in Brands Option	Fail	
--------	-------	---------	---	------	-------------------------	--	--	--	---	---	------	--

Bug Id	Title for the Bug	Test Case Id	Bug Description	Steps to Reproduce	Attachment	Priority and Severity	Date Bug Found	Tester Info	Environment	Dev Info - Assigned	Date Fixed	Date Retested	Status of the Bug
Bug 001	Category fail	TC 001	Category Search textbox is observed but every filter option is observed instead of a certain options, before selecting a category			Priority: Medium Severity: Medium	04/10/2023	Hariharamanik andan K	Production				Not fixed/ Open
Bug 002	Gender UIUX fail	TC 002	Girls option was observed instead of Boys in Men Option			Priority: High Severity: High	04/10/2023	Hariharamanik andan K	Production				Not fixed/ Open
Bug 003	Gender Function Fail	TC 003	Only option is working, app glitches if other option is selected in Men Option			Priority: High Severity: High	04/10/2023	Hariharamanik andan K	Production				Not fixed/ Open
Bug 004	Brand UIUX	TC 004	Only few random brands were observed in Brands Option			Priority: Medium Severity: Medium	04/10/2023	Hariharamanik andan K	Production				Not fixed/ Open