

# STUDY RESOURCES HUB



A

Human Computer Interface Course Project Report

in partial fulfilment of the degree

**Bachelor of Technology**  
in  
**Computer Science & Artificial Intelligence**

By

Velpula Harika

2303A510I0

Mekapothula Parimala

2303A510H5

Abbanapuram Ramya Sri

2303A510I9

Under the guidance of

**FAIZA IRAM**

Assistant professor

CSE&AI

**Submitted to**

**School of Computer Science and Artificial Intelligence**





## DEPARTMENT OF COMPUTER SCIENCE & ENGINEERING

### **CERTIFICATE**

This is to certify that the **Human-Computer Interface - Course Project** Report entitled “**STUDY RESOURCES HUB**” is a record of bonafide work carried out by the student V.HARIKA, M.PARIMALA , A.RAMYA SRI bearing Roll No(s) 2303A510I0 , 2303A510H5 , 2303A510I9 during the academic year 2024-25 in partial fulfillment of the award of the degree of *Bachelor of Technology* in **School of Computer Science & Artificial Intelligence** by the SR University, Ananthasagar, Hanamakonda.

#### **Supervisor**

**Faiza iram**

Assistant professor (CSE&AI )  
SR University,  
Ananthasagar,Hanamakonda.

#### **Head of the Department**

**Dr.M.Sheshikala**

Assoc.prof&HOD(CSE & AI)  
SR University,  
Ananthasagar,Hanamakonda

## ACKNOWLEDGMENT

We owe an enormous debt of gratitude to our project guide **Ms. Faiza Iram, Assistant Professor** as well as Head of the CSE Department **Dr. M. Sheshikala, Associate Professor** for guiding us from the beginning through the end of the Project with their intellectual advices and insightful suggestions. We truly value their consistent feedback on our progress, which was always constructive and encouraging and ultimately drove us to the right direction

We wish to take this opportunity to express our sincere gratitude and deep sense of respect to our beloved Vice Chancellor, Prof. Deepak Garg, for his continuous support and guidance to complete this project in the institute.

Finally, we express our thanks to all the teaching and non-teaching staff of the department for their suggestions

## TABLE OF CONTENT

Topic	Page No
Abstract	4
Objective	5
Existing System	6 – 7
Proposed System	8 – 10
Software Requirements	11
Elements used in the project	12
Implementation	13 – 17
Design	18 – 19
Conclusion	20

## ABSTRACT

The **Study Resources Hub** is a web-based platform aimed at revolutionizing the way students and educators access educational materials. It provides a centralized hub for e-books, video lectures, quizzes, practice tests, and personalized tutoring.

Designed with a modern and responsive user interface, the platform ensures seamless interaction across devices while fostering a more engaging and effective learning experience.

## OBJECTIVE

The **Study Resources Hub** aims to create an integrated and user-centric platform that simplifies access to educational resources. In today's digital age, students and educators often face challenges in locating relevant study materials scattered across multiple platforms.

This project strives to address this issue by bringing together a wide variety of educational content, such as e-books, video lectures, practice tests, and study guides, into one central location.

The goal is to improve the overall learning experience by providing students with personalized resources that are easily accessible, organized, and engaging. Additionally, the platform will feature a tutor directory to offer expert guidance and assistance across different subjects, allowing students to book sessions directly through the platform.

By providing a seamless and interactive experience, the Study Resources Hub aims to support self-paced learning and offer interactive learning opportunities to enhance the educational process.

Ultimately, the project aims to be a comprehensive educational tool that helps users to optimize their learning journey.

## **EXISTING SYSTEM**

The current educational landscape relies heavily on various independent platforms that offer specific educational services, but these systems are often fragmented and fail to meet the diverse needs of students. While some platforms provide access to video lectures, others focus on e-books, practice tests, or online courses. However, there is no single platform that integrates all these resources into a unified, easy-to-access system. As a result, students face several challenges in accessing the right study materials at the right time.

### **1. Fragmented Access to Resources:**

Existing educational systems often suffer from a lack of integration between different types of study materials. For example, a student might use one platform for video tutorials, another for practice exams, and yet another for e-books. This leads to inefficiency, as students have to spend valuable time searching for and switching between different platforms to gather the resources they need. The absence of a central hub for all educational materials makes the learning process cumbersome and time-consuming.

### **2. Limited Personalized Learning:**

Most platforms today lack the ability to offer personalized learning experiences tailored to an individual's specific needs or progress. While some platforms provide resources based on pre-defined categories or subjects, they do not take into account the student's learning history, strengths, and weaknesses. This lack of personalization can hinder a student's ability to focus on areas where they need improvement, reducing the overall effectiveness of the learning process.

### **3. No Seamless Integration of Expert Guidance:**

While there are platforms that connect students with tutors, these services are often separate from the main learning platform. In most cases, students need to leave the learning environment to search for tutors, schedule appointments, and arrange payment. This disrupts the learning process and can lead to delays or confusion. Additionally, there are often limited options for real-time guidance, which means students are left without support when they need it most.

#### 4. **Tracking and Assessments:**

Existing systems typically fail to provide a comprehensive way for students to track their academic progress over time. Some platforms may offer individual quizzes or tests, but they do not provide a consolidated view of the student's learning journey. Without a clear and consistent way to track progress, students may struggle to understand where they stand in their studies and where improvements are needed.

#### 5. **Limited Device Accessibility:**

Many educational platforms are not fully optimized for mobile devices, making it difficult for students to access resources on-the-go. The absence of responsive web designs or mobile applications limits accessibility, particularly for students who rely on smartphones or tablets for learning. As mobile learning continues to grow in popularity, this lack of cross-device functionality is a major drawback of current systems.

#### 6. **Payment and Access Management:**

Most platforms require separate login systems, subscriptions, and payment processes, creating friction for students. Managing multiple accounts for different services can be confusing and time-consuming. In some cases, access to premium content is fragmented across different services, forcing students to pay separately for resources that should ideally be bundled together.

In summary, the **existing system** lacks integration, personalization, and ease of use, all of which lead to an inefficient and fragmented learning experience. The absence of a centralized platform to access various learning resources, expert guidance, and progress tracking further exacerbates these challenges. The **Study Resources Hub** aims to address these issues by providing a comprehensive, unified system that enhances the learning process and offers greater convenience and effectiveness for students.



# PROPOSED SYSTEM

The **Study Resources Hub** is designed as a comprehensive and user-centric platform that consolidates multiple educational resources and services into one integrated solution. It aims to address the limitations of existing educational platforms by providing a unified interface for accessing study materials, interacting with tutors, tracking progress, and engaging in interactive learning. This proposed system is built to enhance the learning experience by offering personalized, convenient, and efficient access to various resources, while ensuring a seamless and engaging environment for users.

## 1. Centralized Study Materials Hub

The **Study Resources Hub** will feature a centralized repository that houses a diverse collection of study materials, including e-books, lecture notes, video tutorials, and practice tests. This collection will span a wide range of subjects and academic levels, providing students with access to all the materials they need in one place. The repository will be organized by subject, topic, and difficulty level, allowing students to easily browse and find the resources most relevant to their needs. In addition, resources will be regularly updated to ensure that students have access to the latest content, ensuring that the platform stays current with new learning trends and academic requirements.

## 2. Subject Explorer with Personalized Recommendations

A key feature of the **Study Resources Hub** is its **Subject Explorer**, which will allow students to explore a broad range of subjects and topics. The system will use a combination of user preferences, learning history, and academic progress to offer **personalized recommendations**. For instance, if a student frequently struggles with a particular topic or shows interest in a certain subject, the system will recommend relevant resources to help them improve in those areas. This personalization ensures that each student's learning path is tailored to their individual needs, making the learning experience more effective and efficient.

## 3. Tutor Directory for Expert Guidance

The proposed system will integrate a **Tutor Directory** that connects students with qualified tutors from a wide variety of subjects. Students can browse through tutor profiles, view their areas of expertise, check availability, and book sessions directly through the platform. The integration of **real-time tutoring** will provide immediate assistance for students who need help, ensuring that they can access expert guidance when they face challenges. The platform will also allow for both scheduled consultations and on-demand tutoring, offering flexibility in how and when students can receive help.

## 4. Interactive Quizzes and Assessments

The **Study Resources Hub** will feature a robust system for **interactive quizzes** and **self-assessments**. Students can take quizzes at the end of each module or chapter to test their knowledge and track their progress. The system will provide instant feedback, allowing students to understand their strengths and areas for improvement. The quizzes will be automatically graded, and students will be able to view detailed performance reports, which can help them identify which topics they need to revisit. Additionally, the system will include timed exams to simulate real-world testing environments, helping students prepare for academic exams.

## 5. Progress Tracking and Analytics

A key component of the **Study Resources Hub** is its **progress tracking** feature. The system will monitor students' interactions with various resources, including the courses they take, the quizzes they complete, and the materials they access. This data will be used to generate a **personalized learning dashboard** where students can track their academic journey in real-time. The dashboard will display performance metrics such as quiz scores, completion rates, and overall progress in each subject. This feature will not only help students stay motivated by showing their progress but also allow them to set goals and milestones for their learning.

## 6. User Profile and Account Management

The **Study Resources Hub** will feature a **personalized user profile** where students can manage their account information, preferences, and learning goals. The profile will store details such as the subjects the student is currently studying, their progress in various courses, their quiz scores, and any completed courses. Additionally, students will be able to customize the platform's interface to suit their preferences, such as selecting a preferred language or changing the theme of the platform. This personalization of the user experience ensures that the platform is not only efficient but also intuitive and engaging for each user.

## 7. Seamless Device Accessibility

To ensure that students have access to their resources wherever they go, the **Study Resources Hub** will be designed to be fully **responsive** across different devices. Whether a student is using a desktop computer, tablet, or smartphone, the platform will adapt to the screen size and provide a consistent experience. This cross-device accessibility makes it easier for students to study on the go, whether they are at home, in class, or traveling.

## 8. Secure Payment Gateway

For premium services such as personalized tutoring or access to exclusive materials, the system will include a **secure payment gateway**. This feature will allow students to make payments for services and resources directly through the platform. The payment process will be fully encrypted to ensure that users' financial information remains safe. The system will support various payment methods, including credit cards, debit cards, and online payment systems, offering convenience for students worldwide.

## 9. Scalability and Future Enhancements

The proposed system is designed to be scalable, with the potential for adding new features and expanding the platform's offerings. Future enhancements may include the integration of AI-powered **personalized learning paths**, the addition of more interactive features like gamification elements, and the introduction of **mobile applications** for iOS and Android devices. As the needs of students evolve, the platform will be able to incorporate new technologies and expand its services to meet these demands.

The Study Resources Hub is a comprehensive solution that addresses the many challenges faced by students in today's fragmented educational landscape. By consolidating various study materials, tutoring services, quizzes, and progress tracking into a single, intuitive platform, the system makes learning more accessible, efficient, and personalized. The integration of expert guidance, personalized recommendations, and real-time analytics ensures that students have all the tools they need to succeed in their studies. With its scalable architecture and focus on user experience, the Study Resources Hub is poised to become an indispensable tool for students and educators worldwide.

# SOFTWARE REQUIREMENTS

## TECHNICAL REQUIREMENTS:

- **HTML**
- **CSS**
- **JavaScript**

## HARDWARE REQUIREMENTS:

The **Study Resources Hub** platform will require certain hardware components to ensure smooth operation, efficient data processing, and secure storage. Below are the hardware requirements for both development and deployment:

**Server:** You will need a reliable server with sufficient memory, storage, and processing power to handle the platform's workload efficiently.

**Database Server:** A database server is essential to store and manage critical data, such as disease symptoms, medicines, specialist details, and user information. It should have adequate storage, memory, and robust performance to ensure quick data retrieval and secure storage.

**Network Infrastructure:** Reliable networking equipment, including routers and switches, along with a high-speed internet connection, is essential to ensure smooth communication between various components of the system

# ELEMENTS USED IN THE PROJECT

## I. User Interface (UI):

- Built with **HTML**, **CSS**, and **JavaScript**.
- **Bootstrap** is used for responsiveness and mobile-friendly layouts.
- **Icons**: FontAwesome and Remix Icon for visual appeal.
- **Fonts**: Google Fonts (like DM Sans) for clear text presentation.

## II. Content Management:

- **Database**: MySQL to store user profiles, quizzes, and materials.
- Organized categories for easy navigation of study materials.

## III. Tutor Directory:

- Allows students to book sessions with tutors and view their expertise.
- **Real-Time Chat**: Enabled using WebRTC or similar technologies.

## IV. Security Features:

- **Login System**: Secure authentication using JSON Web Tokens (JWT).
- **SSL Encryption**: Protects user data during transmission.

## V. Quizzes and Progress Tracking:

- Interactive quizzes with instant feedback built with **JavaScript**.
- Dashboard for tracking performance and showing user progress.

## VI. Payment Integration:

- Payment gateways like **PayPal** or **Stripe** for secure transactions.

## VII. Hosting:

- **Cloud Hosting**: AWS or DigitalOcean for scalability.
- **Storage**: Amazon S3 or similar for large files like videos.

# IMPLEMENTATION

## CODE :

```
<!doctype html>
<html class="no-js" lang="zxx">

<head>
  <meta charset="utf-8">
  <meta http-equiv="x-ua-compatible" content="ie=edge">
  <title>Courses | Education</title>
  <meta name="description" content="">
  <meta name="viewport" content="width=device-width, initial-scale=1">
  <link rel="manifest" href="site.webmanifest">
  <link rel="shortcut icon" type="image/x-icon" href="assets/img/favicon.ico">
  <link rel="stylesheet" href="assets/css/bootstrap.min.css">
  <link rel="stylesheet" href="assets/css/owl.carousel.min.css">
  <link rel="stylesheet" href="assets/css/slicknav.css">
  <link rel="stylesheet" href="assets/css/flaticon.css">
  <link rel="stylesheet" href="assets/css/progressbar_barfiller.css">
  <link rel="stylesheet" href="assets/css/gijgo.css">
  <link rel="stylesheet" href="assets/css/animate.min.css">
  <link rel="stylesheet" href="assets/css/animated-headline.css">
  <link rel="stylesheet" href="assets/css/magnific-popup.css">
  <link rel="stylesheet" href="assets/css/fontawesome-all.min.css">
  <link rel="stylesheet" href="assets/css/themify-icons.css">
  <link rel="stylesheet" href="assets/css/slick.css">
  <link rel="stylesheet" href="assets/css/nice-select.css">
  <link rel="stylesheet" href="assets/css/style.css">
</head>
<body>
  <!-- ? Preloader Start -->
  <div id="preloader-active">
    <div class="preloader d-flex align-items-center justify-content-center">
      <div class="preloader-inner position-relative">
        <div class="preloader-circle"></div>
        <div class="preloader-img pere-text">
          
        </div>
      </div>
    </div>
  </div>
  <!-- Preloader Start -->
  <header>
    <!-- Header Start -->
    <div class="header-area header-transparent">
      <div class="main-header ">
        <div class="header-bottom header-sticky">
          <div class="container-fluid">
            <div class="row align-items-center">
              <!-- Logo -->
              <div class="col-xl-2 col-lg-2">
                <div class="logo">
```

```

        <a href="index.html"></a>
    </div>
</div>
<div class="col-xl-10 col-lg-10">
    <div class="menu-wrapper d-flex align-items-center justify-content-end">
        <!-- Main-menu -->
        <div class="main-menu d-none d-lg-block">
            <nav>
                <ul id="navigation">
                    <li class="active"><a href="index.html">Home</a></li>
                    <li><a href="courses.html">Subjects</a></li>
                    <li><a href="about.html">About</a></li>
                    <li><a href="#">Exams</a>
                        <ul class="submenu">
                            <li><a href="exam_list.html">Exams</a></li>
                            <!-- Replacing "Blog" -->
                            <li><a href="previous_year_questions.html">Previous Year
                                Questions</a></li> <!-- Replacing "Blog Details" -->
                            <li><a href="syllabus.html">Syllabus</a></li>
                            <!-- Replacing "Element" -->
                        </ul>
                    </li>
                    <li><a href="contact.html">Contact</a></li>
                    <li><a href="cart.html">My Cart</a></li>
                    <!-- Button -->
                    <li class="button-header margin-left "><a href="#" class="btn">Join</a>
                    </li>
                    <li class="button-header"><a href="login.html" class="btn btn3">Log
                        in</a></li>
                </ul>
            </nav>
        </div>
    </div>
</div>
<!-- Mobile Menu -->
<div class="col-12">
    <div class="mobile_menu d-block d-lg-none"></div>
</div>
</div>
</div>
</div>
<!-- Header End -->
</header>
<main>
    <!--? slider Area Start-->
    <section class="slider-area ">
        <div class="slider-active">
            <!-- Single Slider -->
            <div class="single-slider slider-height d-flex align-items-center">
                <div class="container">
                    <div class="row">
                        <div class="col-xl-6 col-lg-7 col-md-12">
                            <div class="hero__caption">
                                <h1 data-animation="fadeInLeft" data-delay="0.2s">Study Resources<br> Hub
                                <p data-animation="fadeInLeft" data-delay="0.4s">Find The Best Study Resources

```

```

        For Your Learning Needs</p>
        <a href="#" class="btn hero-btn" data-animation="fadeInLeft"
          data-delay="0.7s">Join for Free</a>
      </div>
    </div>
  </div>
</div>
</div>
</div>
</div>
</section>
<!-- ? services-area -->
<div class="services-area">
  <div class="container">
    <div class="row justify-content-sm-center">
      <!-- First feature: Study Materials -->
      <div class="col-lg-4 col-md-6 col-sm-8">
        <div class="single-services mb-30">
          <div class="features-icon">
            
          </div>
          <div class="features-caption">
            <h3>1000+ Study Materials</h3>
            <p>Access a wide variety of study materials across multiple subjects.</p>
          </div>
        </div>
      </div>
      <!-- Second feature: Expert Tutors -->
      <div class="col-lg-4 col-md-6 col-sm-8">
        <div class="single-services mb-30">
          <div class="features-icon">
            
          </div>
          <div class="features-caption">
            <h3>Expert Tutors</h3>
            <p>Get guidance from experienced tutors in various fields of study.</p>
          </div>
        </div>
      </div>
      <!-- Third feature: Lifetime Access -->
      <div class="col-lg-4 col-md-6 col-sm-8">
        <div class="single-services mb-30">
          <div class="features-icon">
            
          </div>
          <div class="features-caption">
            <h3>Lifetime Access</h3>
            <p>Enjoy unlimited access to resources, whenever you need them.</p>
          </div>
        </div>
      </div>
    </div>
  </div>
</div>
<!-- Courses area start -->
<!-- footer-bottom area -->
<div class="footer-bottom-area">

```



```

<div class="container">
  <div class="footer-border">
    <div class="row d-flex align-items-center">
      <div class="col-xl-12 ">
        <div class="footer-copy-right text-center">
          <p>
            Copyright &copy;
            <script>document.write(new Date().getFullYear());</script> All rights reserved
          </p>
        </div>
      </div>
    </div>
  </div>
</div>
<!-- Footer End-->
</div>
</footer>
<!-- Scroll Up -->
<div id="back-top">
  <a title="Go to Top" href="#"> <i class="fas fa-level-up-alt"></i></a>
</div>
<!-- JS here -->
<script src="./assets/js/vendor/modernizr-3.5.0.min.js"></script>
<!-- JQuery, Popper, Bootstrap -->
<script src="./assets/js/vendor/jquery-1.12.4.min.js"></script>
<script src="./assets/js/popper.min.js"></script>
<script src="./assets/js/bootstrap.min.js"></script>
<!-- JQuery Mobile Menu -->
<script src="./assets/js/jquery.slicknav.min.js"></script>

<!-- JQuery Slick , Owl-Carousel Plugins -->
<script src="./assets/js/owl.carousel.min.js"></script>
<script src="./assets/js/slick.min.js"></script>
<!-- One Page, Animated-HeadLin -->
<script src="./assets/js/wow.min.js"></script>
<script src="./assets/js/animated.headline.js"></script>
<script src="./assets/js/jquery.magnific-popup.js"></script>

<!-- Date Picker -->
<script src="./assets/js/gijgo.min.js"></script>
<!-- Nice-select, sticky -->
<script src="./assets/js/jquery.nice-select.min.js"></script>
<script src="./assets/js/jquery.sticky.js"></script>
<!-- Progress -->
<script src="./assets/js/jquery.barfiller.js"></script>

<!-- counter , waypoint,Hover Direction -->
<script src="./assets/js/jquery.counterup.min.js"></script>
<script src="./assets/js/waypoints.min.js"></script>
<script src="./assets/js/jquery.countdown.min.js"></script>
<script src="./assets/js/hover-direction-snake.min.js"></script>


<!-- contact js -->
<script src="./assets/js/contact.js"></script>
<script src="./assets/js/jquery.form.js"></script>
<script src="./assets/js/jquery.validate.min.js"></script>

```

```
<script src="/assets/js/mail-script.js"></script>
<script src="/assets/js/jquery.ajaxchimp.min.js"></script>

<!-- JQuery Plugins, main JQuery -->
<script src="/assets/js/plugins.js"></script>
<script src="/assets/js/main.js"></script>
<script>
    function addToCart(id, name, price, image) {
        let cart = JSON.parse(localStorage.getItem('cart')) || [];
        const existingItem = cart.find(item => item.id === id);
        if (existingItem) {
            existingItem.quantity += 1;
        } else {
            cart.push({ id, name, price, image, quantity: 1 });
        }
        localStorage.setItem('cart', JSON.stringify(cart));
        alert("Added to cart!");
    }
</script>
</body>
</html>
```


# DESIGN


 Study Resources Hub


[Home](#) [Subjects](#) [About](#) [Exams](#) [Contact](#) [My Cart](#) [Join](#) [Log In](#)


# Study Resources Hub

Find The Best Study Resources For Your Learning Needs

[Join For Free](#)

**1000+ Study Materials**  
Access a wide variety of study materials across multiple subjects.

**Expert Tutors**  
Get guidance from experienced tutors in various fields of study.

**Lifetime Access**  
Enjoy unlimited access to resources, whenever you need them.

## Our Featured Academic Courses



Computer Science

### Data Structures and Algorithms

Price: \$199

[Add To Cart](#)

Full Stack Development

### MERN Stack Development

Price: \$249

[Add To Cart](#)

Information Security

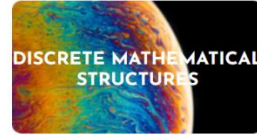


### Cybersecurity Fundamentals

Price: \$175

[Add To Cart](#)

# Explore Top Subjects

Our top subjects provide a solid foundation and specialized knowledge across various fields. Dive into these subjects to accelerate your learning journey.



## Study Resources Hub

Find the Best Study Resources for Your Learning Needs



## Resources

- E-books
- Video Lectures
- Practice Tests
- Study Guides
- Tutoring Services

## Support

- FAQs
- Contact Us
- Feedback
- Technical Support
- User Guides

## About Us

- Our Mission
- Our Team
- Blog
- Careers
- Privacy Policy

Copyright © 2024 All rights reserved



## CONCLUSION

The **Study Resources Hub** successfully addresses the challenges faced by students and educators in accessing and utilizing educational materials. By integrating diverse resources such as e-books, video lectures, quizzes, and tutoring services into a single, user-friendly platform, the project streamlines the learning process and enhances efficiency. The platform's features, including subject exploration, progress tracking, and personalized recommendations, ensure a tailored learning experience for every user.

The use of modern web technologies, a responsive design, and secure systems further makes the platform reliable and accessible across devices. It empowers students to manage their academic progress effectively while enabling educators to provide better guidance. The inclusion of interactive quizzes and expert tutors fosters an engaging and collaborative learning environment.

Overall, the Study Resources Hub bridges the gap between fragmented educational resources and personalized learning needs. Its scalability and adaptability position it as a future-ready solution for evolving educational requirements, making it a valuable tool for students and educators alike. This project sets a solid foundation for further innovations, such as AI-driven learning paths and mobile app integration, ensuring its relevance in the ever-changing educational landscape.