



Filter Panel

Clear Filter



2021

High

Tier 1

2022

Medium

Tier 2

2023

2024

Small

Tier 3

Total_Sales

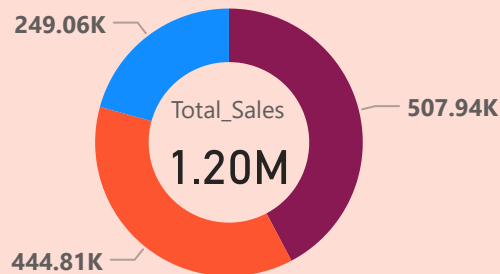
Avg_Sales

Total_Order

Avg_Rating

Total_Sales by Shop Size

Shop Size ● Medium ● Small ● High



Total_Sales

1.20M



Avg_Sales

141.01



Total_Order

9K

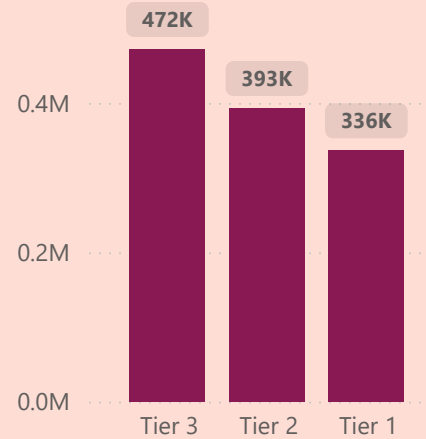


Avg_Rating

3.92

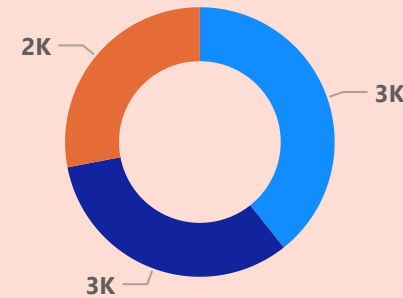


Total_Sales by City Type



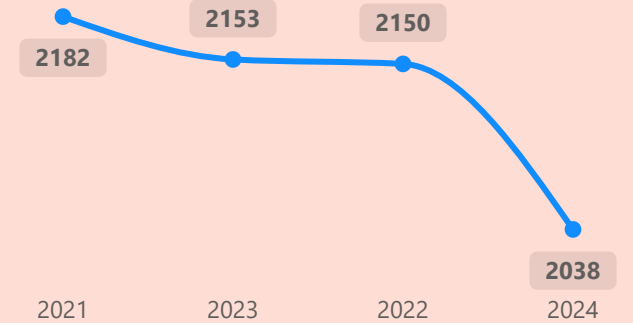
Total_Order by City Type

Sho... ● Tier 3 ● Tier 2 ● Tier 1



Shop Type	Total_Sales	Avg_Sales	Total_Order	Avg_Rating
Supermarket Type3	130714.67	139.80	935	3.91
Supermarket Type2	131487.78	141.69	928	3.93
Supermarket Type1	787669.89	141.24	5577	3.92
Grocery Store	151939.15	140.29	1083	3.93
Total	1201811.49	141.01	8523	3.92

Shops Opening Year wise



Total_Sales by Category

