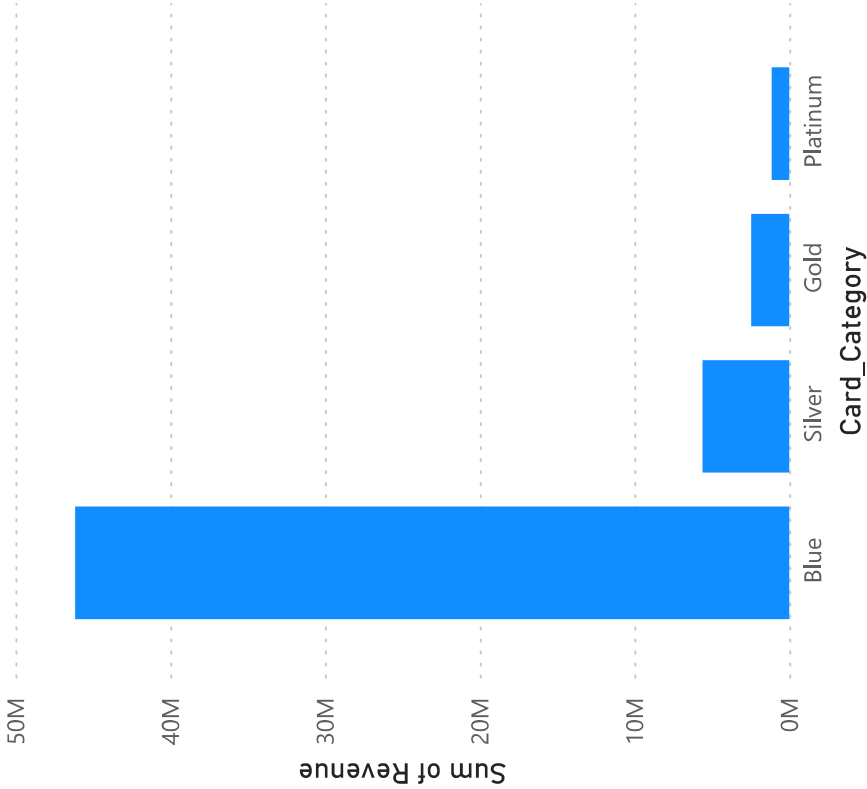


Sum of Revenue by Card_Category



Week_Num2	Previes_week_revenue	Current_week_revenue	wow_revenue
52	1070439	933,134.43	-12.8%
51	1078915	1,070,439.10	-0.8%
50	1131281	1,078,915.24	-4.6%
49	2108686	1,131,280.79	-46.4%
48	1,017,120	1,100,000.00	10.14%

Credit Card Transaction Report

Q4

Q3

Q2

Q1

Blue

Sil...

55M

Sum of Revenue

45M

Sum of Total_Tra...

7.84M


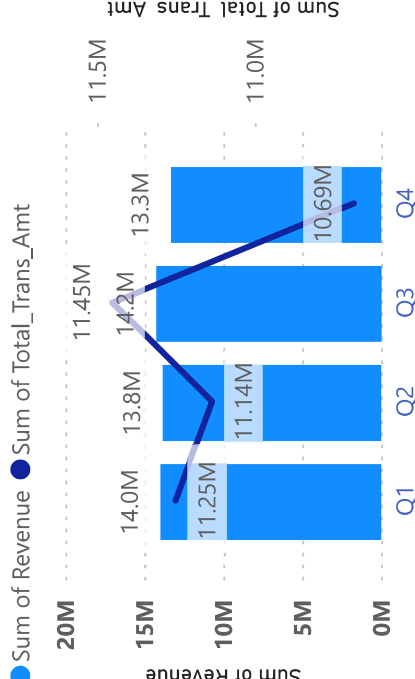
Sum of Interest_E...

656K

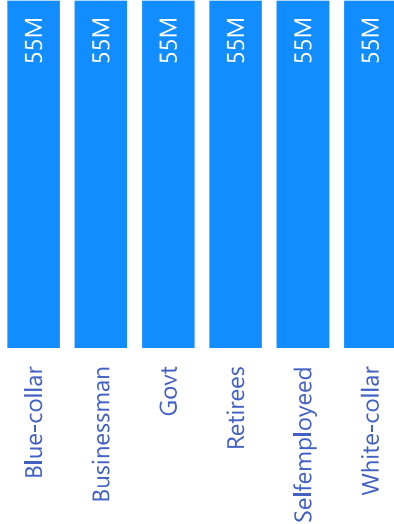
Sum of Total_Tra...

Card_Category	Sum of Revenue	Sum of Total_Trans_Amt	Sum of Interest_Earned
Platinum	1135608	953314	161,629.05
Gold	2454072	2024078	373,784.16
Silver	5586332	4586746	812,081.28
Blue	46139398	36957875	6,495,887.74
Total	55315410	44522013	7,843,382.23

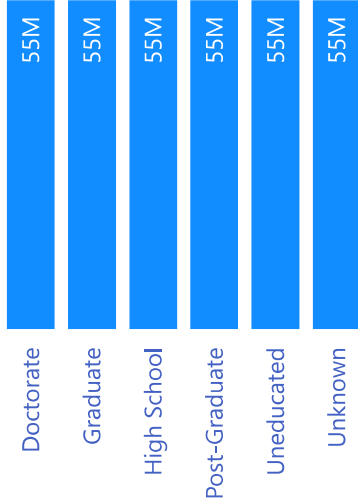
Sum of Revenue and Sum of Total_Trans_Amt by Qtr



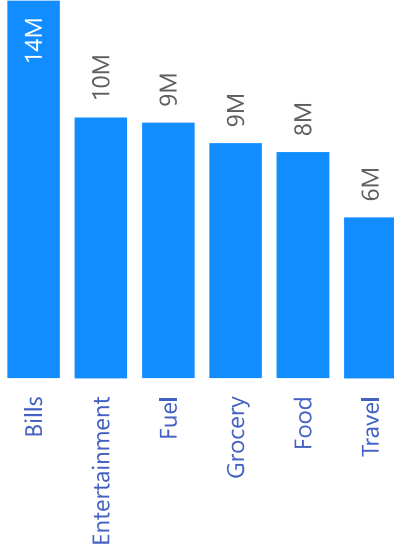
Sum of Revenue by Customer_Job



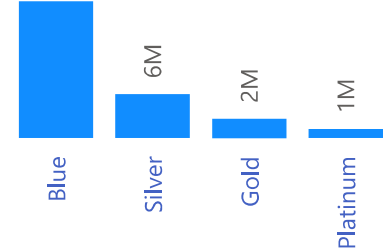
Sum of Revenue by Education_Level



Sum of Revenue by Exp Type



Sum of Revenue



Credit Card Customer Report

Q4

Q3

Q2

Q1



55M

Sum of Revenue

12M

Sum of Income

7.84M

Sum of Interest_E...

3.49

Average of Cust_...

Customer_Job	Sum of Revenue	Sum of Interest_Earned	Sum of Income
Blue-collar	55315410	7,843,382.23	1254753
Businessman	55315410	7,843,382.23	3390512
Govt	55315410	7,843,382.23	2060738
Retirees	55315410	7,843,382.23	944278
Selfemployeed	55315410	7,843,382.23	2346643
Total	55315410	7,843,382.23	11685344

