

Sum of Sales

391.05K

Sum of Discount

196.71

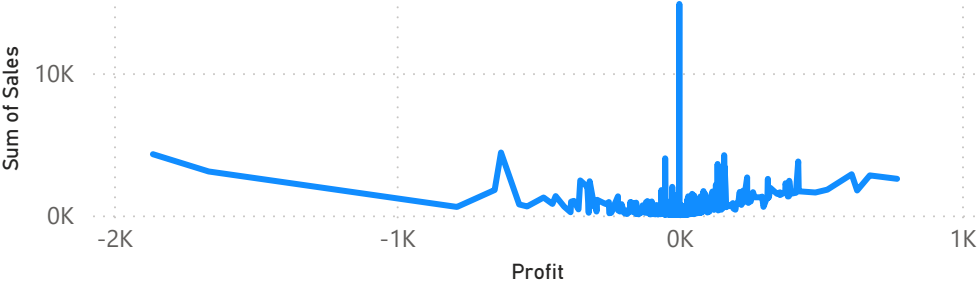
Sum of Profit

6.99K

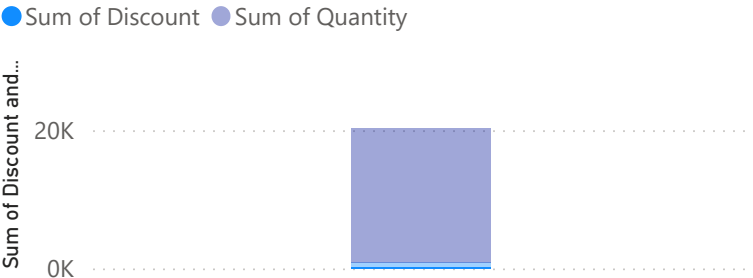
Segment, Region, Category

- ▼ ☒ Consumer
- ▼ ☐ Corporate
- ▼ ☐ Home Office

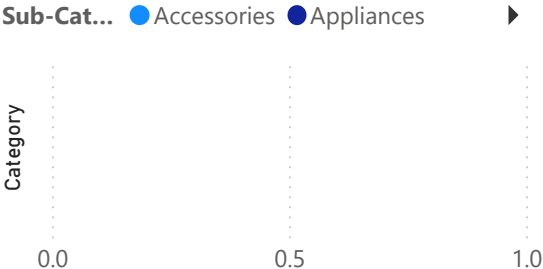
Sum of Sales by Profit



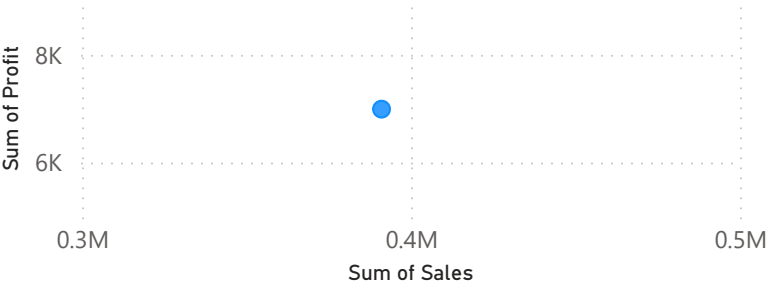
Sum of Discount and Sum of Quantity



Category and Sub-Category



Sum of Sales and Sum of Profit by Category



Category	Central	East	South	West	Total
<div>+ Furniture</div>	63.75	75.75	45.00	93.75	278.25
<div>+ Office Supplies</div>	82.11	98.67	56.11	110.56	347.44
<div>+ Technology</div>	54.50	69.50	38.25	75.50	237.75
Total	71.29	86.41	49.29	98.35	305.35