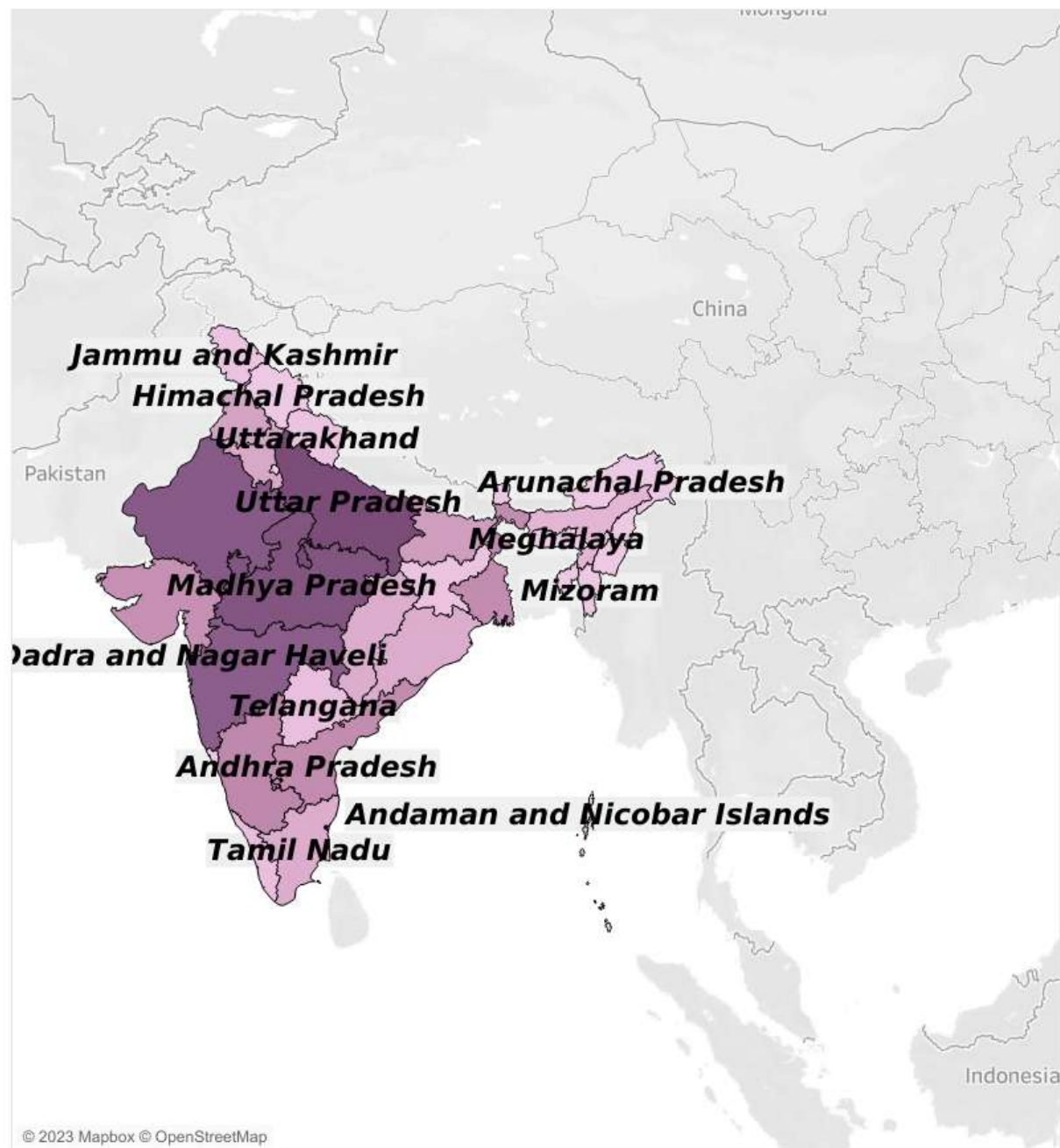


STATEWISE AGRICULTURAL LAND AREAS VS PRODUCTION

STATEWISE AGRICULTURAL LANDS

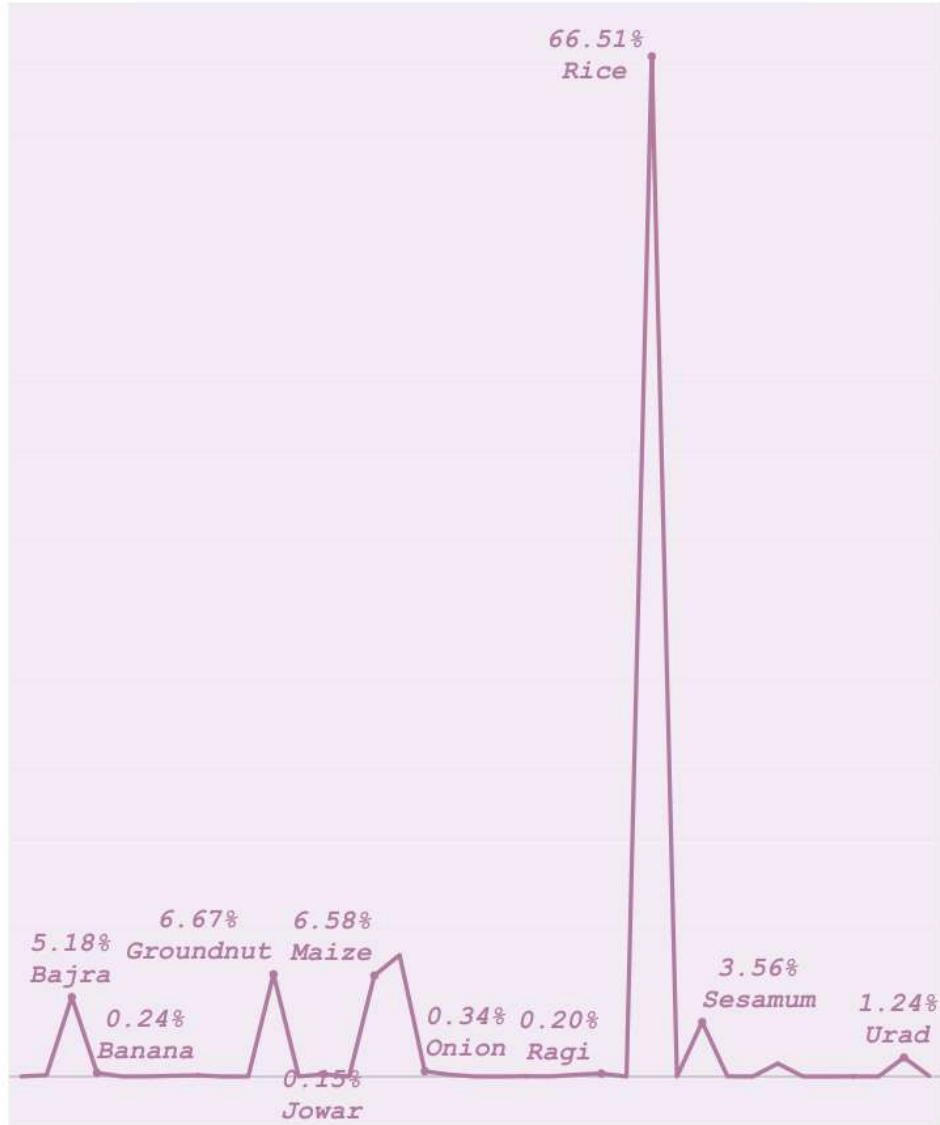


AREA -VS- PRODUCTION

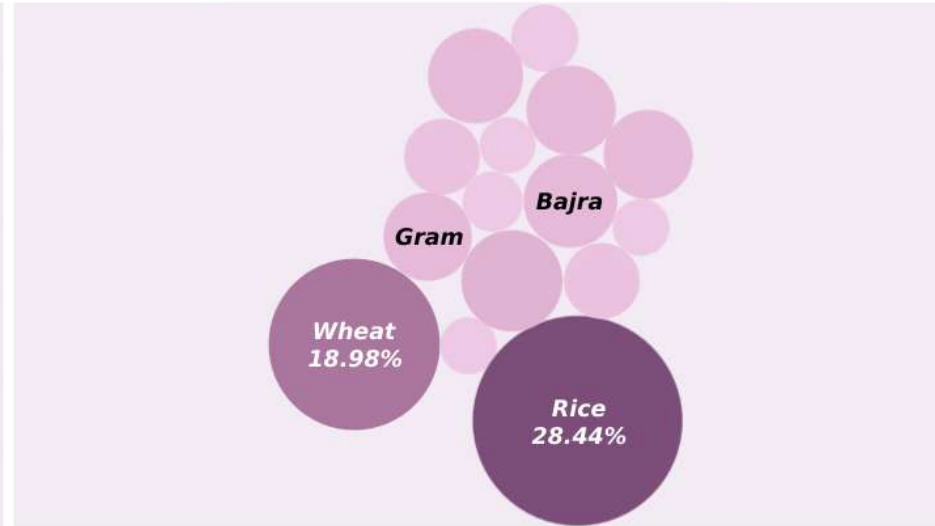
State	Area	Title	Production
Madhya Pradesh	492,087,994	Madhya Pradesh	824,851,676
Rajasthan	486,453,365	Rajasthan	589,164,332
Maharashtra	461,939,552	Maharashtra	1,878,564,918
Karnataka	257,907,399	Karnataka	63,772,797,345
Andhra Pradesh	238,925,335	Andhra Pradesh	26,076,218,605
West Bengal	237,682,265	West Bengal	8,941,179,120
Gujarat	222,434,333	Gujarat	807,581,678
Bihar	167,995,431	Bihar	544,953,533
Punjab	162,040,200	Punjab	781,551,409
Area		Title	Production

PRODUCTION IN PERCENT STATEWISE

SEASON BASED CULTIVATION AREA



CROP PLANTATION BY AREA



CROPS (PLANTATION BY COUNT)



Season
Summer

- Crop
- Null
 - Areca nut
 - Arhar/Tur
 - Bajra
 - Banana
 - Barley
 - Black pepper
 - Cardamom
 - Cashew nut
 - Castor seed
 - Coconut
 - Coriander
 - Cotton(lint)
 - Cowpea(Lobia)
 - Dry chillies
 - Dry Ginger
 - Garlic
 - Ginger
 - Gram
 - Groundnut
 - Guar seed
 - Horse-gram
 - Jowar
 - Jute
 - Khesari
 - Linseed
 - Maize
 - Masoor
 - Mesta
 - Moong(Green Gram)
 - Moth
 - Niger seed
 - Oilseeds total
 - Onion
 - Other Cereals
 - Other Kharif pulses
 - other oilseeds
 - Other Rabi pulses

SEASON WISE PRODUCTION GROWTH

YIELD BY SEASON



Crop
 Rice
 Sugarcane
 Wheat

MAJOR CROPS GROWTH YOY



SEASONWISE PRODUCTION

