

Cucumber Report

Dec 29, 2023, 6:52:52 PM

Start : Dec 29, 6:52:24.631 PM

End : Dec 29, 6:52:48.966 PM

Duration : 24.335 s

Features

Scenarios

Steps

PASSED - 1
FAILED - 0
SKIPPED - 0

PASSED - 3
FAILED - 0
SKIPPED - 0

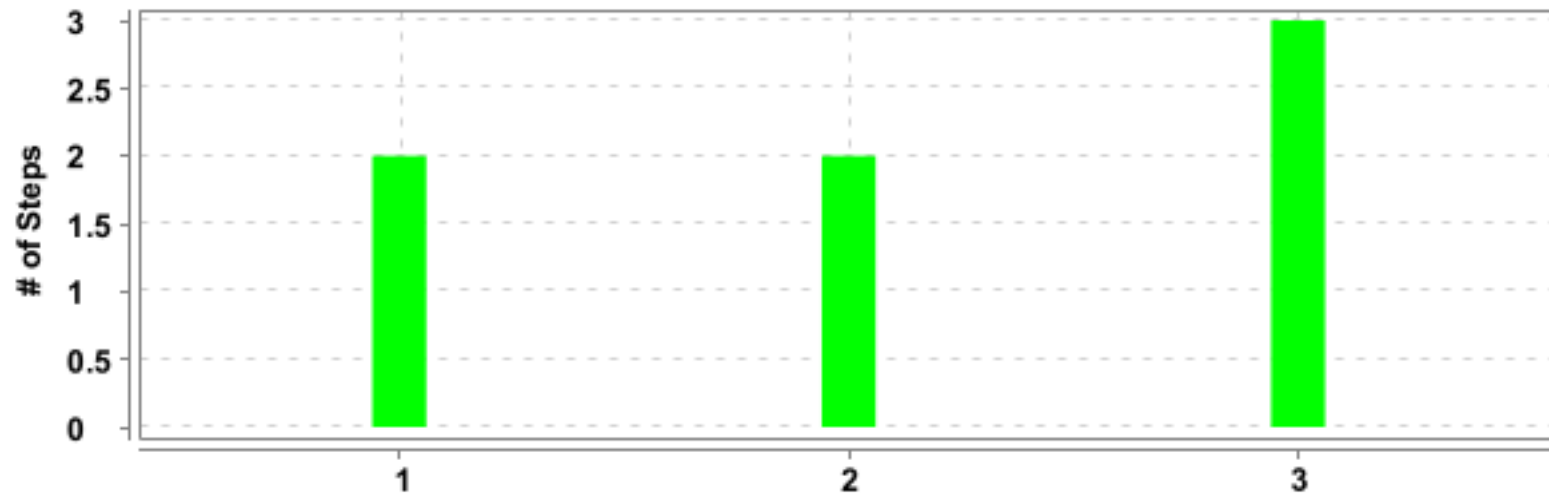
PASSED - 7
FAILED - 0
SKIPPED - 0



Feature		Scenario				Step			
Name	Duration	T	P	F	S	T	P	F	S
<u>limeroad order</u>	24.335 s	3	3	0	0	7	7	0	0





#	Feature Name	T	P	F	S	Duration
1	<u>limeroad order</u>	3	3	0	0	24.335 s





#	Feature Name	Scenario Name	T	P	F	S	Duration
1	<u>limeroad order</u>	<u>To Click shop men</u>	2	2	0	0	8.176 s
2		<u>To click men wear</u>	2	2	0	0	6.769 s
3		<u>To add cart for selected jeans</u>	3	3	0	0	9.285 s

limeroad order



PASSED	DURATION - 24.335 s	Scenarios Total - 3 Pass - 3 Fail - 0 Skip - 0		Steps Total - 7 Pass - 7 Fail - 0 Skip - 0	
/ 6:52:24.631 PM // 6:52:48.966 PM /					

To Click shop men

<div>PASSED</div> <div>DURATION - 8.176 s</div>		<div></div>	<div>Steps</div> <div>Total - 2</div> <div>Pass - 2</div> <div>Fail - 0</div> <div>Skip - 0</div>	<div></div>
<div>/ 6:52:24.681 PM // 6:52:32.857 PM /</div>				
<div>limeroad order</div>				

#	Step / Hook Details	Status	Duration
1	Given User launch the url "https://www.limeroad.com/"	PASSED	1.691 s
2	And User clicks on shop men	PASSED	6.406 s

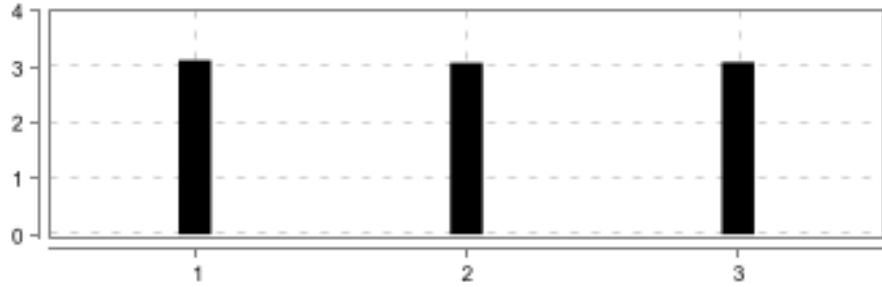

To click men wear

<div>PASSED</div> <div>DURATION - 6.769 s</div>		<div></div>	<div>Steps</div> <div>Total - 2</div> <div>Pass - 2</div> <div>Fail - 0</div> <div>Skip - 0</div>	<div></div>
<div>/ 6:52:32.883 PM // 6:52:39.652 PM /</div>				
<div>limeroad order</div>				

#	Step / Hook Details	Status	Duration
1	Given user click the men wear	PASSED	3.527 s

#	Step / Hook Details	Status	Duration
2	And user click the jeans	PASSED	3.228 s

To add cart for selected jeans

PASSED	DURATION - 9.285 s	 <p>A bar chart with three bars, each reaching the value 3 on the y-axis. The x-axis is labeled 1, 2, and 3. The y-axis ranges from 0 to 4.</p>	<div>Steps</div> <div>Total - 3</div> <div>Pass - 3</div> <div>Fail - 0</div> <div>Skip - 0</div>	 <p>A donut chart with a green ring and the number 3 in the center.</p>
/ 6:52:39.681 PM // 6:52:48.966 PM /				
limeroad order				

#	Step / Hook Details	Status	Duration
1	Given user click the any jeans	PASSED	3.121 s
2	And user select the size	PASSED	3.076 s
3	And user click the add to cart	PASSED	3.082 s