

Movie Lens



Q1.Number of
Users

6040

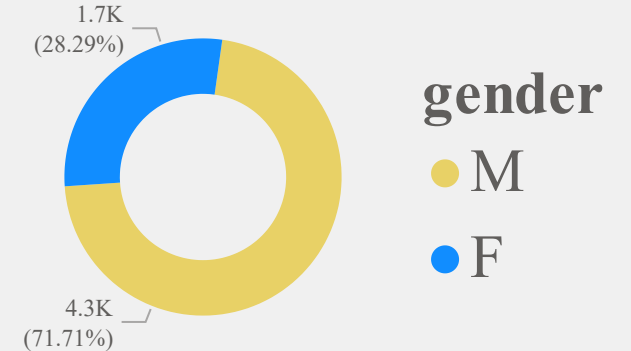
Q1.Number of
Genres

301

Q2.Number of users

3883

Q2.Count of gender



Q2.Average of rating

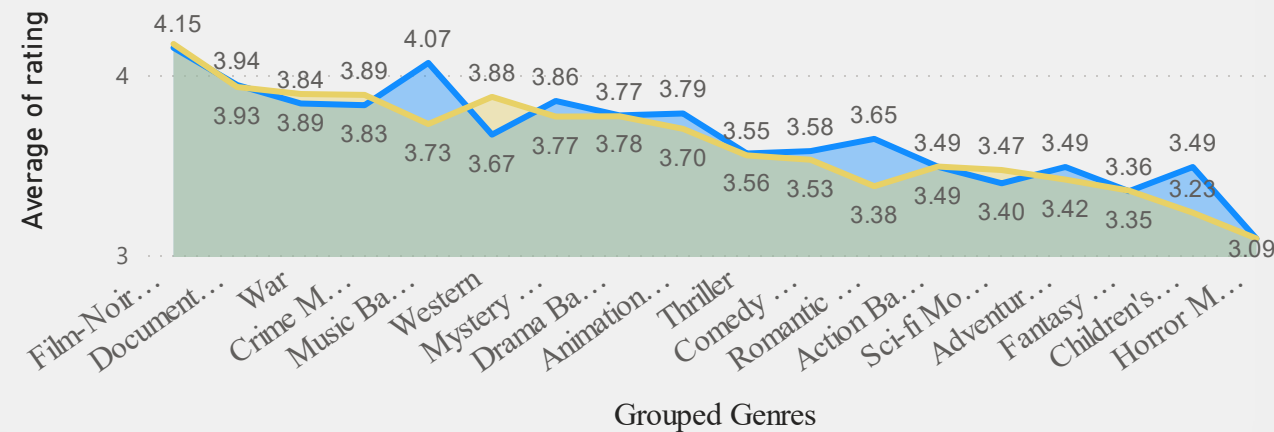


Decades

All

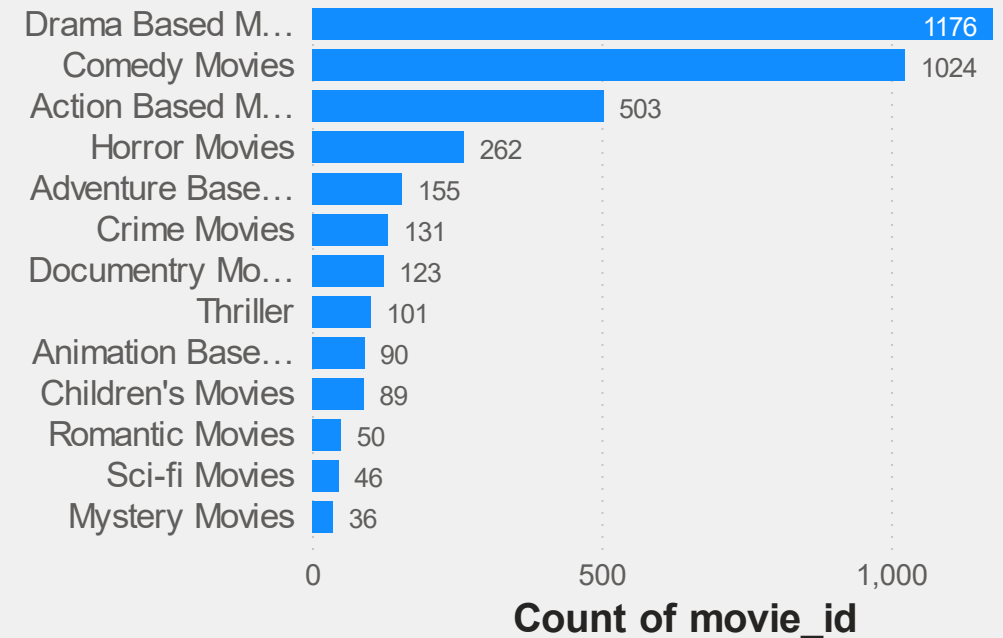
Q3.Average of rating by Grouped Genres and gender

gender ● F ● M



Q4.Distribution of movies released across Genres

Grouped Genres



Page 1

Page 2

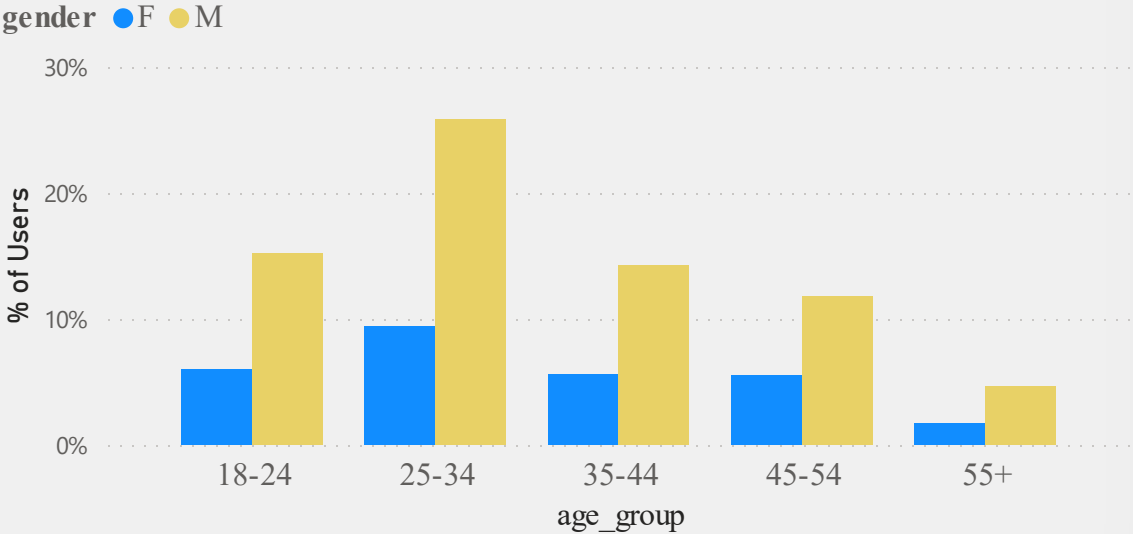
Page 3



Q6.Rating of Users Across Different Occupation and Age Groups

occupation	18-24	25-34	35-44	45-54	55+	Total
writer	3.32	3.44	3.60	3.59	3.99	3.50
unemployed	3.37	3.37	3.57	3.69	3.58	3.41
tradesman/craftsman	3.39	3.55	3.52	3.60	3.47	3.53
technician/engineer	3.60	3.61	3.56	3.73	3.50	3.61
self-employed	3.44	3.46	3.69	3.67	3.61	3.60
scientist	3.88	3.59	3.73	3.92	3.70	3.69
sales/marketing	3.49	3.59	3.76	3.85	3.29	3.62
retired			3.43	3.63	3.89	3.78
programmer	3.64	3.61	3.67	3.79	3.82	3.65
other or not specified	3.47	3.52	3.64	3.45	3.95	3.54
lawyer	3.62	3.57	3.62	3.66	4.14	3.62
Total	3.51	3.55	3.62	3.67	3.77	3.58

Q5.Distribution of Users



occupation

All

age_group

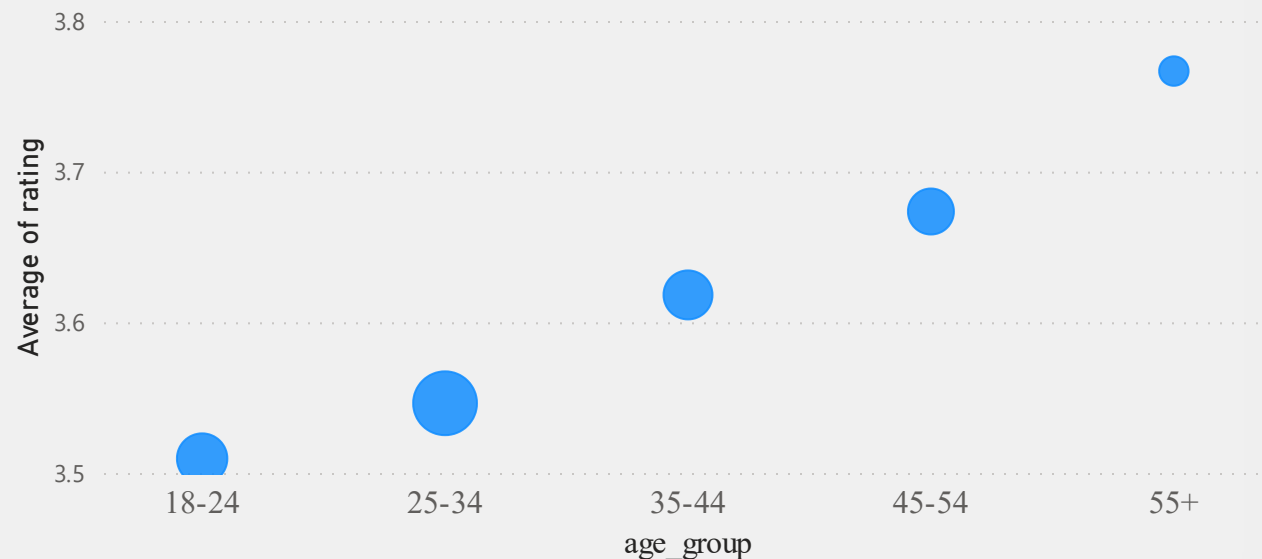
All

Q5.Users across Location

gender ● F ● M



Q8.Average of rating and Count of user_id by age_group



Decades

All

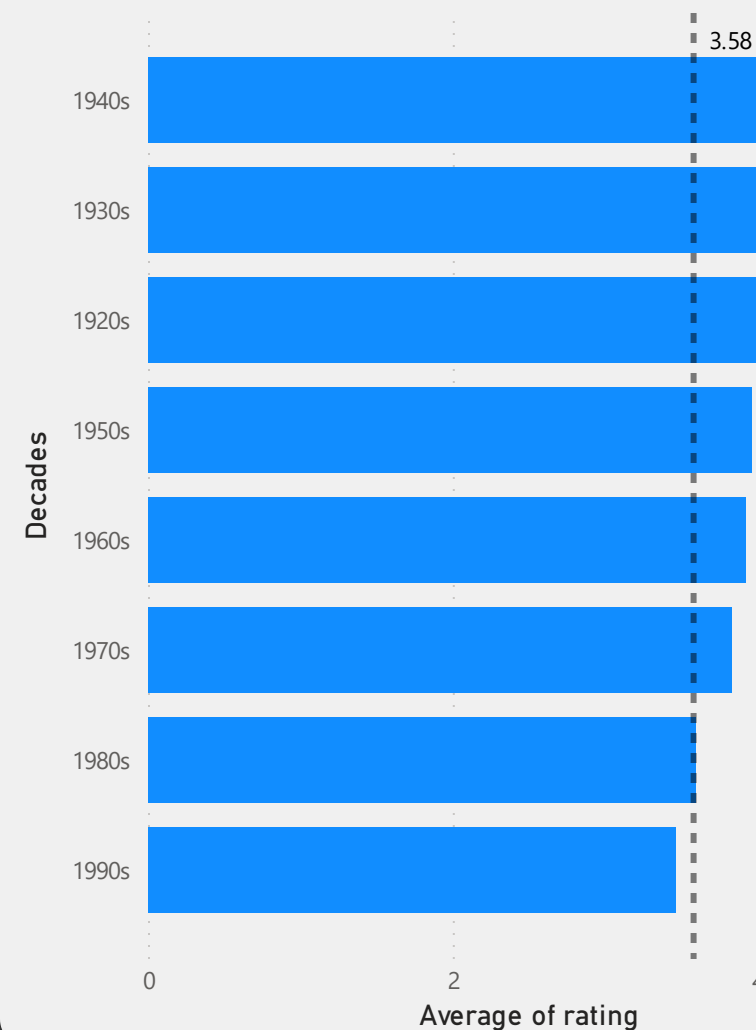
occupati...

All

age_group

All

Q8.Average of rating by Decades



Movies

Genres

Q7.Average of rating by movie_name and rating

