

SALES STATISTICS

Sales Volume

Quantity

01/01/2013

31/05/2016

City Name

All

Customer Category

All

Orders TY vs LY

23329✓

Previous Year: 21199 (+10.05%)

Quantity TY vs LY

2873250✓

Previous Year: 2672973 (+7.49%)

Sales TY vs LY

55.82M✓

Previous Year: 51.49M (+8.4%)

Customers TY vs LY

657✓

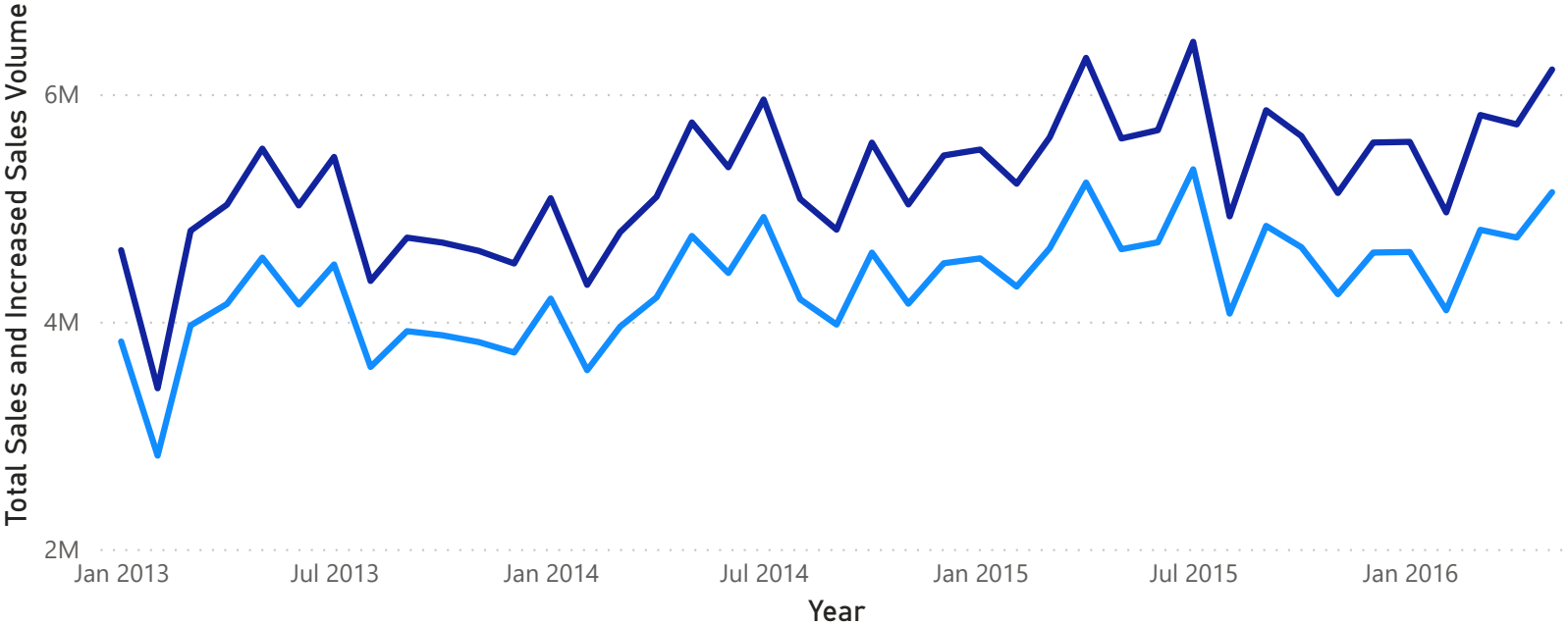
Previous Year: 640 (+2.66%)

% Quantity Increase

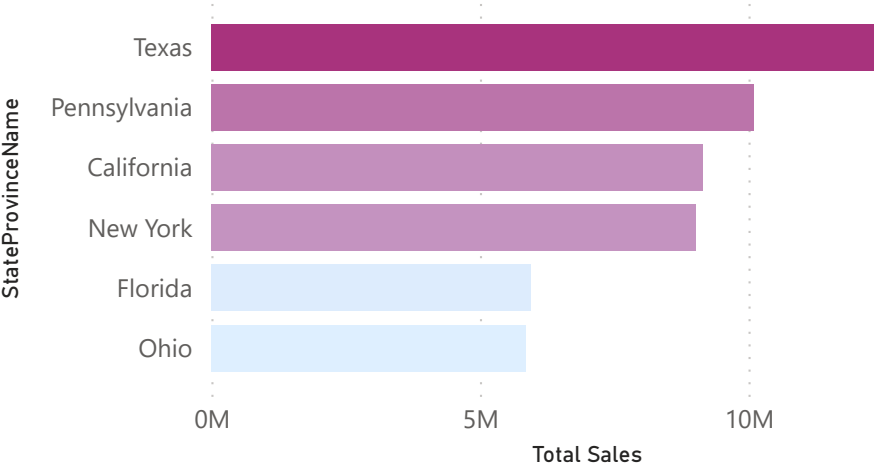
21.00%

Total Sales, Increased Sales Volume and Sales Volume Difference by Year and Month

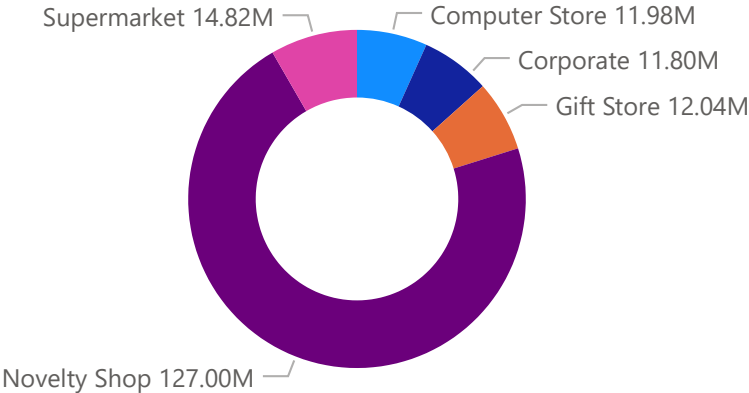
● Total Sales ● Increased Sales Volume



Total Sales by State



Total Sales by CustomerCategoryName



SALES STATISTICS

Sales Volume

Quantity

01/01/201331/05/2016

City Name

All

Customer Category

All

Orders TY vs LY

23329✓
Previous Year: 21199 (+10.05%)

Quantity TY vs LY

2873250✓
Previous Year: 2672973 (+7.49%)

Sales TY vs LY

55.82M✓
Previous Year: 51.49M (+8.4%)

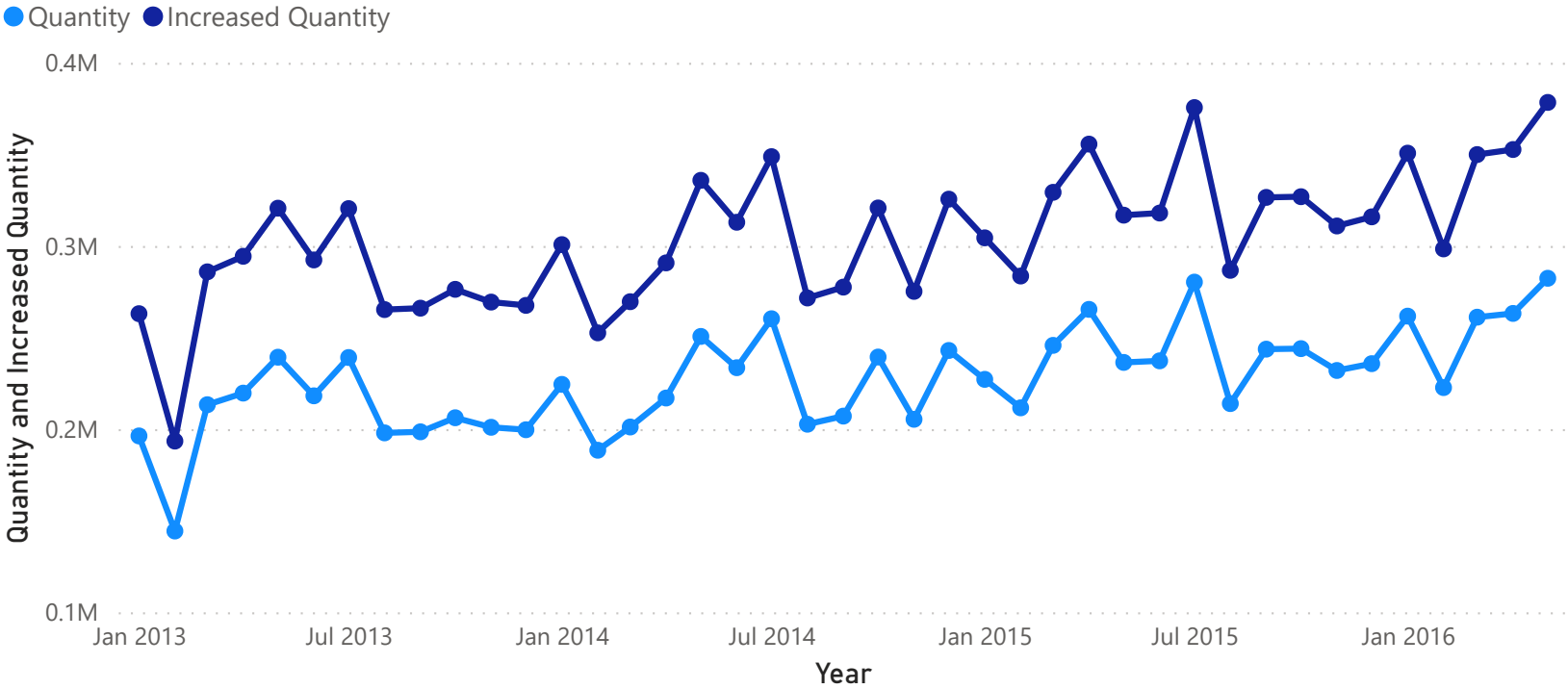
Customers TY vs LY

657✓
Previous Year: 640 (+2.66%)

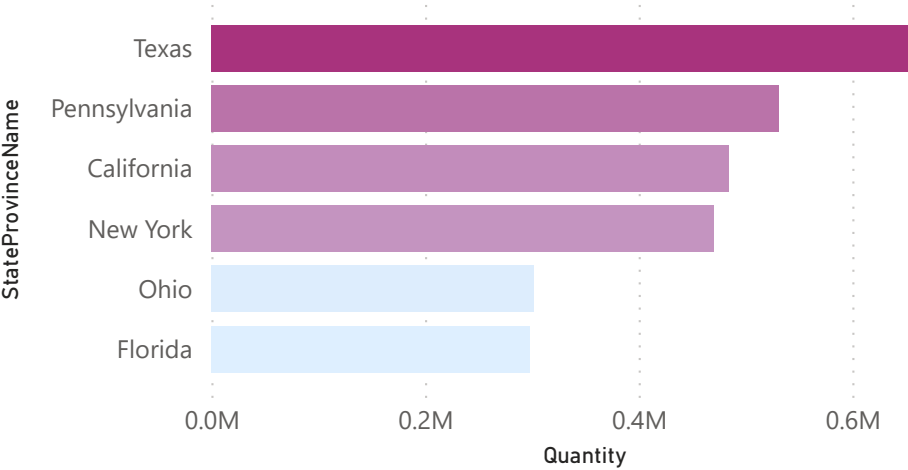
% Quantity Increase

34.00%

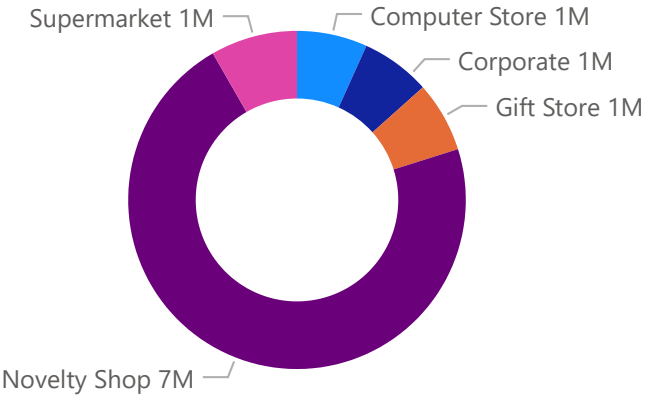
Quantity by Date



Quantity by State



Quantity by CustomerCategoryName




SALES
STATISTICS



01/01/2013

31/05/2016



City Name

All

Customer Category

All

Novelty Shop

Date	Quantity	Count of Orders	Average Unit Price	Total Sales	Sales Running Total
+ January-01-13	3,811	56	40.70	85,342.40	85,342.40
+ January-02-13	4,326	52	29.36	60,226.50	145,568.90
+ January-03-13	4,955	57	41.39	84,211.90	229,780.80
+ January-04-13	4,584	31	44.18	78,135.25	307,916.05
+ January-05-13	3,980	39	40.09	66,773.65	374,689.70
+ January-06-13					374,689.70
+ January-07-13	7,513	70	38.05	160,730.50	535,420.20
+ January-08-13	3,461	21	55.96	63,358.45	598,778.65
+ January-09-13	5,398	39	57.21	109,412.65	708,191.30
+ January-10-13	7,498	62	42.49	125,846.95	834,038.25
+ January-11-13	8,689	57	50.30	175,890.70	1,009,928.95
+ January-12-13	2,349	19	118.92	67,908.55	1,077,837.50
+ January-13-13					1,077,837.50
+ January-14-13	6,174	49	38.47	106,046.20	1,183,883.70
+ January-15-13	9,143	74	43.12	207,769.00	1,391,652.70
+ January-16-13	4,179	30	41.67	65,679.00	1,457,331.70
+ January-17-13	5,004	43	53.47	107,435.75	1,564,767.45
+ January-18-13	7,882	67	32.32	132,843.05	1,697,610.50
+ January-19-13	2,051	19	27.35	33,954.10	1,731,564.60
+ January-20-13					1,731,564.60
Total	6,662,111	52547	45.31	127,003,996.00	127,003,996.00

ORDER ID: 5+ Orders Shown

