

Superstore Analysis

Author: Harkeerat Singh

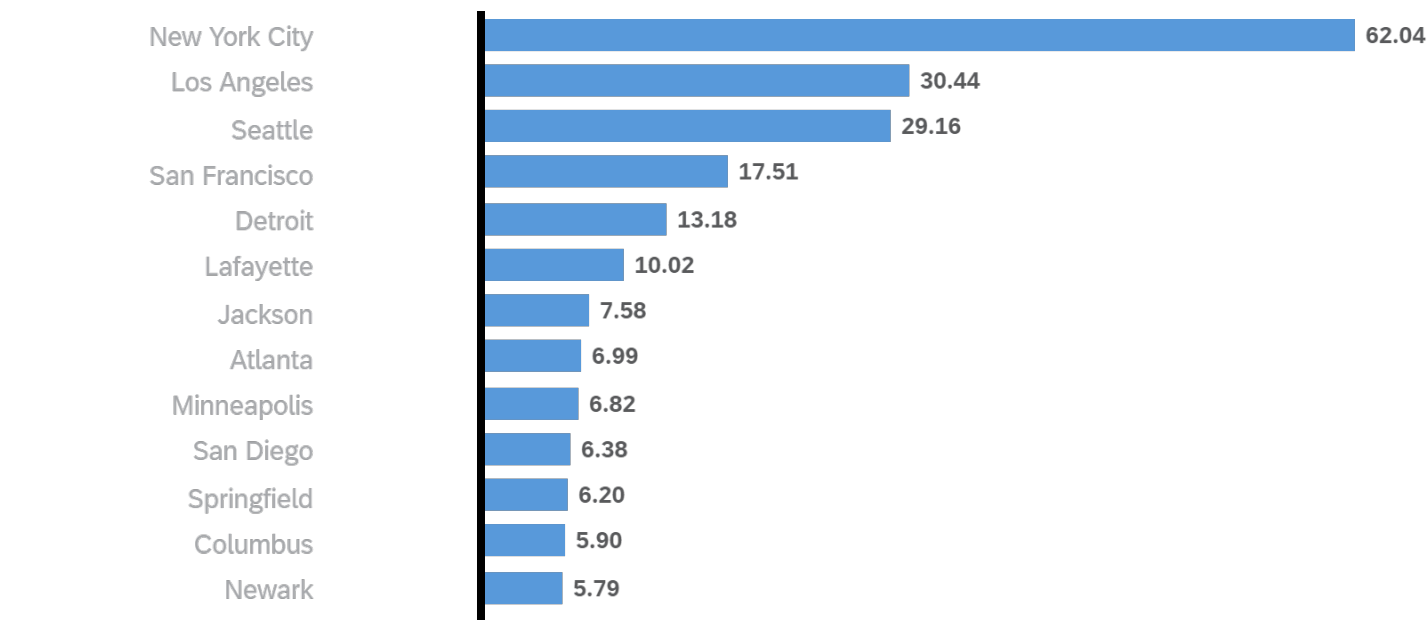
C0773564

Date Modified:

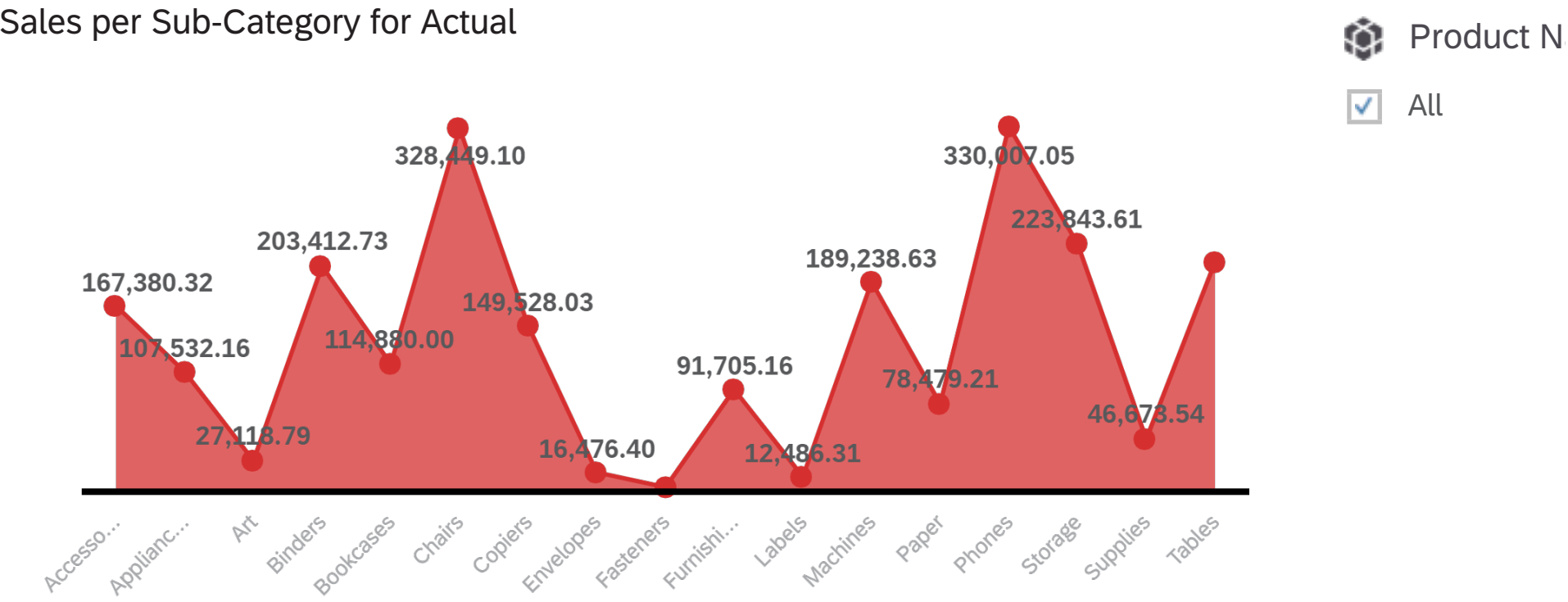
Sep 13, 2021

Profit per City for Actual

in Thousand | **Top N (AUTO)**



Sales per Sub-Category for Actual



Discount for Actual

1,561.09

Discount

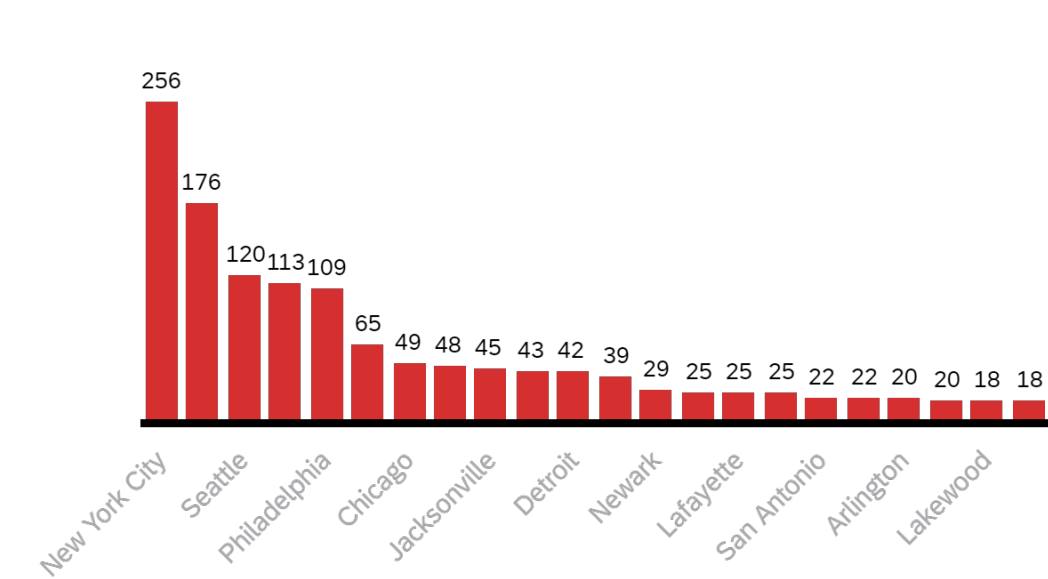
Sales for Actual

2,297,200.86

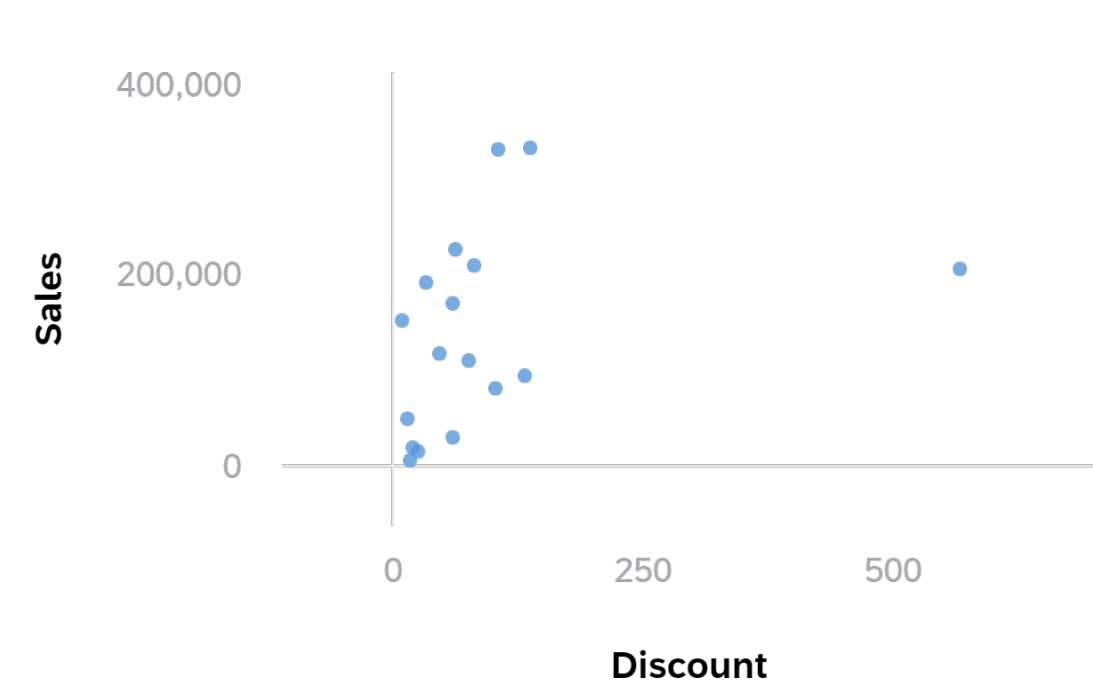
Sales

Sales per City for Actual

in Thousand | **Top N (AUTO)**



Discount, Sales per Sub-Category for Actual



Appendix

Superstore_assignment

Exported on Mon Sep 13 2021 20:20:05 GMT-0400 (Eastern Daylight Time)

https://sactrial-sacus10-6etn4jbtz0dn5vhnx1vz9oas.us10.hanacloudservices.cloud.sap/sap/fpa/ui/tenants/58fec/bo/story/95202B80A4CA5C57AD9B8B638EE3582D

Page 1

Page Filter

Model	Dimension	Value
Superstore_Assignment	Product Name	(All)

Sales per Sub-Category for Actual

Model	Dimension	Value
Superstore_Assignment	Category	Actual

Sales for Actual

Model	Dimension	Value
Superstore_Assignment	Category	Actual

Discount, Sales per Sub-Category for Actual

Model	Dimension	Value
Superstore_Assignment	Category	Actual

Discount for Actual

Model	Dimension	Value
Superstore_Assignment	Category	Actual

Sales per City for Actual

Model	Dimension	Value
Superstore_Assignment	Category	Actual

Profit per City for Actual

Model	Dimension	Value
Superstore_Assignment	Category	Actual