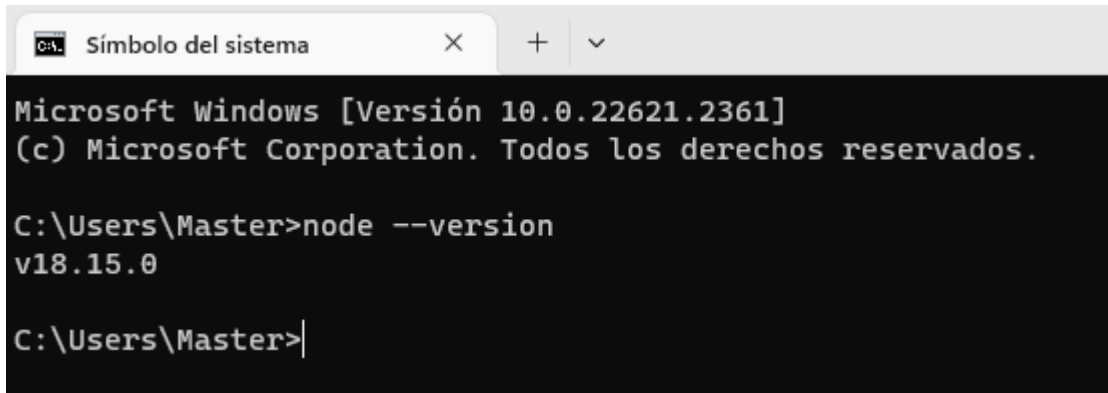


PROYECTO ALBUM DIGITAL COLECCIONABLE
(Harold Aguilar Mancilla)
PASOS DE INSTALACIÓN FRONTEND

PASO 1:

Verificar versión de node JS.



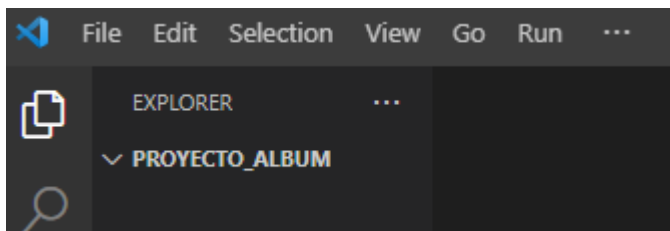
```
Microsoft Windows [Versión 10.0.22621.2361]
(c) Microsoft Corporation. Todos los derechos reservados.

C:\Users\Master>node --version
v18.15.0

C:\Users\Master>|
```

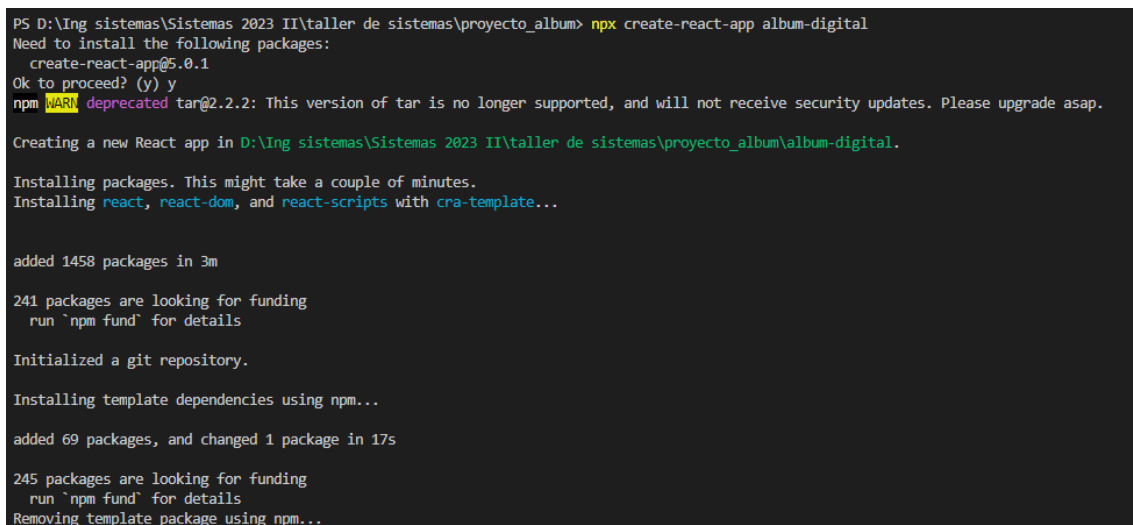
PASO 2:

Agregar carpeta de proyecto a Visual Studio Code



PASO 3:

Creación del proyecto en la terminal de visual studio con el comando:
npx create-react-app album-digital



```
PS D:\Ing sistemas\Sistemas 2023 II\taller de sistemas\proyecto_album> npx create-react-app album-digital
Need to install the following packages:
  create-react-app@5.0.1
Ok to proceed? (y) y
npm WARN deprecated tar@2.2.2: This version of tar is no longer supported, and will not receive security updates. Please upgrade asap.

Creating a new React app in D:\Ing sistemas\Sistemas 2023 II\taller de sistemas\proyecto_album\album-digital.

Installing packages. This might take a couple of minutes.
Installing react, react-dom, and react-scripts with cra-template...

added 1458 packages in 3m

241 packages are looking for funding
  run `npm fund` for details

Initialized a git repository.

Installing template dependencies using npm...

added 69 packages, and changed 1 package in 17s

245 packages are looking for funding
  run `npm fund` for details
Removing template package using npm...
```

Inside that directory, you can run several commands:

```
npm start
  Starts the development server.

npm run build
  Bundles the app into static files for production.

npm test
  Starts the test runner.

npm run eject
  Removes this tool and copies build dependencies, configuration files
  and scripts into the app directory. If you do this, you can't go back!
```

We suggest that you begin by typing:

```
cd album-digital
npm start
```

Happy hacking!

```
npm notice
npm notice New major version of npm available! 9.5.0 -> 10.1.0
npm notice Changelog: https://github.com/npm/cli/releases/tag/v10.1.0
npm notice Run npm install -g npm@10.1.0 to update!
npm notice
PS D:\Ing sistemas\Sistemas 2023 II\taller de sistemas\proyecto_album>
```

PASO 4:

Para ejecutar la pagina inicial por defecto se ejecuta el comando `npm start` en la carpeta `album-digital`:

```
PS D:\Ing sistemas\Sistemas 2023 II\taller de sistemas\proyecto_album> cd album-digital
PS D:\Ing sistemas\Sistemas 2023 II\taller de sistemas\proyecto_album\album-digital> npm start
Starting the development server...

One of your dependencies, babel-preset-react-app, is importing the
"@babel/plugin-proposal-private-property-in-object" package without
declaring it in its dependencies. This is currently working because
Compiled successfully!

You can now view album-digital in the browser.

  http://localhost:3000

Note that the development build is not optimized.
To create a production build, use npm run build.

webpack compiled successfully
```

