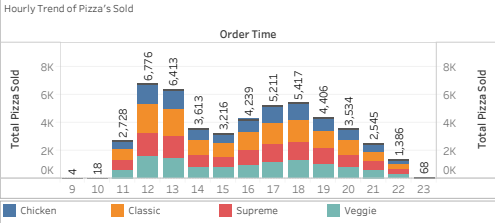
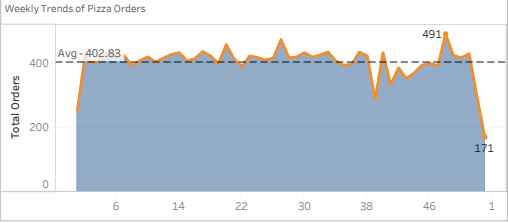
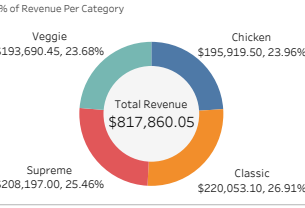
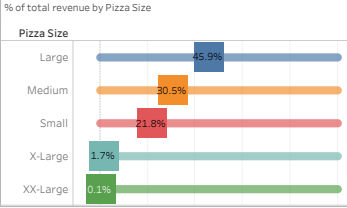
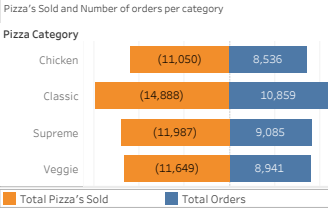


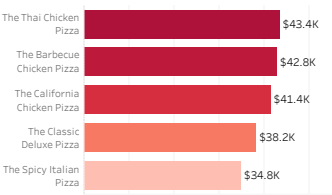
Pizza Sale's Report

Total Revenue	Avg Order Value	Total Pizza Sold	Total Orders	Avg Pizza's Per Order	Order Date
\$817.9K	\$38.3	49.6K	21.4K	2.3	1/1/2015 to 12/31/20..

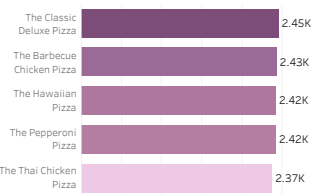


Pizza Sale's Report Top & Bottom Pizza's	Total Revenue	Avg Order Value	Total Pizza Sold	Total Orders	Avg Pizza's Per Order	Order Date
	\$817.9K	\$38.3	49.6K	21.4K	2.3	1/1/2015 to 12/31/20..

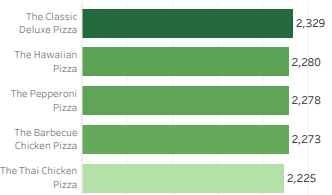
Top 5 Pizza's by revenue



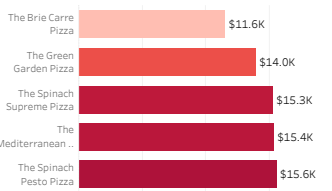
Top 5 Pizza's by quantity



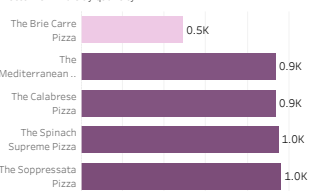
Top 5 Pizza's by Orders



Bottom 5 Pizza's by revenue



Bottom 5 Pizza's by quantity



Bottom 5 Pizza's by Orders

