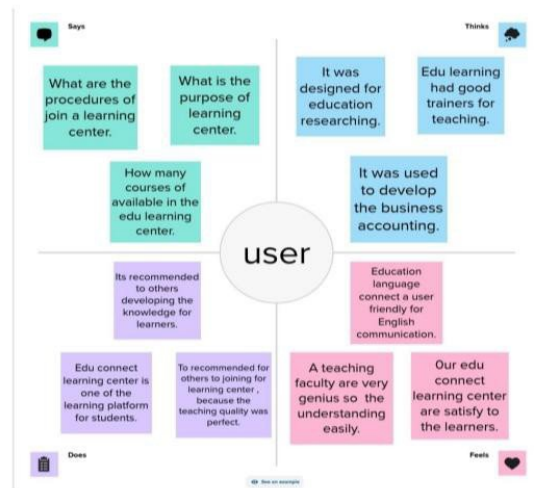


and GST calculation is complicated.

In recent days new technologies have been adopted. Here we use zoho books as a tool for creating profit & loss accounts, balance sheets and GST reports.

2.1 Empathy map

2.2 Idention & brainstorming map



3 Group ideas

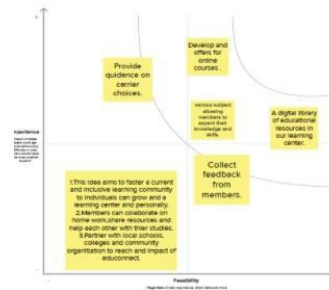
Take turns sharing your ideas while clustering similar or related notes as you go. Once all sticky notes have been grouped, give each cluster a sentence-like label. If a cluster is bigger than six sticky notes, try and see if you can break it up into smaller sub-groups.

10 minutes

- 1.This idea aims to faster a current and inclusive learning community to individuals can grow and a learning center and personally.
- 2.Members can collaborate on home work,share resources and help each other with thier studies.
- 3.Partner with local schools, colleges and community organisation to reach and impact of educonnect.

1.This idea aims to faster a current and inclusive learning community to individuals can grow and a learning center and personally.

10 minutes



4 Brainstorm

Write down any ideas that come to mind that address your problem statement.

10 minutes



Brainstorm & idea prioritization

Use this template in your own brainstorming sessions so your team can unleash their imagination and start shaping concepts even if you're not sitting in the same room.

- 10 minutes to prepare
- 1 hour to collaborate
- 2-5 people recommended



RESULTS

Output:

1. Company name creation:

We have to create a company name and details from

Experience PREMIUM plan for
14 days.

Company Name

Email Address

+91 Mobile Number

Password

India

Telangana

Your data will be in this data center.

☐ Agree to the [Terms of Service](#) and [Privacy Policy](#)

CREATE ACCOUNT

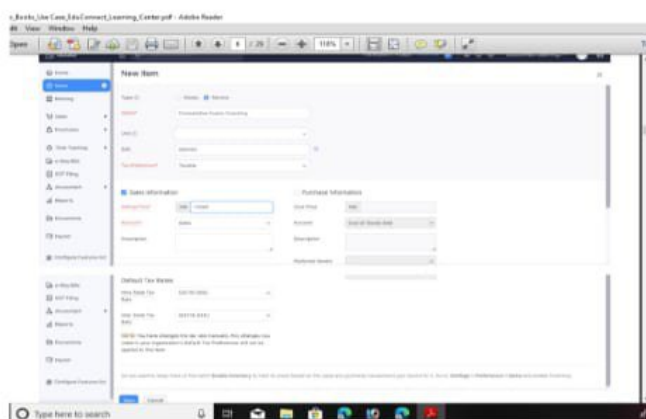
or sign in using



2.Item creation:

We have to create some items such as,

- Item names
- Units
- HSN/SAC Code of the Item (Eg: 999294)
- Sale Price
- Tax Rate



3. Vendor creation:

Now create vendor in books from navigator panel create new vendor. For example,

- Mega stationary mart.







4. purchase order:

We are creating

Experience PREMIUM plan for 14 days.

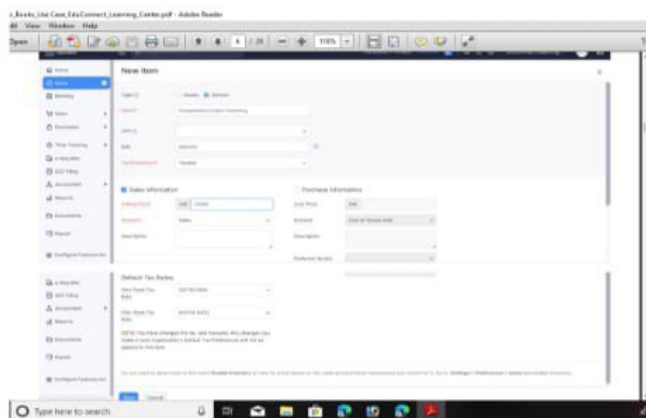
Company Name
 Email Address
 +91 Mobile Number
 Password
 India
 Telangana
☐ I agree to the [Terms of Service](#) and [Privacy Policy](#)

 or sign in using    

2. Item creation:

We have to create some items such as,

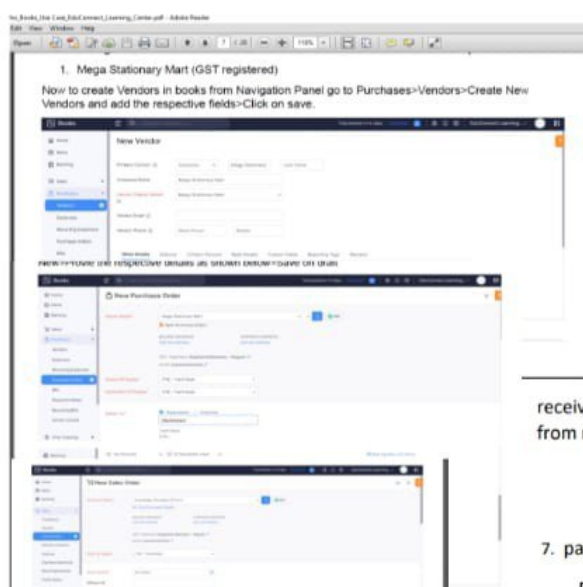
- Item names
- Untis
- HSN/SAC Code of the Item (Eg: 999294)
- Sale Price
- Tax Rate



3. Vendo. creation:

Now create vendor in books from navigator panel create new vendor. For example,

- Mega stationary mart.



4. purchase order:

We are creating new purchase order such as below

- Stationaries

5. sales order:

Educonnect learning center received below sales order from mentioned customer

7. payment to bank details:

Educonnect learning

1. Mega Stationary Mart (GST registered)

Now to create Vendors in books from Navigation Panel go to Purchases>Vendors>Create New Vendors and add the respective fields>Click on save.

4. purchase order:

We are creating new purchase order such as below

➤ Stationaries

5. sales order:

Educonnect learning center received below sales order from mentioned customer

7. payment to bank details:

Educonnect learning center has opened an account with ICICI bank, add the bank account and we have to select bank account manually and fill it.

7. profit & loss account \ balance sheet \ GST report:

Milestone 7: Bank Account

Activity 1: Adding Bank Account

EduConnect Learning Center has opened an account in ICICI Bank with A/c no 001. To add the bank account go to Banking from the navigation panel and select add bank account manually and fill the necessary fields and save.

5/9



Activity 1: Profit and Loss Statement

Activity 2: Balance Sheet

Activity 3: GST Reports

Activity 4: GST Reports

Activity 5: GST Reports

Activity 6: GST Reports

Activity 7: GST Reports

Activity 8: GST Reports

Activity 9: GST Reports

Activity 10: GST Reports

Activity 11: GST Reports

Activity 12: GST Reports

Activity 13: GST Reports

Activity 14: GST Reports

Activity 15: GST Reports

Activity 16: GST Reports

Activity 17: GST Reports

Activity 18: GST Reports

Activity 19: GST Reports

Activity 20: GST Reports

Activity 21: GST Reports

Activity 22: GST Reports

Activity 23: GST Reports

Activity 24: GST Reports

Activity 25: GST Reports

Activity 26: GST Reports

Activity 27: GST Reports

Activity 28: GST Reports

Activity 29: GST Reports

Activity 30: GST Reports

Activity 31: GST Reports

Activity 32: GST Reports

Activity 33: GST Reports

Activity 34: GST Reports

Activity 35: GST Reports

Activity 36: GST Reports

Activity 37: GST Reports

Activity 38: GST Reports

Activity 39: GST Reports

Activity 40: GST Reports

Activity 41: GST Reports

Activity 42: GST Reports

Activity 43: GST Reports

Activity 44: GST Reports

Activity 45: GST Reports

Activity 46: GST Reports

Activity 47: GST Reports

Activity 48: GST Reports

Activity 49: GST Reports

Activity 50: GST Reports

Activity 51: GST Reports

Activity 52: GST Reports

Activity 53: GST Reports

Activity 54: GST Reports

Activity 55: GST Reports

Activity 56: GST Reports

Activity 57: GST Reports

Activity 58: GST Reports

Activity 59: GST Reports

Activity 60: GST Reports

Activity 61: GST Reports

Activity 62: GST Reports

Activity 63: GST Reports

Activity 64: GST Reports

Activity 65: GST Reports

Activity 66: GST Reports

Activity 67: GST Reports

Activity 68: GST Reports

Activity 69: GST Reports

Activity 70: GST Reports

Activity 71: GST Reports

Activity 72: GST Reports

Activity 73: GST Reports

Activity 74: GST Reports

Activity 75: GST Reports

Activity 76: GST Reports

Activity 77: GST Reports

Activity 78: GST Reports

Activity 79: GST Reports

Activity 80: GST Reports

Activity 81: GST Reports

Activity 82: GST Reports

Activity 83: GST Reports

Activity 84: GST Reports

Activity 85: GST Reports

Activity 86: GST Reports

Activity 87: GST Reports

Activity 88: GST Reports

Activity 89: GST Reports

Activity 90: GST Reports

Activity 91: GST Reports

Activity 92: GST Reports

Activity 93: GST Reports

Activity 94: GST Reports

Activity 95: GST Reports

Activity 96: GST Reports

Activity 97: GST Reports

Activity 98: GST Reports

Activity 99: GST Reports

Activity 100: GST Reports

4. ADVANTAGE AND DISADVANTAGE:

Advantage: It helps to keep our accounts safe and secure.

Disadvantage: Accounts payable limitations.

5. APPLICATION:

<> Code

Issues

Pull requests

Active



Files



main

+

Q



Go to file

t

APA_XIIBRAINSTOROM IDEA 202...

APA_XIIEMPAHY MAP 2023_9_1_...

BALANCE_SHEET_47_51.xls

PROFIT_AND_LOSS_47_51.xls

PROJECT REPORT-1 (1).pdf

README.md



Type here to search

