



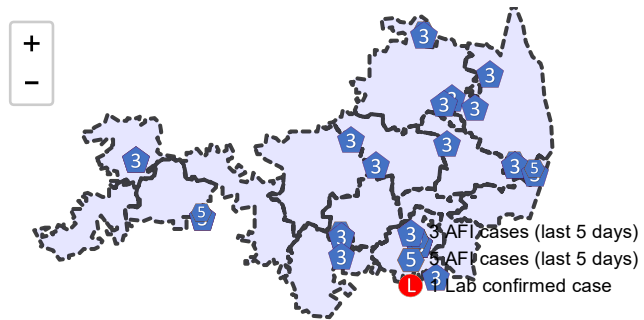
## Electronic Daily Fever Surveillance System, Tiruvallur District



Report ID:

Date:

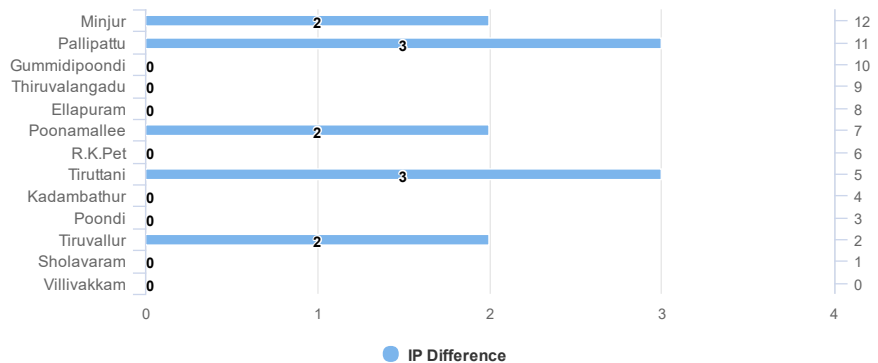
Period:



Leaflet (http://leafletjs.com)

S.No	Name of the Block	IP-27 April 2017	Last 7 Days (Average)	Last 30 Days (Average)
0	Minjur	4	3	1
1	Pallipattu	2	4	1
2	Gummidipoondi	1	-	-
3	Thiruvallangadu	2	-	-
4	Ellapuram	2	-	-
5	Poonamallee	2	3	1
6	R.K.Pet	2	1	-
7	Tiruttani	3	4	1
8	Kadambathur	3	1	-
9	Poondi	2	2	-
10	Tiruvallur	-	3	1
11	Sholavaram	-	1	-
12	Villivakkam	-	-	-

Difference of last 7 days average and last 30 days average



Highcharts.com

## OP Cases

OP Cases

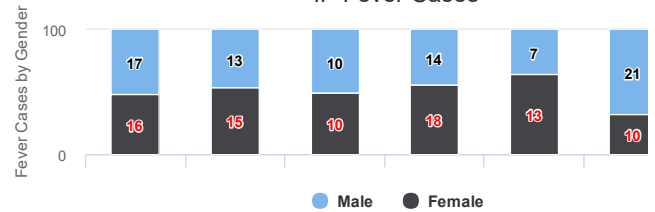
OP Cases

No data to display

IP Cases

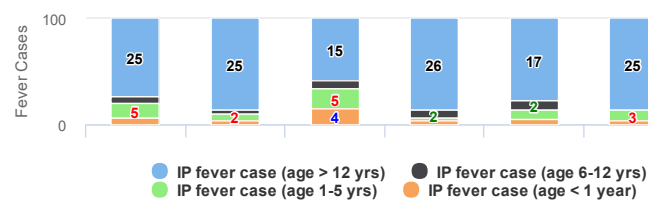
Highcharts.com

## IP Fever Cases



Male Female

## IP Fever Cases by Age



IP fever case (age > 12 yrs) IP fever case (age 6-12 yrs)  
IP fever case (age 1-5 yrs) IP fever case (age < 1 year)

## Lab Confirmed Cases

No data to display

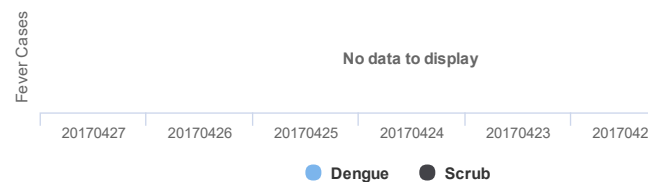
Lab Confirmed Cases

Lab Confirmed Cases



Highcharts.com

## IP Fever Cases By Disease



Dengue Scrub