
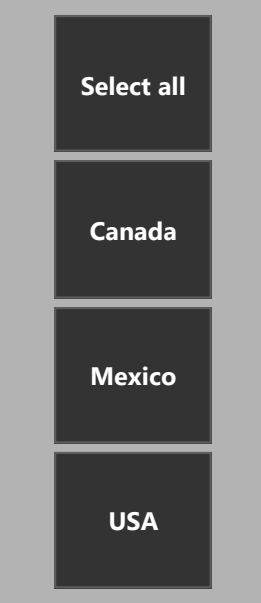
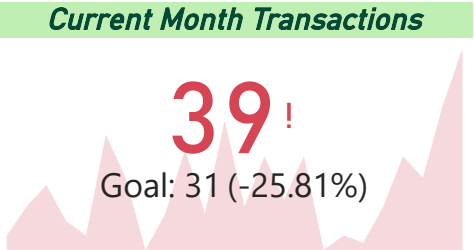
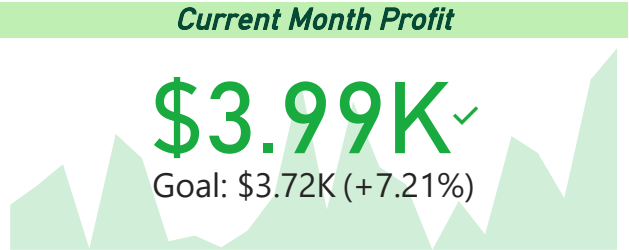
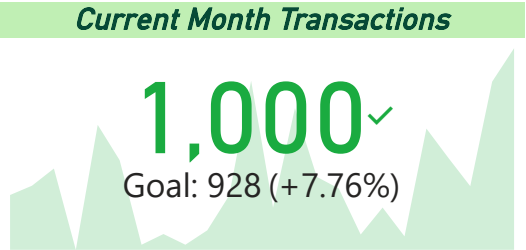


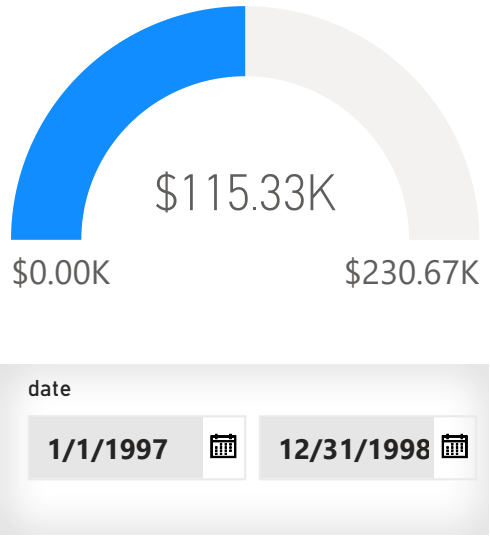
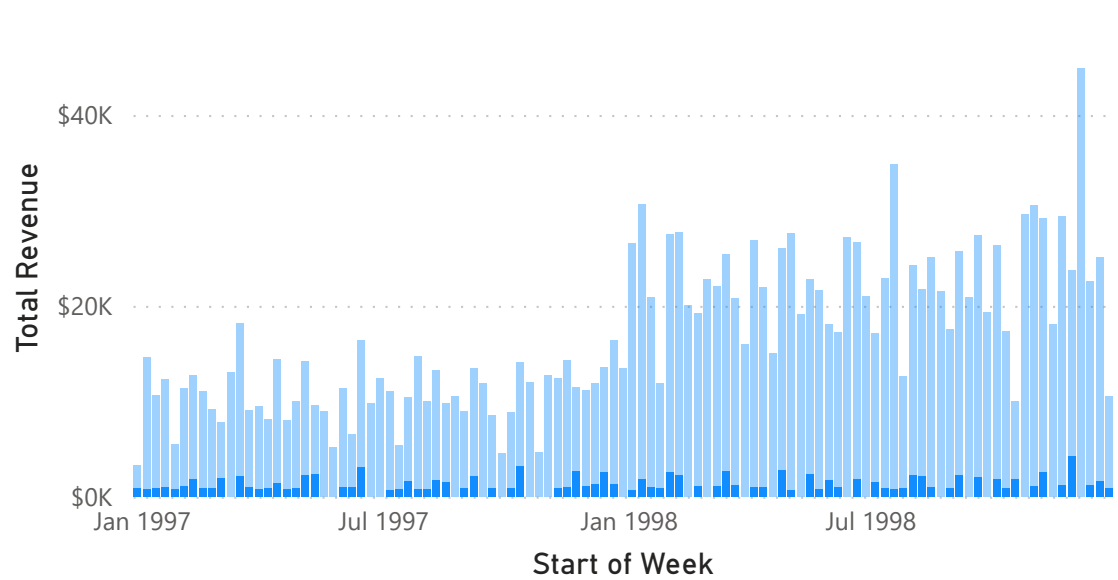


product_brand	Total Transactions	Total Profit	Profit Margin	Return Rate
BBB Best	307	\$1,187.15	62.42%	0.72%
Best Choice	408	\$1,860.51	60.84%	0.46%
Better	288	\$920.78	61.03%	1.44%
Big Time	397	\$1,582.09	60.12%	0.97%
Blue Label	232	\$938.95	59.55%	1.67%
Bravo	248	\$1,089.82	59.15%	0.89%
Carrington	353	\$1,365.48	59.61%	0.84%
CDR	280	\$1,141.26	58.70%	0.68%
Cormorant	361	\$1,575.03	61.55%	0.95%
Denny	342	\$1,568.80	58.25%	1.27%
Ebony	513	\$2,034.19	60.59%	0.94%
Fast	404	\$1,670.90	61.45%	1.40%
Fort West	368	\$1,446.86	60.18%	0.99%
Golden	302	\$1,141.88	58.94%	0.84%
Hermanos	535	\$2,240.79	58.30%	1.31%
High Quality	329	\$1,480.93	60.02%	0.96%
High Top	454	\$1,840.49	60.42%	1.05%
Horatio	385	\$1,623.30	57.87%	1.21%
Imagine	328	\$1,424.16	61.85%	0.67%
Just Right	253	\$883.10	59.41%	0.89%
Landslide	299	\$1,004.79	58.83%	1.06%
Nationeel	409	\$1,777.58	60.38%	1.07%
PigTail	339	\$1,176.90	60.51%	1.42%
Plato	302	\$1,096.52	63.31%	0.84%
Red Wing	418	\$1,718.32	59.31%	2.06%
Steady	234	\$687.35	57.27%	0.94%
Sunset	390	\$1,455.98	60.36%	1.59%
Super	314	\$1,243.01	60.33%	1.84%
Total	10,786	\$42,998.99	59.86%	1.0



Weekly Revenue Trending

Revenue vs. Target





***Portland hits 1,000 sales in December.***