


How to register for SISTec Innovation Hackathon 2024?

<https://www.sistecrsih.in/>



**Please visit the official website of
SISTec Innovation Hackathon 2024**


[Home](#)[Explore SIH](#) ▾[Guidelines](#) ▾[Problem Statements](#)[Result](#) ▾[SIH 1.0](#) ▾[Contact Us](#)[Register](#)

#SIH 2.0

SISTEC INNOVATION HACKATHON

LET THE INNOVATION BEGINS

Click on Register
to Register



STEP-1 : Enter all details as per requirement as Team Details.

SIH 2.0 Registration Form

1

Team Details

2

Team Member Details

3

Solution

4

Review Details

5

Payment

Leader Name

Team Name

Choose Theme

Leader Gender

Leader phone

Leader Email

Institute Name

Next >

STEP-2 : Enter all details as per requirement as Team member Details.

SIH 2.0 Registration Form

1 Team Details 2 Team Member Details 3 Solution 4 Review Details 5 Payment

Member 1 Details

Member 1 Name Member 1 Gender

Member 1 Email Member 1 Phone

Member 2 Details

Member 2 Name Member 2 Gender

Member 2 Email Member 2 Phone

Member 3 Details

Member 3 Name Member 3 Gender

Member 3 Email Member 3 Phone

Member 4 Details

Member 4 Name Member 4 Gender

Member 4 Email Member 4 Phone

← Prev Next →

STEP-3 : Upload Idea Solution PPT and Consent Letter on the College Letterhead.

SIH 2.0 Registration Form

1 Team Details 2 Team Member Details 3 Solution 4 Review Details 5 Payment

PSID

PS Title


Choose Idea PPT

No file chosen

Choose Consent Letter

No file chosen

← Prev Review →



Click on the Guidelines for the sample Idea Template and consent letter.



[Home](#)

[Explore SIH](#) ▾

[Guidelines](#) ▾

[Problem Statements](#)

[Result](#) ▾

[SIH 1.0](#) ▾

[Contact Us](#)

[Register](#)

[Instructions](#)

[Idea Template](#)

[Consent Letter](#)

[How To Apply](#)

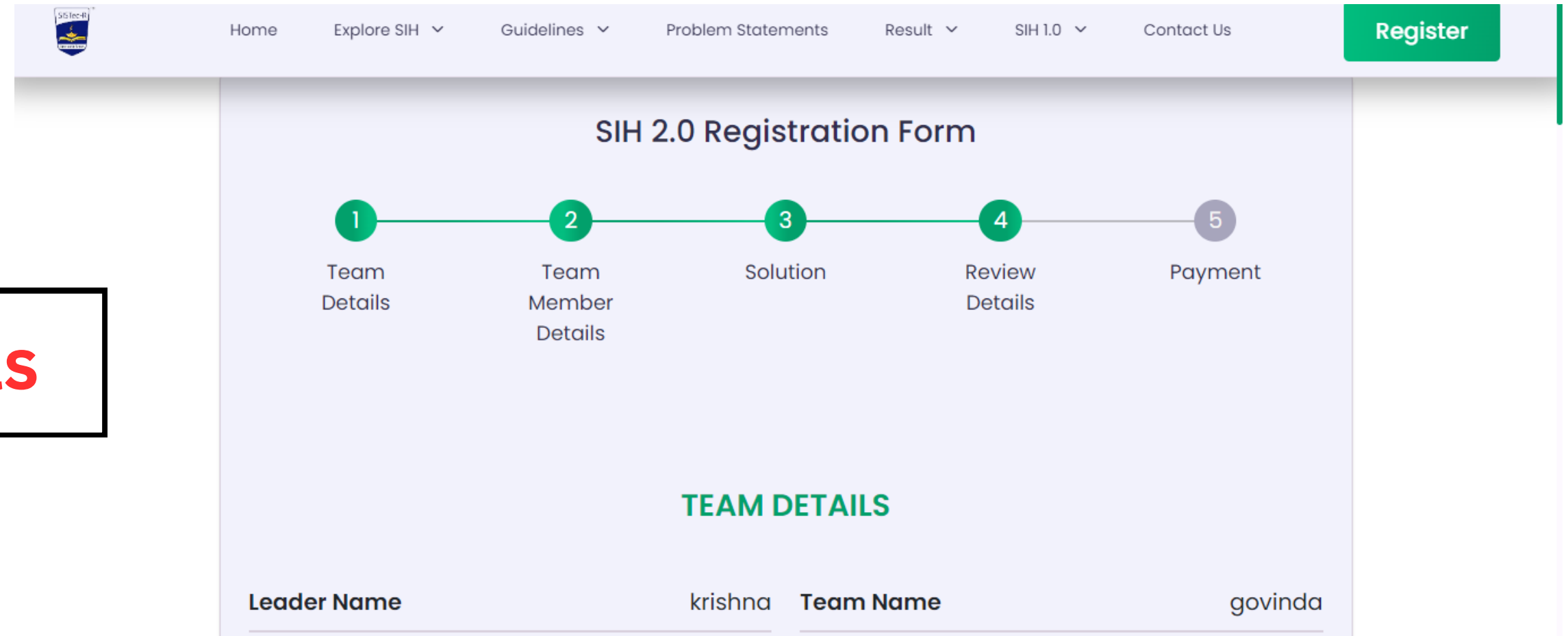
SISTEC INNOVATION HACKATHON

WINNERS

WINNERS OF SIH 2K23



STEP-4 : Review all details



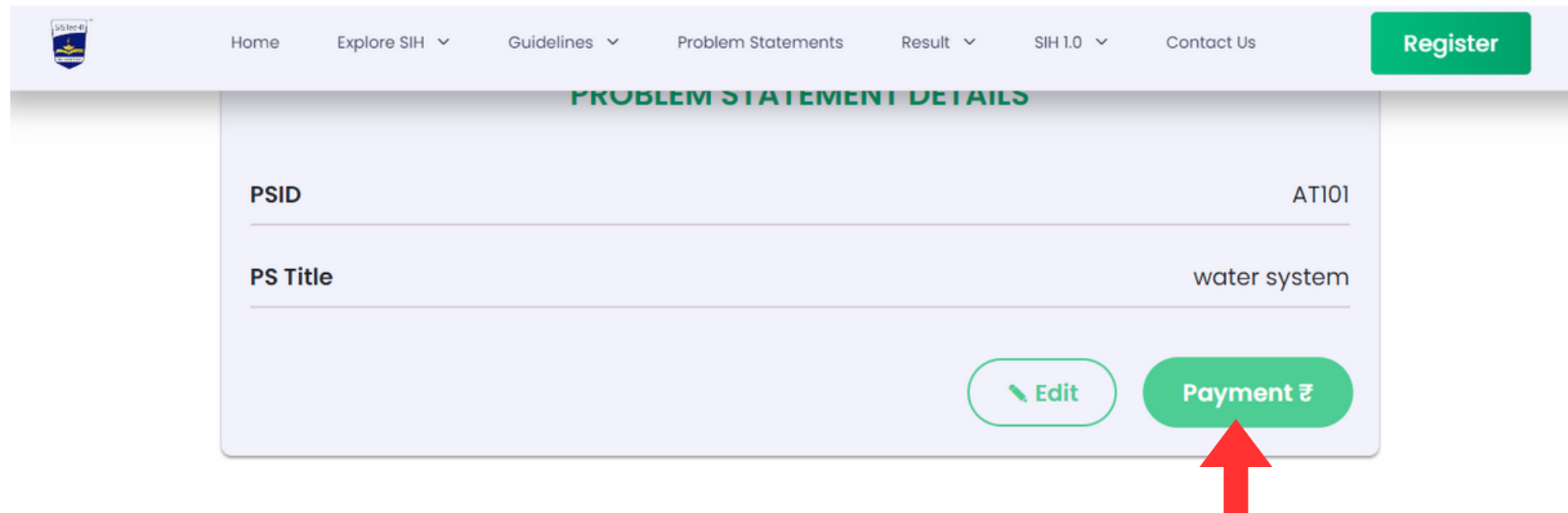
The image shows the 'SIH 2.0 Registration Form' with a progress bar at the top. The progress bar has five steps: 1. Team Details, 2. Team Member Details, 3. Solution, 4. Review Details, and 5. Payment. Step 4 is currently active. Below the progress bar, the 'TEAM DETAILS' section is visible, showing 'Leader Name' as 'krishna' and 'Team Name' as 'govinda'.

SIH 2.0 Registration Form

1 Team Details 2 Team Member Details 3 Solution 4 Review Details 5 Payment

TEAM DETAILS

Leader Name krishna Team Name govinda



The image shows the 'PROBLEM STATEMENT DETAILS' form. It has two input fields: 'PSID' with the value 'AT101' and 'PS Title' with the value 'water system'. At the bottom right, there are two buttons: 'Edit' and 'Payment ₹'. A red arrow points to the 'Payment ₹' button.

PROBLEM STATEMENT DETAILS


PSID AT101

PS Title water system

Edit Payment ₹

If there is any correction then edit it otherwise click payment

Step-5: Pay ragistretion fees using QR code and A/c No.

[Home](#) [Explore SIH](#) [Guidelines](#) [Problem Statements](#) [Result](#) [SIH 1.0](#) [Contact Us](#) [Register](#)

SIH 2.0 Registration Form


1
Team
Details


2
Team
Member
Details

3
Solution

4
Review
Details

5
Payment





**Enter UTR or Transection ID and Upload payment screenshot
then click the submit button**


Home Explore SIH ▾ Guidelines ▾ Problem Statements Result ▾ SIH 1.0 ▾ Contact Us [Register](#)

UTR or Transaction ID

Payment Screenshot

No file chosen

[+ Prev](#) [Submit →](#)



You will be able to see the shortlisted teams by clicking on the result after the announcement.

[Home](#)[Explore SIH](#) ▾[Guidelines](#) ▾[Problem Statements](#)[Result](#) ▾[SIH 1.0](#) ▾[Contact Us](#)[Register](#)[Grand Finale Teams](#)[Winner Of SIH 2024](#)

Coming soon