

Revenue

1.63bn

RevPar

7,100

DSRN

2,528

Occupancy %

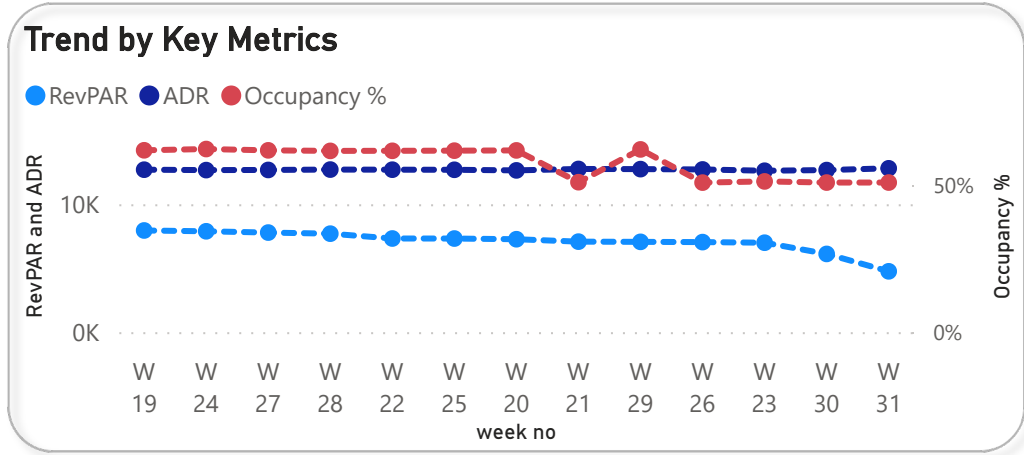
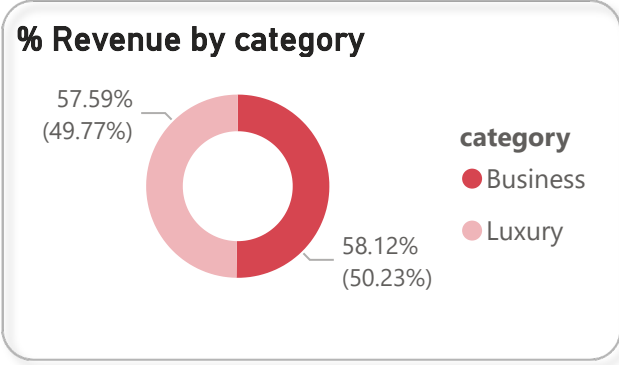
57.79%

ADR

12.70K

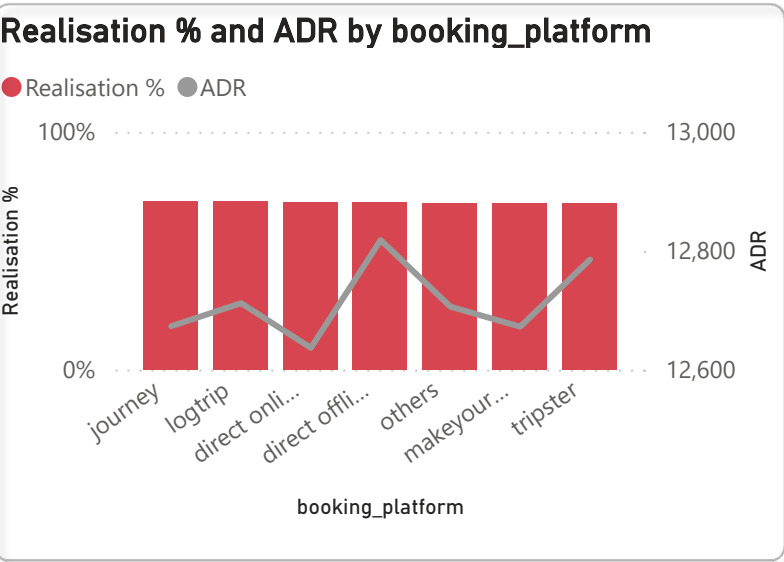
Realisation

70%



% values in bottom are Week on Week Change

day_type	RevPAR	Occupancy %	ADR	Realisation %
Weekend	7,086.65	62.64%	12,732.11	70.39%
Weekday	7,105.06	55.85%	12,690.26	70.13%
Total	7,099.80	57.79%	12,702.17	70.20%

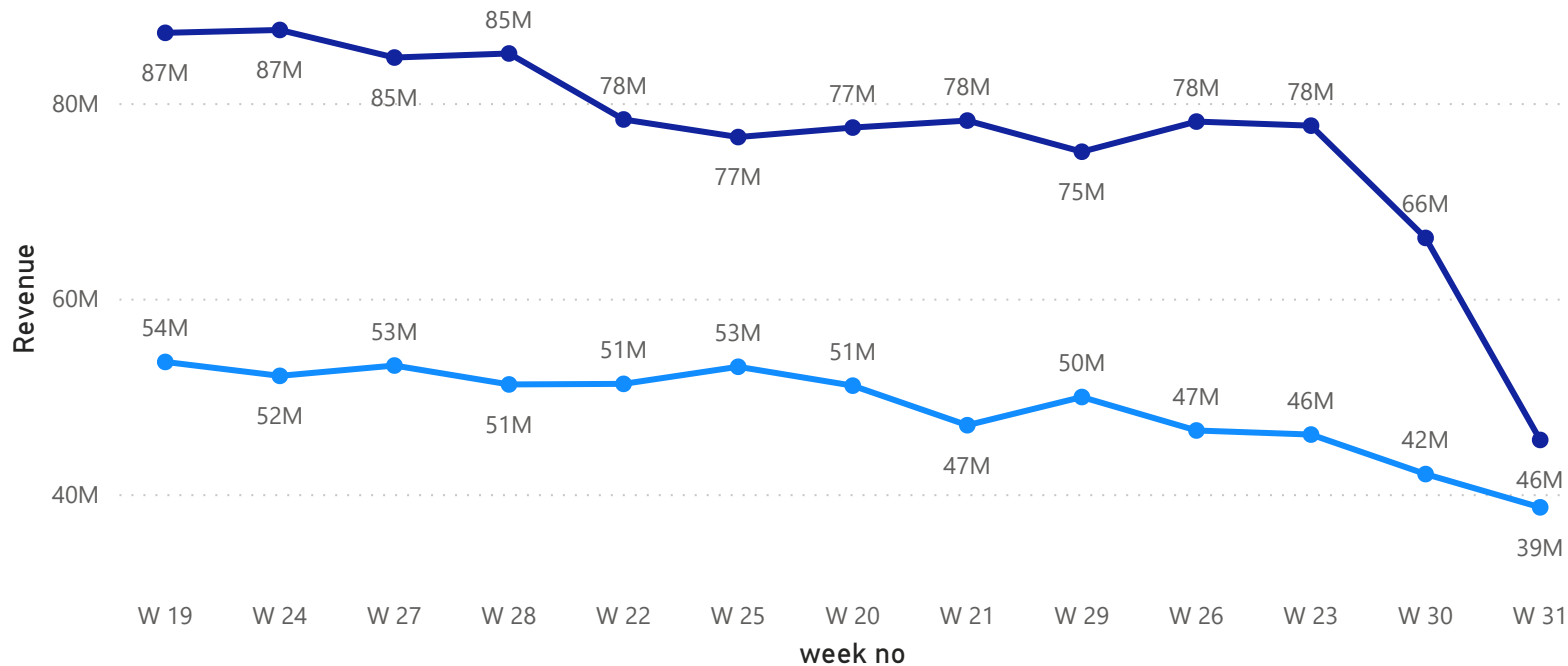


Property by key metrics

property_id	property_name	city	Revenue	RevPAR	Occupancy %	ADR	DSRN	DURN	DBRN	Realisation %	Cancellation %
19558	Atliq Grands	Bangalore	52M	5,309	44.33%	12,459	107.00	31.87	46	69.90%	24.78
19559	Atliq Exotica	Bangalore	57M	6,573	53.73%	12,773	95.00	34.71	49	71.00%	24.30
19560	Atliq City	Bangalore	79M	8,818	65.53%	13,683	99.00	44.10	64	69.12%	26.39
19561	Atliq Blu	Bangalore	69M	6,480	53.25%	12,733	117.00	41.65	60	69.95%	24.42
19562	Atliq Bay	Bangalore	78M	8,935	65.66%	14,182	96.00	42.62	60	70.46%	24.35
19563	Atliq Palace	Bangalore	67M	6,648	53.42%	12,665	110.00	40.08	58	69.41%	25.39
16558	Atliq Grands	Delhi	34M	7,200	65.81%	11,449	52.00	22.92	33	70.09%	25.07
16560	Atliq City	Delhi	53M	6,161	53.61%	11,698	95.00	35.55	50	71.05%	24.14
16561	Atliq Blu	Delhi	55M	8,273	65.66%	13,132	73.00	32.20	46	70.01%	25.28
16562	Atliq Bay	Delhi	54M	6,011	53.40%	11,731	98.00	35.03	50	69.76%	24.79
16563	Atliq Palace	Delhi	86M	8,094	66.25%	12,455	117.00	53.16	76	69.92%	25.31
18558	Atliq Grands	Hyderabad	44M	5,261	53.38%	10,319	91.00	32.32	46	69.66%	25.25
18559	Atliq Exotica	Hyderabad	45M	3,896	44.57%	9,112	128.00	38.71	55	70.74%	24.32
18560	Atliq City	Hyderabad	59M	5,959	66.07%	9,189	109.00	50.22	71	71.05%	24.00
18561	Atliq Blu	Hyderabad	53M	5,442	65.46%	8,689	107.00	47.27	67	70.54%	24.04
18562	Atliq Bay	Hyderabad	66M	5,962	65.81%	9,461	121.00	53.53	76	70.21%	24.62
18563	Atliq Palace	Hyderabad	43M	4,914	52.89%	9,484	97.00	35.04	50	69.74%	25.85
Total			1633M	7,100	57.79%	12,702	2,528.00	991.93	1,413	70.20%	24.79%

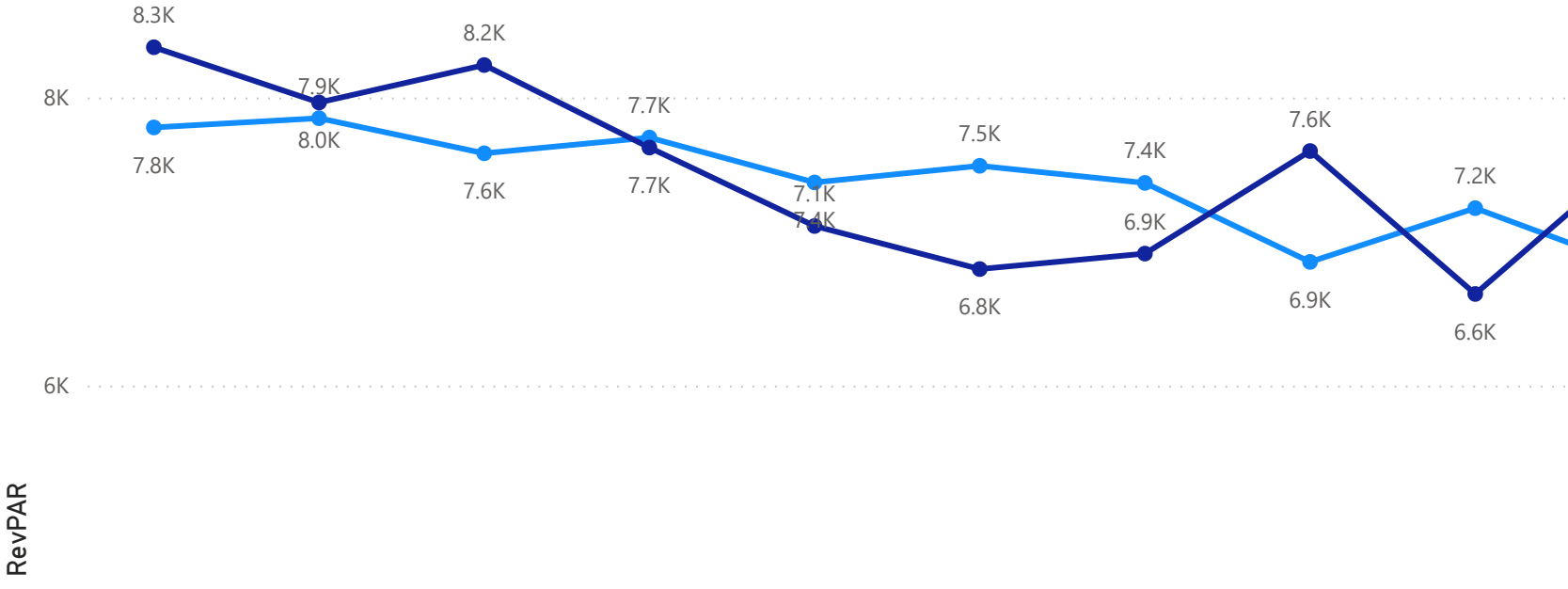
Revenue trend by week

category ● Business ● Luxury

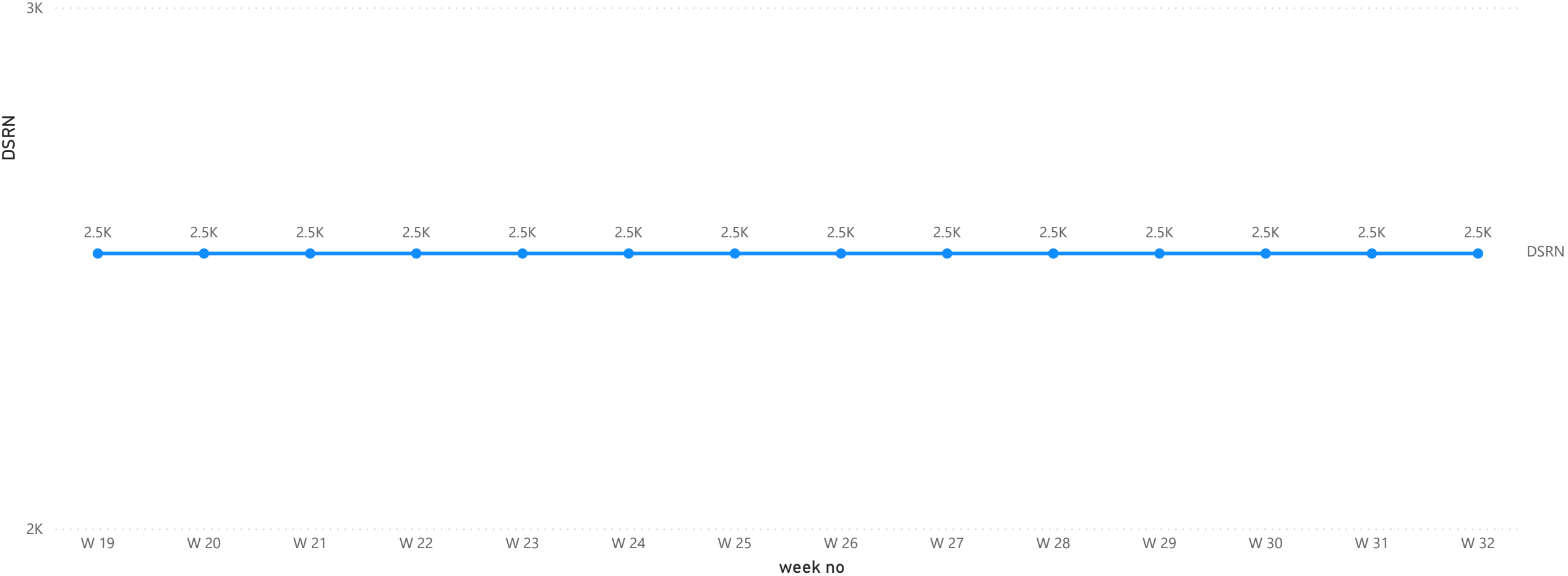


RevPAR by week no and day_type

day_type ● Weekday ● Weekend

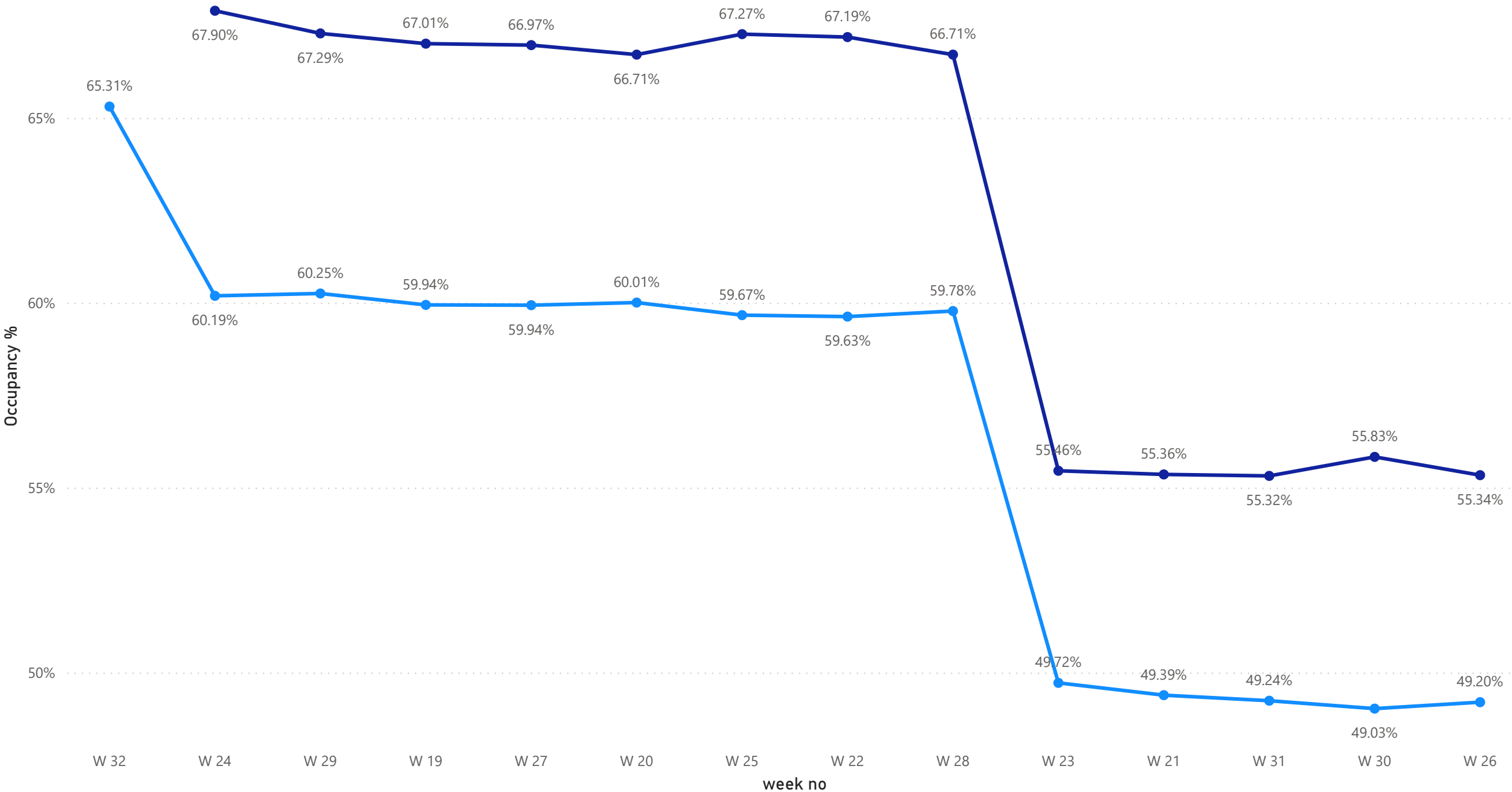


DSRN by week no

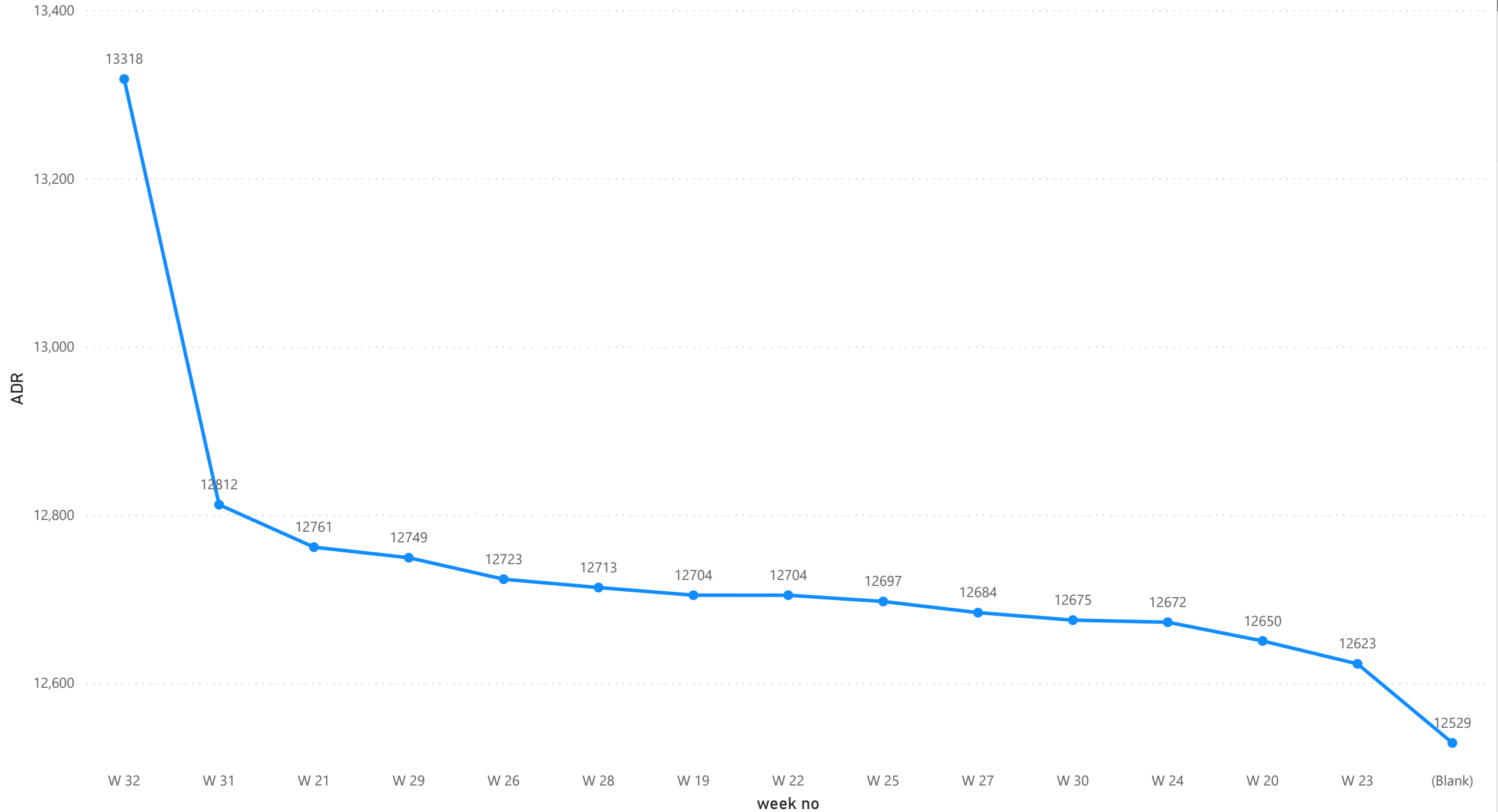


Occupancy % by week no and day_type

day_type ● Weekday ● Weekend



ADR by week no



Realisation % by week no and day_type

day_type (Blank) Weekday Weekend

