



Complete Elevator Solution



Fermator Door Parts



Track Roller



Car Eccentric Roller



Car Rope Roller



Landing Rope Roller



Landing Eccentric Roller



Belt Lock 2 Screw



Belt Lock 4 Screw



Door Shoe Cap Premium



Magnetic Motor Pulley



PM Motor Pulley HTD



Gate Lock Roller



Arkel Motor Pulley Key Way



Arkel Motor Pulley D-Shaft



Belt M5-HTD



Belt M5-Eagle



Idle Pulley



Retainer Clamp



Wire Rope



Door Shoe



Door Shoe Heavy



Door Shoe Butterfly



Rope Lock Pin



Spring Clamp



D - Lock



Auto Door Key

Fermator Door Parts

26



**Auto Door Key
(110 mm)**

27



**Auto Door Key
(Multi Colour)**

28



**D - Lock
(Golden)**

29



D - Lock Rod

30



**Coupler Spacer
Pad**

31



**Coupler Center
Pad**

32



**Coupler Lock
Clamp**

33



**Coupler Center
Pad**

34



**Coupler Security
Retainer Pad**

35



Coupler Hammer

36



**Belt Tightening
Knob**

37



**Auto Door Cam
New**

38



**Auto Door Cam
Aluminium**

39



Auto Door Cam

40



**Auto Door Cam
Anti Bending**

41



**Auto Door Cam
Heavy**

42



**Mechanical Lock
Full Set**

43



Mechanical Lock

44



Spring Catcher

45



Gate Lock Roller

46



Security Retainer

47



Lock Stopper

48



Spring

49



**Contact Switch
U-Type**

50



**Contact Switch
V-Type**

Fermator Door Parts

51



**Contact Switch
Suns**

52



**Contact Switch
Car**

53



**Contact Switch
Landing**

54



Induction Motor

55



PM Motor

56



Door Drive VF5+

57



**Belt Reduction
Pulley**

58



**Door Hanger
Bolt**

59



Hanger Clip

60



**Door Hanger
Bolt**

61



Buffer Rubber

62



Contact Switch

63



Encoder

64



Encoder

65



Bottom Sil (TC)

66



Bottom Sil (CO)

67



CO Door

68



Glass Door

69



TC Door

70



Door Drive

71



Landing Header

72



Car Header

Synergy Door Parts

73



Track Roller

74



Rope Roller

75



Eccentric Roller

76



Belt M8

77



Belt Lock

78



D Lock

79



Mechanical Lock

80



Coupler

81



Coupler Knife

82



Double Mould Bush

83



**Door Shoe
CO**

84



**Door Shoe
TC**

85



Gate Lock Roller

86



Sil Roller

87



Idle Pulley

88



PU Bolt Cap

89



PU Stopper

90



Contact Switch

91



Drive Motor Set

92



Bottom Sil

93



Car Hanger Bolt

94



Car Hanger Bolt

95



Landing Hanger Bolt

96



Landing Header

97



Car Header

Wittur Door Parts

98



Track Roller

99



Bottom Roller

100



Gate Lock Roller

101



Door Shoe Cap

102



Rope Roller

103



Door Shoe

104



Door Spacer

105



Belt M5

106



Motor Pulley

107



Idle Pulley

108



D-Lock

109



Spring

110



Door Shoe Core

111



Coupler

112



Contact Switch

113



Re-closing Spring

114



Drive & Motor

Genesis Door Parts



Track Roller



Rope Roller



Eccentric Roller



Belt M8



Gate Lock Roller



Contact Switch



Car Rope Pulley



Mechanical Lock



Door Shoe



Door Shoe



Hanger Bolt



D - Lock

Schindler Door Parts



Track Roller



Belt Pulley



Contact Switch



Door Shoe Car



Door Shoe Landing



Track Roller



6301 Roller



Escalator Step Roller 70x25



Escalator Hand Rail Roller



V-Belt 8x900

Johnson Door Parts



Track Roller



Eccentric Roller



Door Shoe



Contact Switch



Gate Lock Roller



Spring

Selcom / Omega Door Parts



Track Roller



Eccentric Roller



Rope Roller



Gate Lock Roller



Belt M8



D - Lock



Car Rope Pulley



Mechanical Lock



Door Shoe



Contact Switch



Contact Switch



Door Shoe Liner

2SG Door Parts



Track Roller



Eccentric Roller



Rope Roller



Arm Link



Door Hanger Bolt



Door Shoe CO



Door Shoe TC



Bottom Sil



Rope Pulley



Track Roller

Other Door Parts



Trio Track Roller



Trio Eccentric Roller



Trio Door Shoe



Trio Rope Roller



Manual Tel. Door Shoe



Manual Tel. Rope Pulley



Manual Tel. Track Roller



E-Shine Track Roller



BST Track Roller



BST Hanger Bolt



BST Coupler



BST Eccentric Roller



Kone Track Roller



Kone Eccentric Roller



Kone Rope Roller

Other Door Parts



Kone Door Shoe



Kone Contact Switch



Sebiem Track Roller



Prolift Door Shoe



Prolift Track Roller



Otis Track Roller



Otis Eccentric Roller



Otis Door Shoe



Otis Track Roller



ECE Track Roller



ECE Eccentric Roller



Sematic Spring



Sematic Door Shoe



Sematic Track Roller



Sematic Gate Lock Roller (44 mm)



Sematic Eccentric Gate Lock Roller (44 mm)



Sematic Gate Lock Roller (34 mm)

Gate Lock Set



Gate Lock (O)



Gate Lock (Ex)

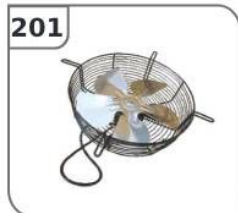


Gate Lock (IMP)



Gate Lock (BBL)


Fan & Blower



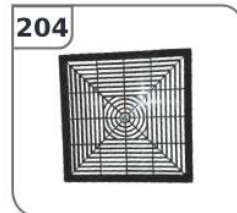
Fan 12"



Blower 330mm



Fan Grill Round



Fan Grill Square



Blower Grill

Electric Accessories



Junction Box
3TP, 4TP, 5TP, 6TP



Inspection
+ Junction Box



Inspection Box



Pit Switch



Auto Attendant
Lock



Emergency Alarm
with Battery



Fireman's Switch
(SS)



Fireman's Switch
(MS)



Fireman's Switch
(Box)



Bi-Stable Reed
Switch



Pencil Reed
Switch (NO)



Pencil Reed
Switch (NC)



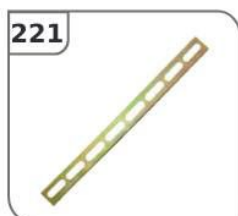
Pencil Reed Switch
(NO & NC)



Box Reed
Switch



Photoelectric
Switch (NPN / PNP)



Reed Patta



Reed Patti Set



Limit Patta



J Bolt Patta



Magnet Patta Set



Magnet Tray



Pencil Reed Bracket



Emergency Alarm & Fireman's Combo



PVC Truffing 30x35



PVC Truffing 45x45



Ribbon Wire



Round Cable 0.50 x 4 Core



Wire Bundle 0.50 Sqmm



Traveling Cable 0.50 x 12 Core



Telephone Cable 12 Core (7/38)



PVC Cable Hanger Small



PVC Cable Hanger Big



MS Flat Cable Hanger



SFT Door Sensor



Hooter (12V / 24V)



4" Speaker



Door Announcer



Magnet (40x25x10) (100x20x8)



Traveling Cable Flat 0.50 x 12 Core 0.50 x 04 Core 0.75 x 12 Core

Guide Clip & Fasteners



Forged Clip



Guide Clip Set (Sheet Metal)



Guide Clip (Shaping)



Anchor Fastener 12x100mm, 16x100mm

Guide Clip & Fasteners



**Rope Sturdy
Clamp**



Thimble



**I Bolt Thimble
Casting**



**I Bolt Thimble
Sheet Metal**



**I Bolt Thimble
Welding**



Wire Rope



**Machine Rubber
Pad 3x6**



**Machine Rubber
Pad 3x3**



Bulldog Clip

R. Cam Set



R. Cam Set (O)



R. Cam Set (J)



R. Cam Set (S)



R. Cam Set (IMP)



R. Cam Set (Ex)

Guide Shoe & Liner



**Guide Shoe Car
(9mm,10mm,16mm)**



Counter Shoe



**Guide Shoe (IMP)
(9mm,10mm,16mm)**



**Hydraulic Guide
Shoe (9mm,16mm)**



**Guide Shoe Bracket
Type (9mm, 16mm)**

259



Counter Shoe

260



Counter Shoe

261



Counter Shoe Liner (5mm)

262



Johnson Liner (10mm)

263



Sebiem Liner (9mm, 16 mm)

264



Orana Liner (5mm, 9mm, 16mm)

265



Liner (16mm)

266



IMP Liner (5mm, 9mm, 16mm)

267



Liner (9mm)

268



Schindler Liner (9mm)

269



Kone Liner (9mm)

270



Liner (9mm)

271



Liner (9mm)

272



PVC Liner

273



Car Shoe

Switchgears

274



Limit Switch + Bracket (NO / NC)

275



CNTD Limit Switch (NO & NC)

276



Schmersal Limit Switch (NO & NC)

277



Honeywell Limit Switch (NO & NC)

278



OSG Limit Switch

279



OSG Limit Switch

280



Element Switch

281



**Scissor Switch
(O)**

282



**Limit Switch
(O)**

283



**Cargate
Bracket + Roller**

284



**Cargate Switch
(O)**

285



**Safety Switch
(O)**

OSG & Pulleys

286



**OSG
(DIA 200mm)**

287



OSG Roller

288



Buffer Spring

289



**OSG Rubber
Roller**

290



OSG Double Grove

291



OSG Regular

292



Diverter Pulley

293



Oil Tank & Collector

R. Cam Coils



R Cam Coil (O)



R Cam Coil (EX)



R Cam Coil (J)

Collapsible Door & Door Accessories



LOP - COP




MS Bearing



MS Bearing



Bottom Sil



Door Handle



Gate Shoe (MS)



Gate Shoe



Roller



Spring 11"



Collapsible Door