



15M

Sum of Sales

3.75M

Sum of Profit

0.23

Average of Discount

City

All

Region

Central

South

East

West

North

Category

Bakery

Food Grains

Snacks

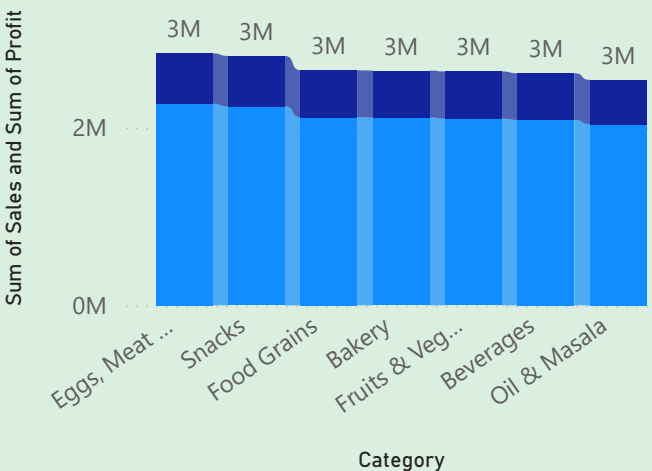
Beverages

Fruits & Veggies

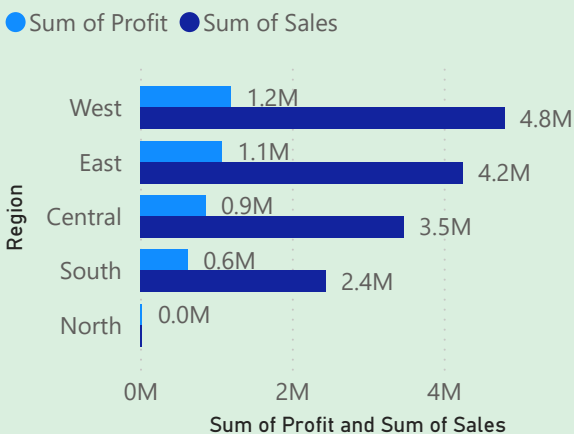
Eggs, Meat & Fish

Oil & Masala

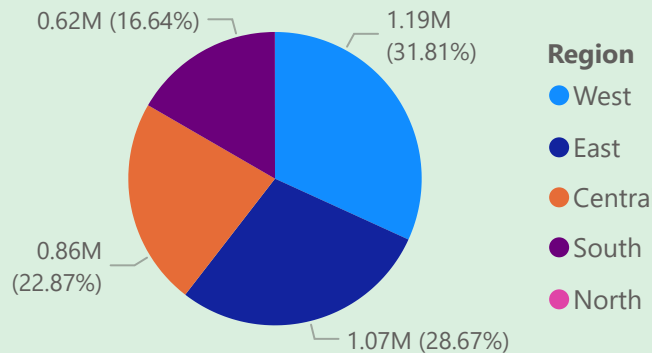
Sum of Sales and Sum of Profit by Category



Sum of Profit and Sum of Sales by Region



Sum of Profit by Region



Count of Customer Name by Category



Sub Category Count of Customer Name

Atta & Flour	353
Biscuits	459
Breads & Buns	502
Cakes	452
Chicken	348
Chocolates	499
Cookies	520
Dals & Pulses	343
Edible Oil & Ghee	451
Eggs	379
Fish	369
Fresh Fruits	369
Fresh Vegetables	354
Health Drinks	719
Masalas	463
Mutton	394
Noodles	495
Organic Fruits	348
Organic	372
Total	9994