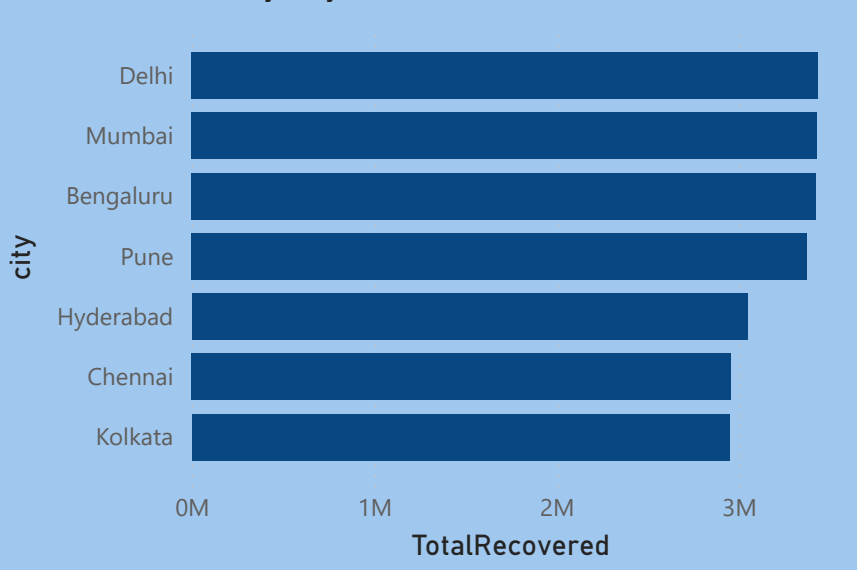
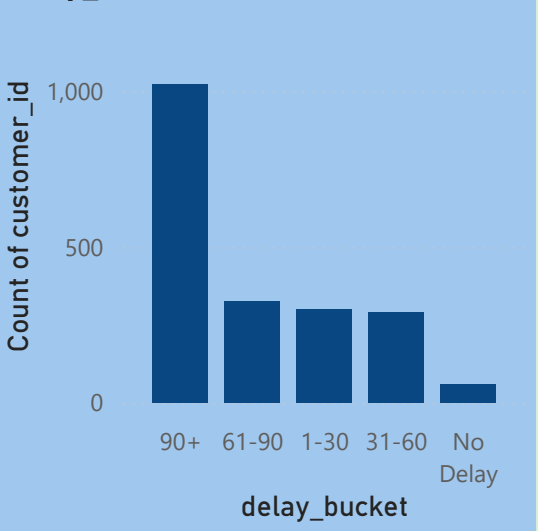


# Customer Loan Performance Dashboard

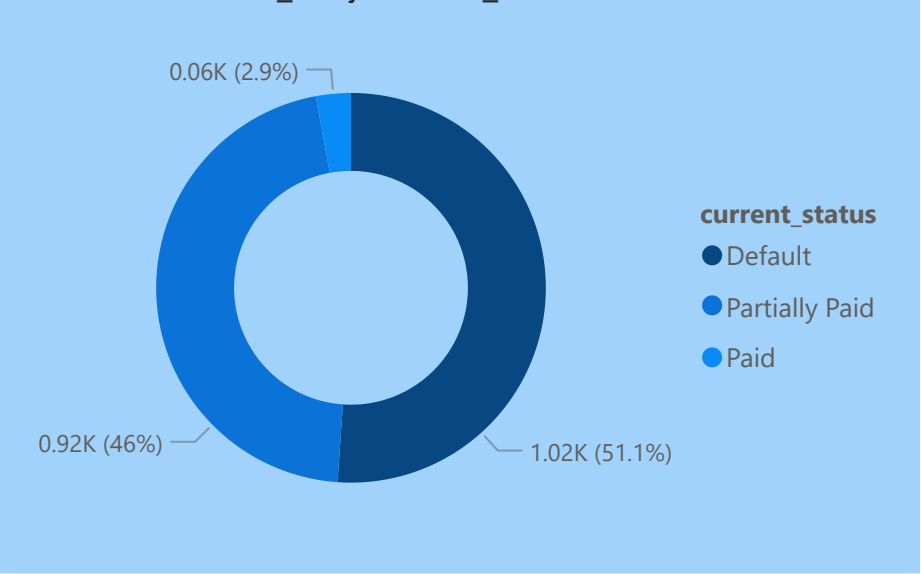
TotalRecovered by city



Count of customer\_id by delay\_bucket



Count of customer\_id by current\_status



Filter by Agent

city

All

Risk Score Range

current\_status

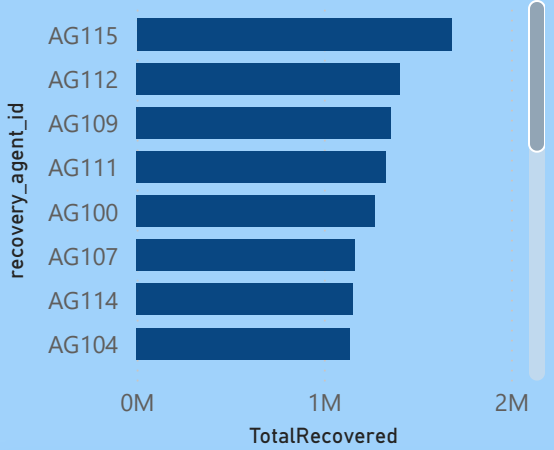
All

Contact Attempts Filter

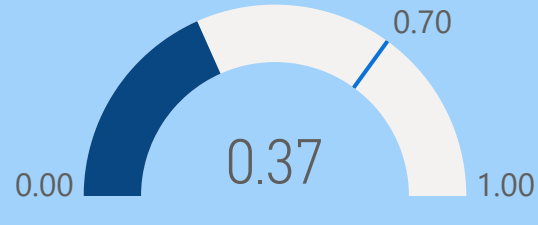
delay\_bucket

All

TotalRecovered by recovery\_agent\_id




ResolutionSuccessRate



AvgContactAttempts by recovery\_agent\_id



recovery\_agent\_id  
All



contact\_attempts  
All

risk\_score  
18 100

recovery_agent_id	TotalRecovered	TotalOutstanding	AvgContactAttempts	AvgRiskScore	ResolutionSuccessRate
AG107	1165659	1064341	1.98	86.44	0.39
AG117	927567	1002433	2.11	87.69	0.38
AG112	1408916	1431084	2.06	85.77	0.38
AG106	1071130	938870	2.06	87.82	0.38
AG118	1105851	1239149	2.10	87.53	0.38
AG104	1139340	1230660	1.88	87.11	0.38
AG108	887456	877544	2.13	88.13	0.38
AG113	999353	870647	2.09	87.42	0.37
AG116	1093440	996560	2.33	87.97	0.37
AG109	1359524	1135476	2.02	87.59	0.37
AG110	929892	770108	2.13	89.10	0.37
AG102	1106439	1113561	2.10	88.14	0.37
AG114	1155472	1194528	2.08	88.39	0.37
AG119	879055	995945	2.13	89.11	0.36
AG111	1332692	1232308	2.01	89.68	0.36
AG105	1131030	1103970	2.19	90.52	0.36
Total	22616582	21463418	2.08	88.80	0.37

# Executive Insights Dashboard

Total Customers

2K

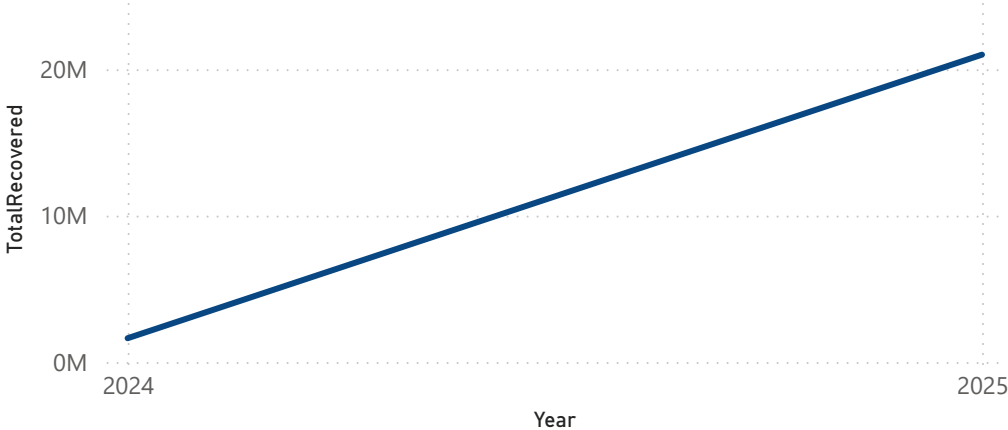
Total Customers

Total Loan Amount

44M

TotalLoanAmount

TotalRecovered by Year



Total Recovered

23M

TotalRecovered

Recovery Rate

0.51

RecoveryRate

AvgLoanPerCustomer

3.69M

AvgLoanPerCustomer

