



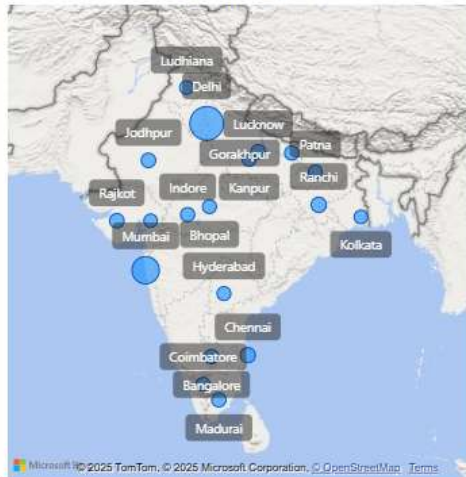
Total_Sales
769M

Total_Quantity
19K

Transactions
4K

Average
40K

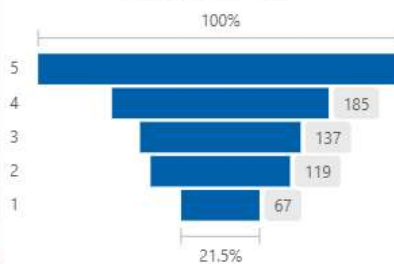
Total_Sales by City



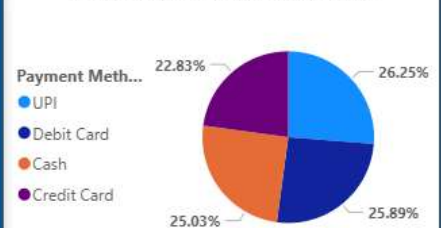
Total_Quantity by Month



Customer Ratings



Transactions by Payment Method



Total_Sales by Mobile Model



Total_Sales by Day Name



January

February

March

April

May

June

July

August

September

October

November

December

Brand	Total_Sales	Total_Quantity	Transactions
Apple	161615730	3932	783
OnePlus	153719439	3830	768
Samsung	160038055	3923	775
Vivo	150078428	3801	766
Xiaomi	143753337	3664	743