

Global Superstore Sales Report

State

- ☐ Abruzzi
- ☐ Acre
- ☐ Alabama
- ☐ Alagoas
- ☐ Alsace
- ☐ Amapá
- ☐ Amazonas
- ☐ Ancash
- ☐ Andalusía
- ☐ Antioquia
- ☐ Antofagasta
- ☐ Antwerp
- ☐ Anzoátegui
- ☐ Apulia
- ☐ Aquitaine
- ☐ Aragua
- ☐ Arauca
- ☐ Arequipa
- ☐ Arica y Parinac...
- ☐ Arkansas
- ☐ Asturias
- ☐ Asunción
- ☐ Atacama
- ☐ Atlántico
- ☐ Atlántida
- ☐ Auvergne
- ☐ Aveiro
- ☐ Ayacucho
- ☐ Azuay
- ☐ Baden-Württe...

6.35M

Sum of Sales

737.9K

Sum of Profit

96K

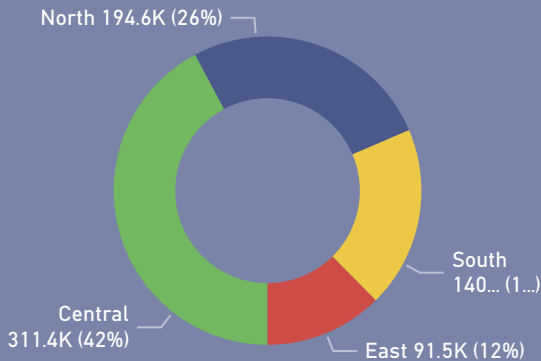
Sum of Quantity

Sub-Category	Central	East	North	South	Total
Accessories	1,74,093.41	45,033.37	69,281.92	1,02,378.01	3,90,786.70
Appliances	2,14,858.14	34,188.47	1,07,380.54	1,48,318.53	5,04,745.67
Art	1,12,192.11	7,485.76	43,803.40	49,614.42	2,13,095.70
Binders	1,30,254.43	53,498.00	31,730.84	66,407.00	2,81,890.27
Bookcases	3,15,419.41	43,819.33	1,59,670.63	1,86,548.96	7,05,458.34
Chairs	3,28,571.44	96,260.68	1,23,578.69	1,64,270.02	7,12,680.83
Copiers	3,22,961.88	53,219.46	1,75,889.89	1,79,158.16	7,31,229.39
Envelopes	37,333.06	4,375.87	22,133.54	23,655.47	87,497.93
Fasteners	18,320.24	819.72	9,985.42	9,106.60	38,231.97
Furnishings	83,296.75	29,071.38	22,731.49	60,038.17	1,95,137.78
Labels	15,648.08	2,602.93	6,992.39	9,166.15	34,409.54
Machines	1,71,196.33	66,106.17	70,209.21	98,224.63	4,05,736.34
Paper	51,823.37	20,172.60	17,004.61	36,270.56	1,25,271.14
Phones	3,70,198.04	1,00,614.98	1,80,421.21	1,90,235.29	8,41,469.53
Total	28,22,302.52	6,78,781.24	12,48,165.60	16,00,907.04	63,50,156.40

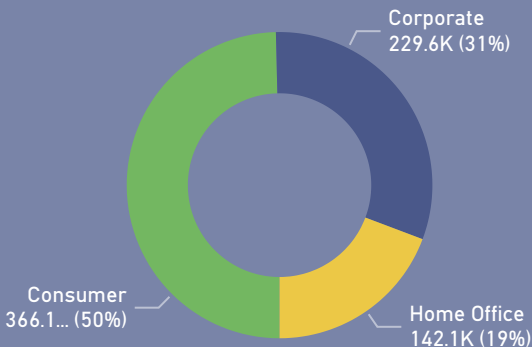
Profit by Year and Quarter



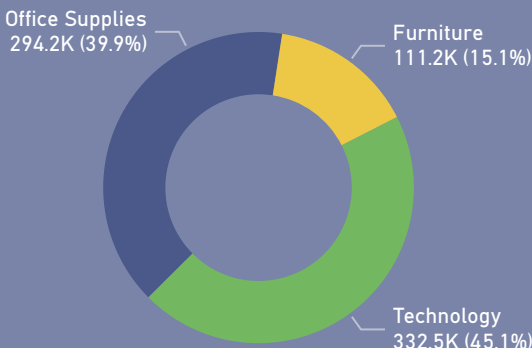
Profit by Region



Profit by Segment



Profit by Category



Profit by Sub-Category

