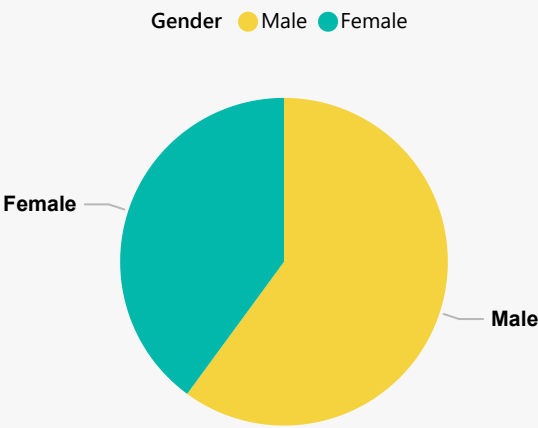
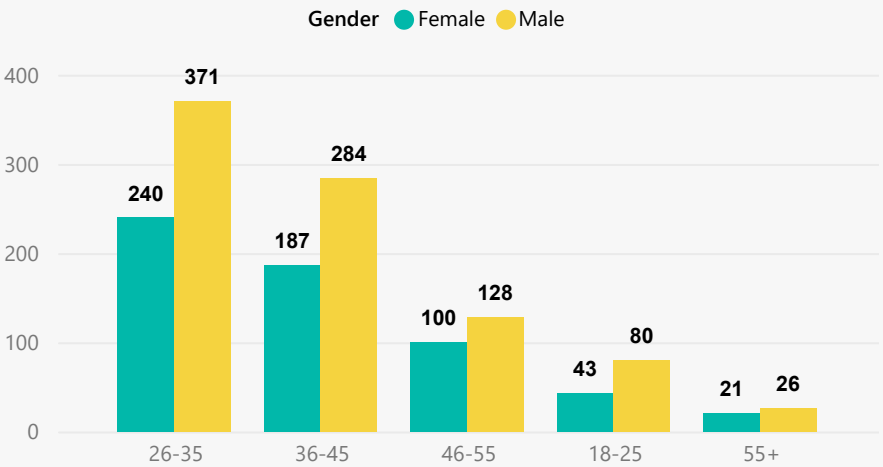


# Demographics

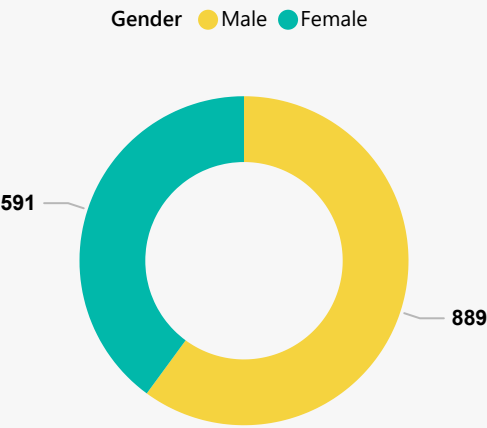
Gender Distribution



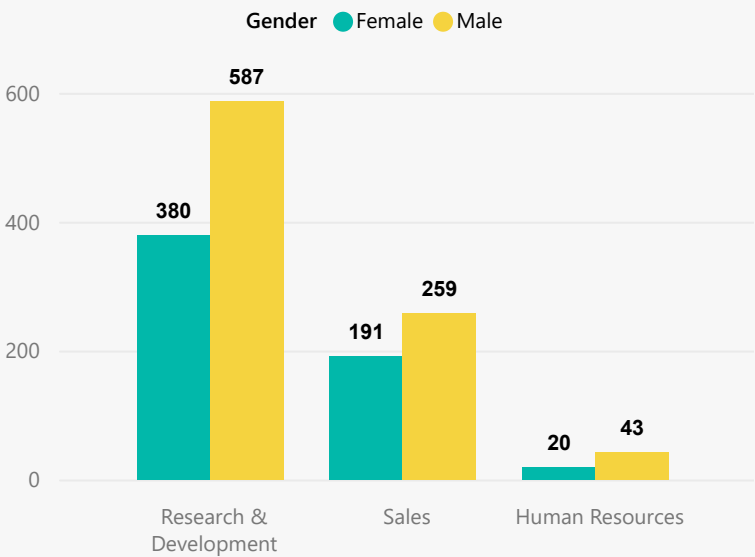
Age Group Distribution



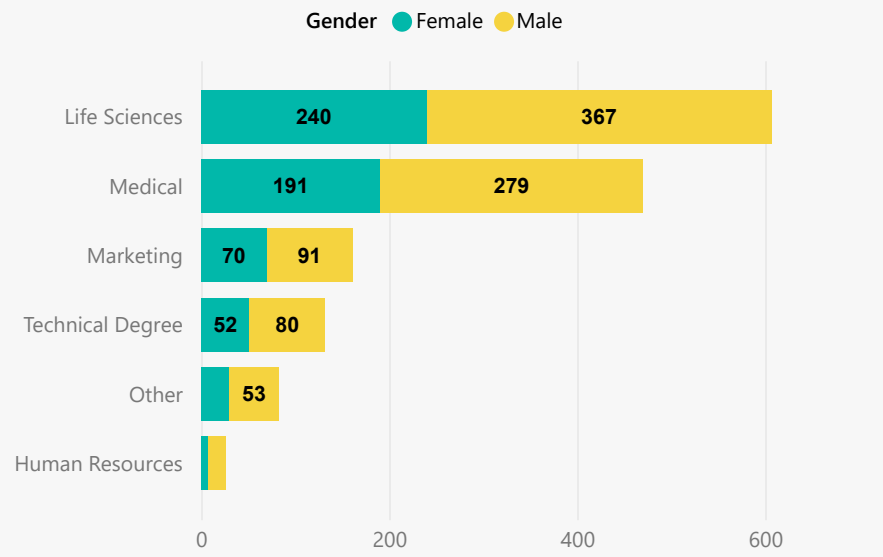
Adults Over 18 Distribution across Gender



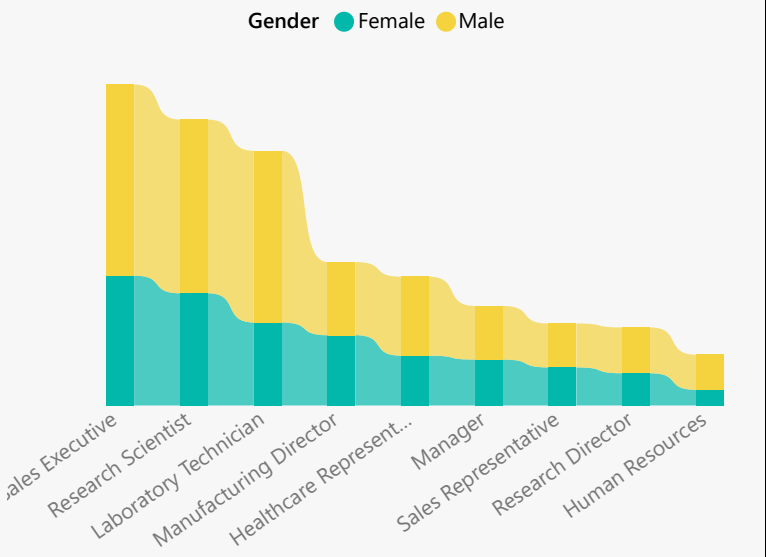
Department Distribution



Educational Field Distribution



Job Role Distribution

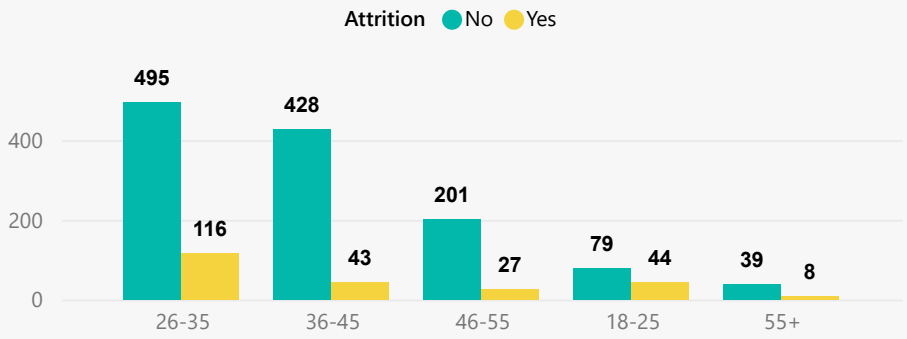


# Employees

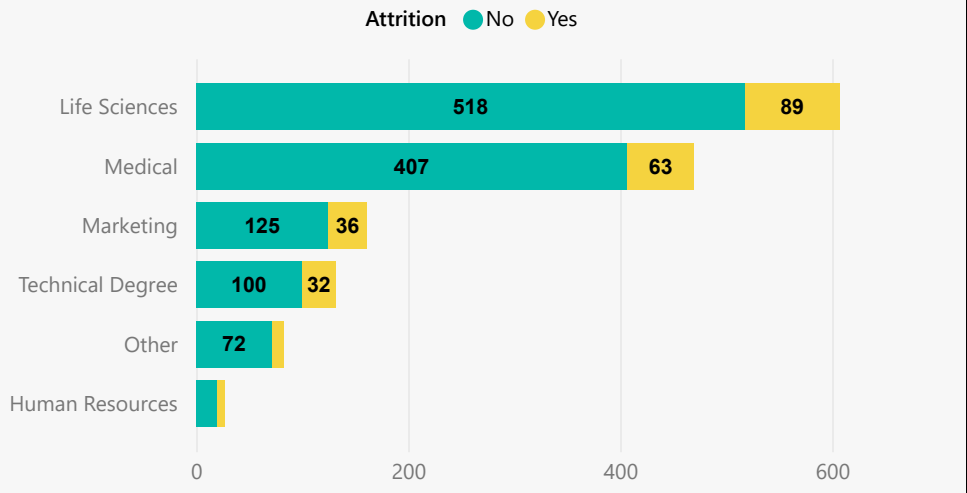
Employees												
EmpID	JobRole	JobLevel	YearsAtCompany	SalarySlab	DistanceFromHome	PerformanceRating	PercentSalaryHike	EducationField	Over18	OverTime	TrainingTimesLastYear	WorkLifeBalance
RM001	Sales Executive	2	6	5k-10k	1	3	11	Life Sciences	Y	Yes	0	1
RM002	Research Scientist	2	10	5k-10k	8	4	23	Life Sciences	Y	No	3	3
RM003	Laboratory Technician	1	0	Upto 5k	2	3	15	Other	Y	Yes	3	3
RM004	Research Scientist	1	8	Upto 5k	3	3	11	Life Sciences	Y	Yes	3	3
RM005	Laboratory Technician	1	2	Upto 5k	2	3	12	Medical	Y	No	3	3
RM006	Laboratory Technician	1	7	Upto 5k	2	3	13	Life Sciences	Y	No	2	2
RM007	Laboratory Technician	1	1	Upto 5k	3	4	20	Medical	Y	Yes	3	2
RM008	Laboratory Technician	1	1	Upto 5k	24	4	22	Life Sciences	Y	No	2	3
RM009	Manufacturing Director	3	9	5k-10k	23	4	21	Life Sciences	Y	No	2	3
RM010	Healthcare Representative	2	7	5k-10k	27	3	13	Medical	Y	No	3	2
RM011	Laboratory Technician	1	5	Upto 5k	16	3	13	Medical	Y	No	5	3
RM012	Laboratory Technician	2	9	Upto 5k	15	3	12	Life Sciences	Y	Yes	3	3
RM013	Research Scientist	1	5	Upto 5k	26	3	17	Life Sciences	Y	No	1	2
RM014	Laboratory Technician	1	2	Upto 5k	19	3	11	Medical	Y	No	2	3
RM015	Laboratory Technician	1	4	Upto 5k	24	3	14	Life Sciences	Y	Yes	4	3
RM016	Manufacturing Director	3	10	5k-10k	21	3	11	Life Sciences	Y	No	1	3
RM017	Research Scientist	1	6	Upto 5k	5	3	12	Life Sciences	Y	Yes	5	2
RM018	Laboratory Technician	1	1	Upto 5k	16	3	13	Medical	Y	Yes	2	2
RM019	Manager	4	25	15k+	2	3	16	Life Sciences	Y	No	3	3
RM020	Research Scientist	1	3	Upto 5k	2	3	11	Life Sciences	Y	Yes	3	3
RM021	Manufacturing Director	2	4	Upto 5k	11	3	18	Other	Y	No	5	2
RM022	Sales Representative	1	5	Upto 5k	9	4	23	Life Sciences	Y	No	4	3
RM023	Research Director	3	12	10k-15k	7	3	11	Life Sciences	Y	No	4	3
RM024	Research Scientist	1	0	Upto 5k	15	3	14	Life Sciences	Y	No	6	3
RM025	Research Scientist	1	4	Upto 5k	6	3	11	Medical	Y	No	2	3
RM026	Manager	5	14	15k+	5	3	11	Other	Y	No	3	2
RM027	Research Scientist	1	10	Upto 5k	16	4	22	Life Sciences	Y	Yes	5	3
RM028	Sales Executive	2	9	5k-10k	8	3	11	Marketing	Y	No	2	3
RM029	Healthcare Representative	3	22	10k-15k	7	3	14	Medical	Y	No	4	3
RM030	Manager	5	2	15k+	2	3	12	Marketing	Y	No	2	2
RM031	Laboratory Technician	1	1	Upto 5k	2	3	11	Medical	Y	No	3	3
RM032	Healthcare Representative	2	4	5k-10k	10	3	13	Other	Y	Yes	5	4
RM033	Laboratory Technician	1	10	Upto 5k	9	3	13	Medical	Y	No	5	3

# Attrition Distribution

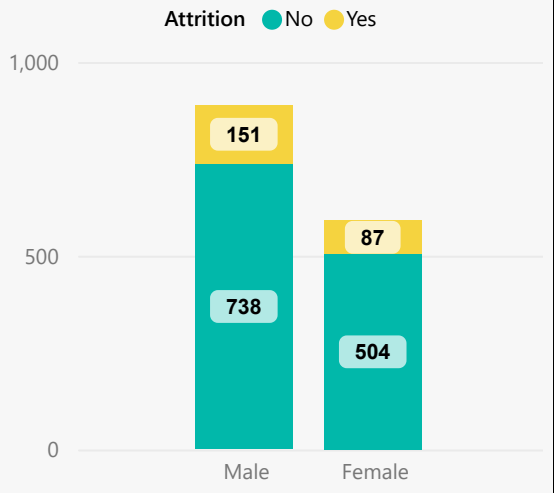
Age Group Distribution



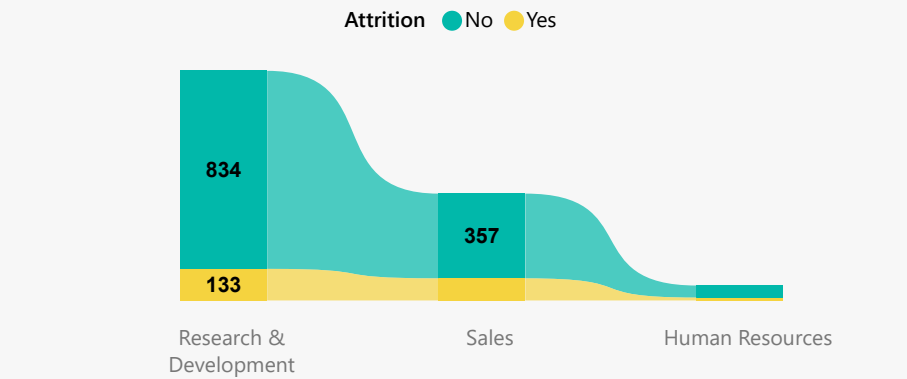
Educational Field Distribution



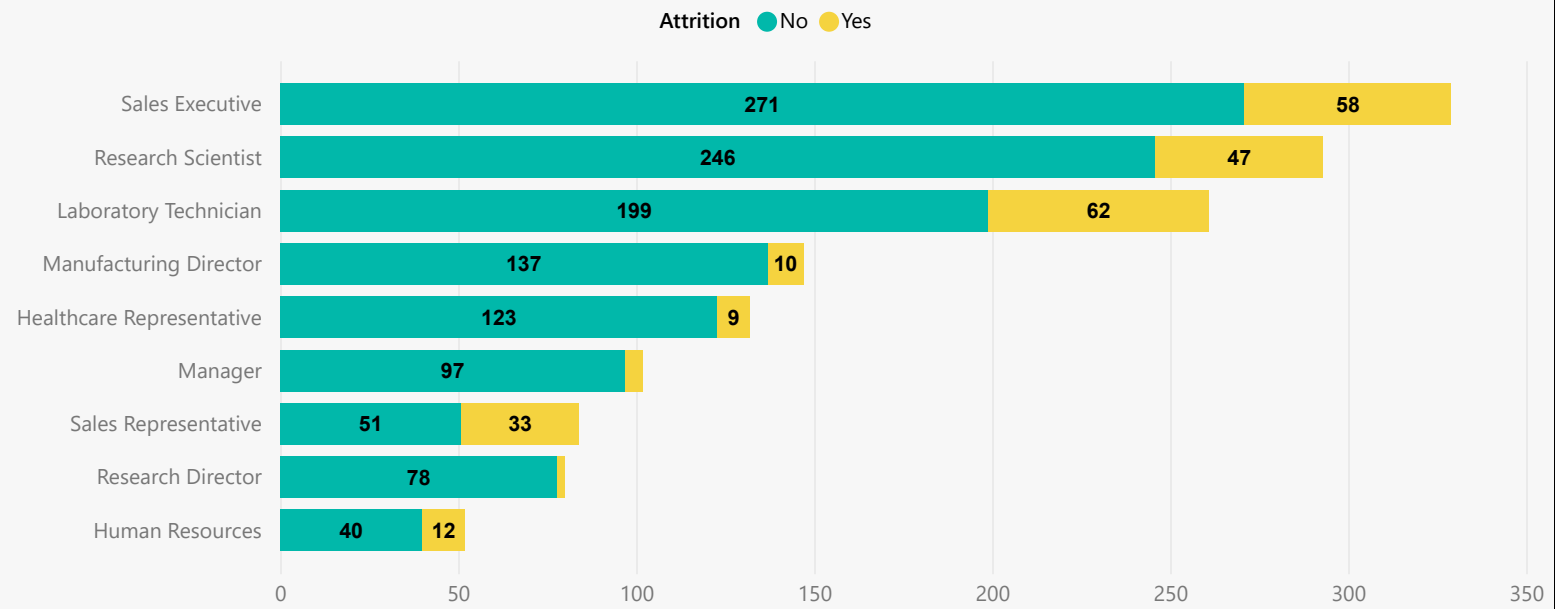
Gender Distribution



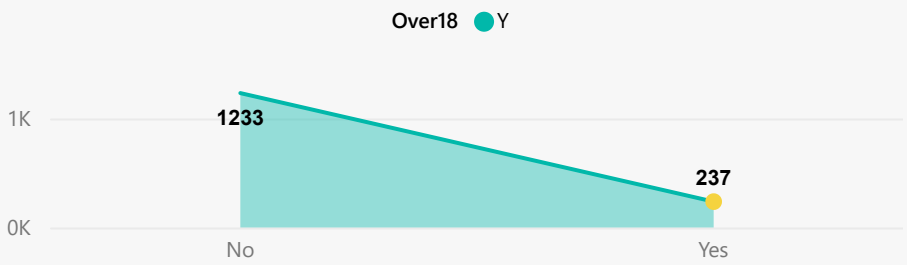
Department Distribution



Job Role Distribution

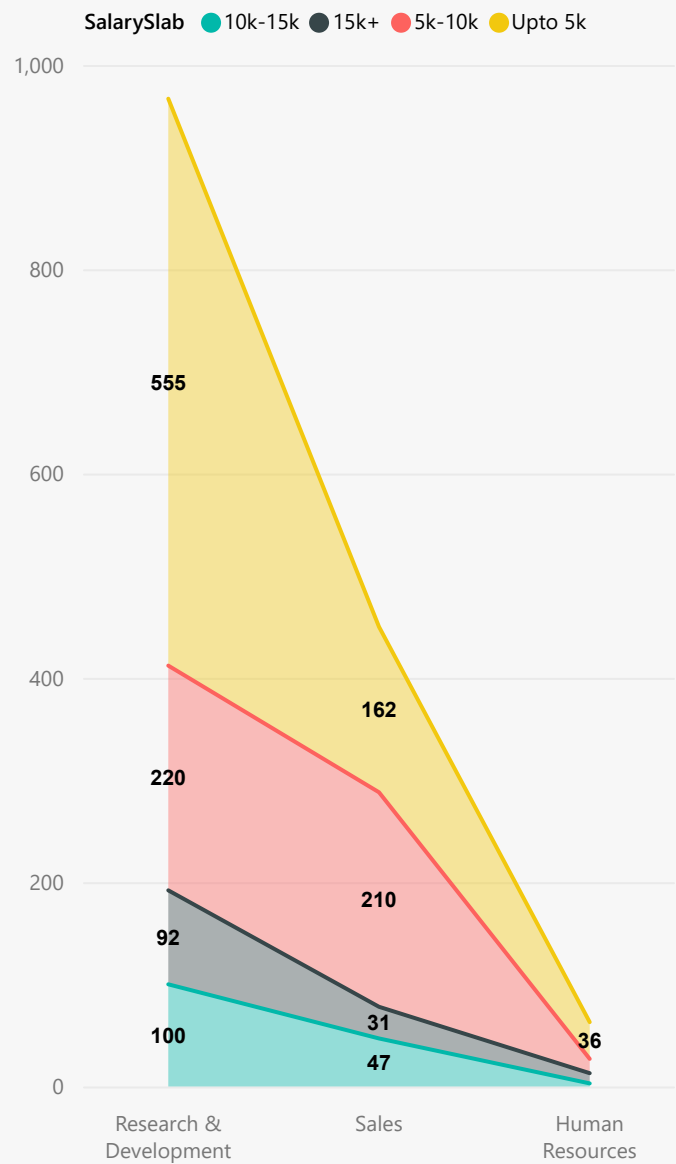


Adults Over 18 Distribution

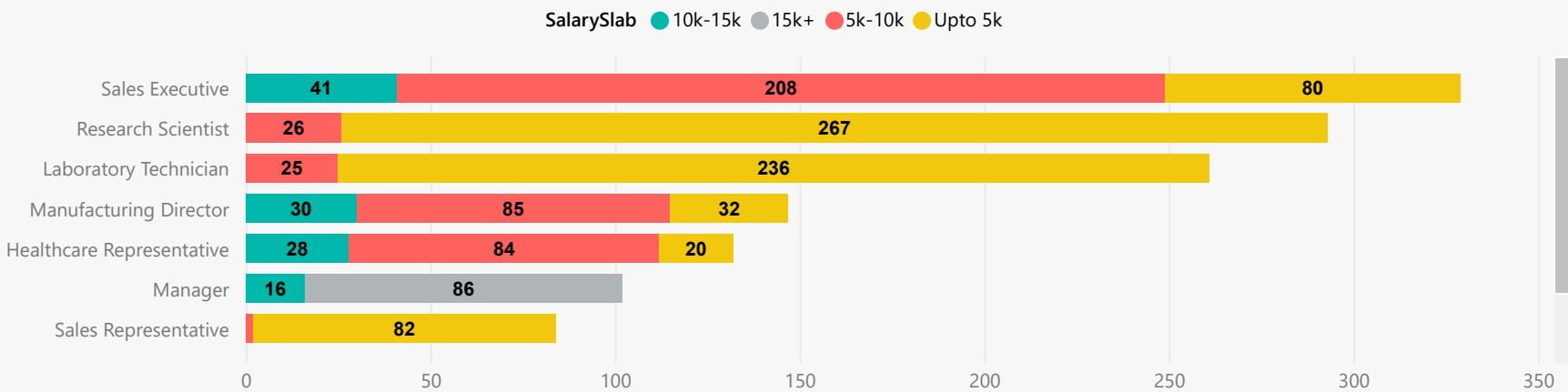


# Salary Parity

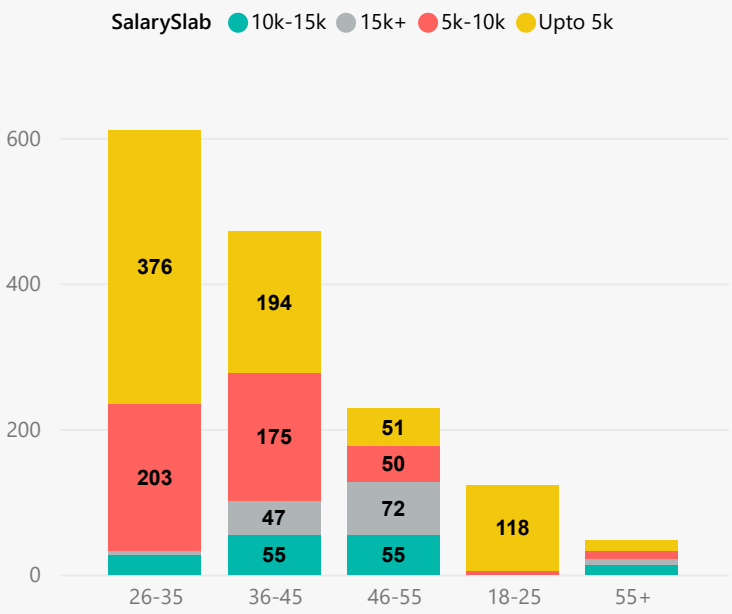
## Department Distribution



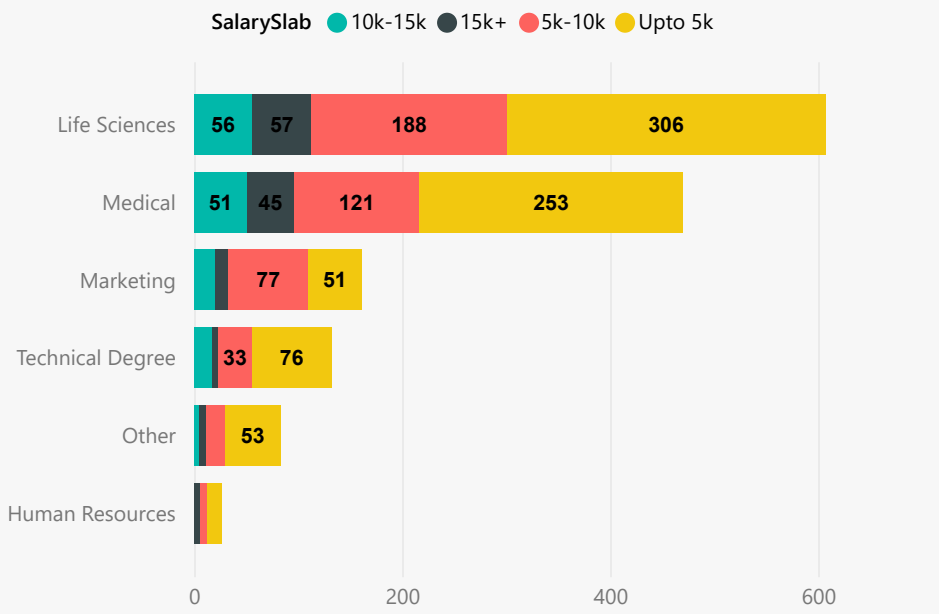
## Job Role Distribution



## Age Group Distribution



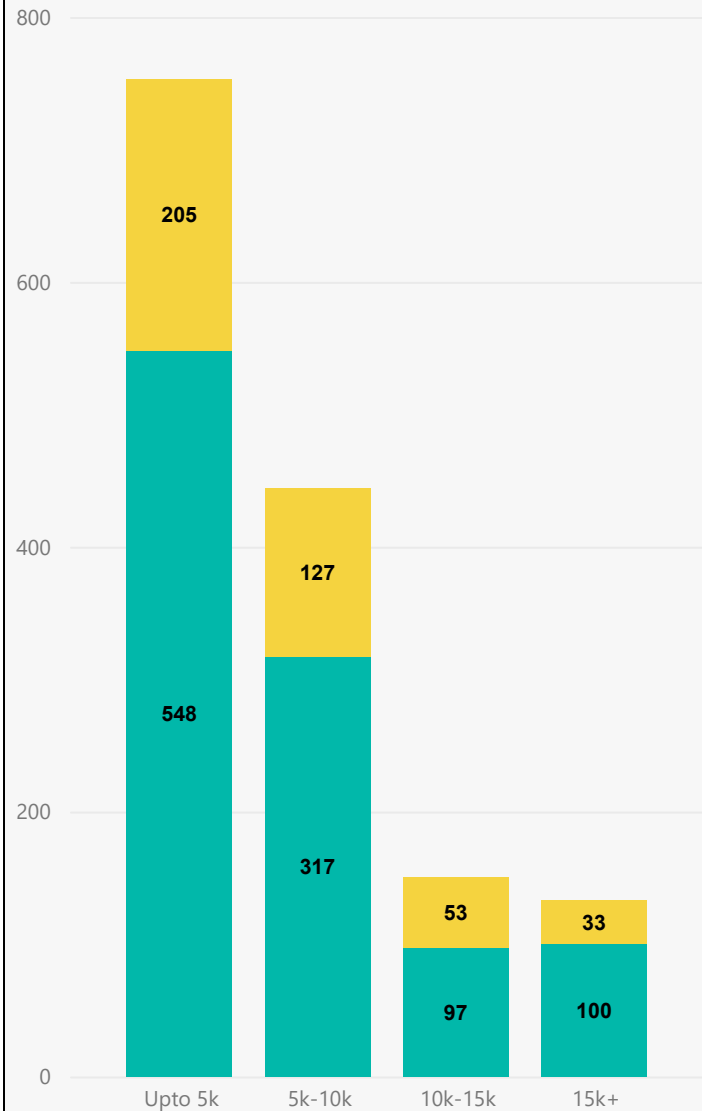
## Educational Field Distribution



# Overtime

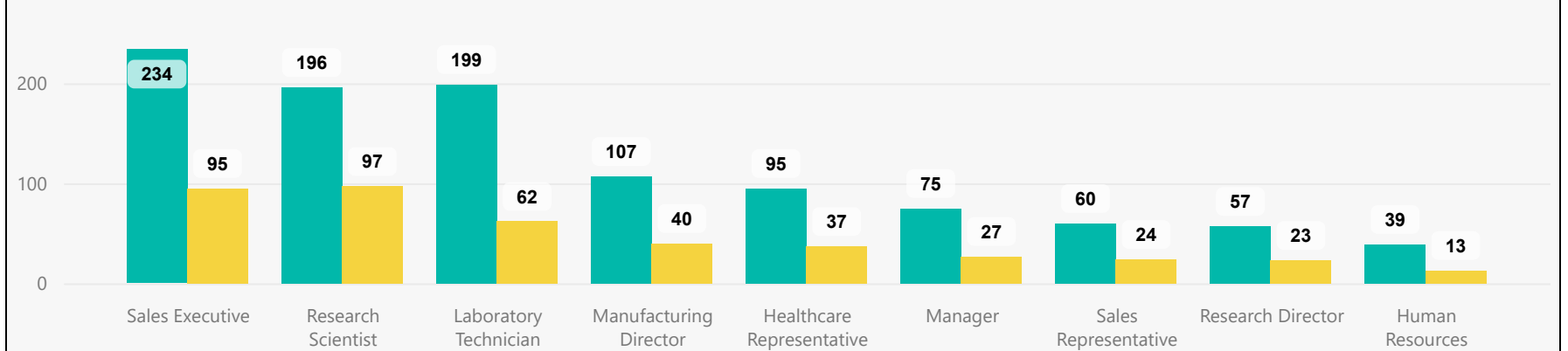
## Overtime Distribution

OverTime ● No ● Yes



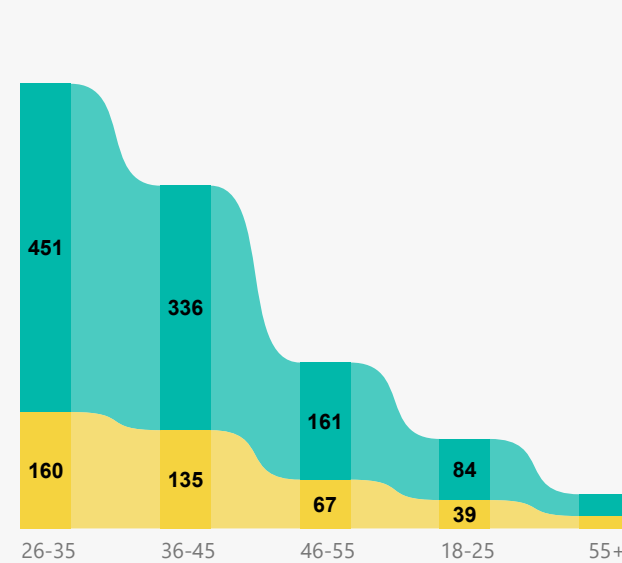
## Job Role Distribution

OverTime ● No ● Yes



## Age Group Distribution

OverTime ● No ● Yes



## Educational Field Distribution

OverTime ● No ● Yes

