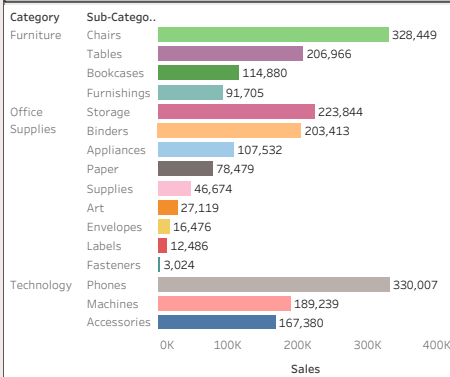


Sample SuperStore(Harshal_Zade)

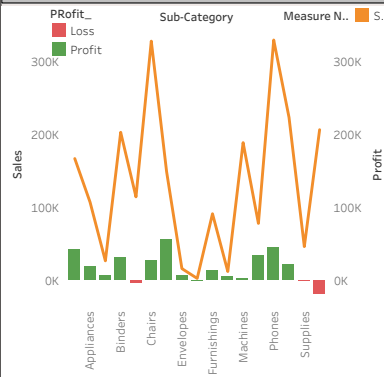
Category
☒ Furniture
☒ Office Supplies
☒ Technology

Sub-Category
☐ Accessories
☐ Appliances
☐ Art
☐ Binders
☐ Bookcases
☐ Chairs
☐ Copiers
☐ Envelopes
☐ Fasteners
☐ Furnishings
☐ Labels
☐ Machines
☐ Paper

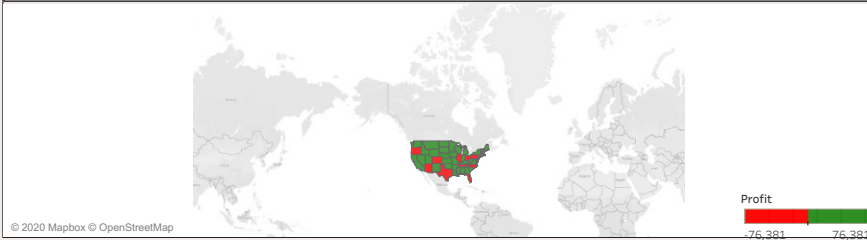
Sales By Category



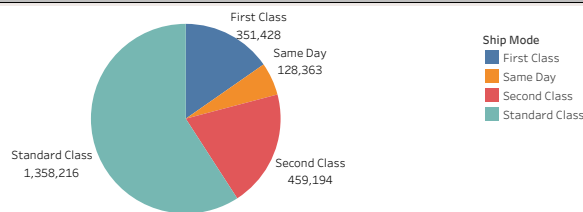
Sales And Profit by Each Subcategory



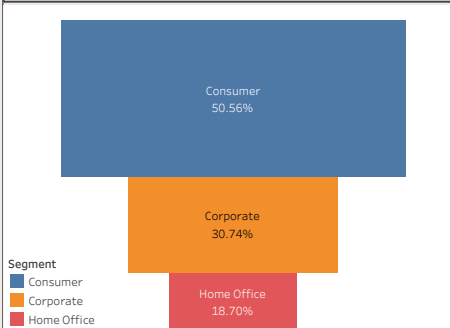
Profit/Loss By Country and State



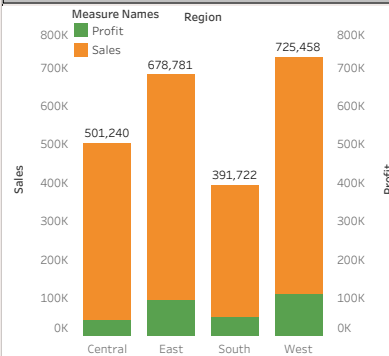
Pie chart showing Total sales by each Ship Mode



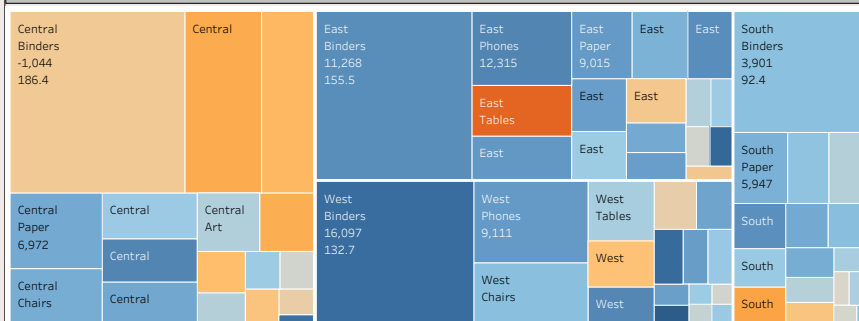
Funnel chart which can show Total Percentage of sales by Segment.



Sale and Profit By Region



Discount and Profit by Each Region and Product Of Sub-Category



Profit
-11,025 19,327