

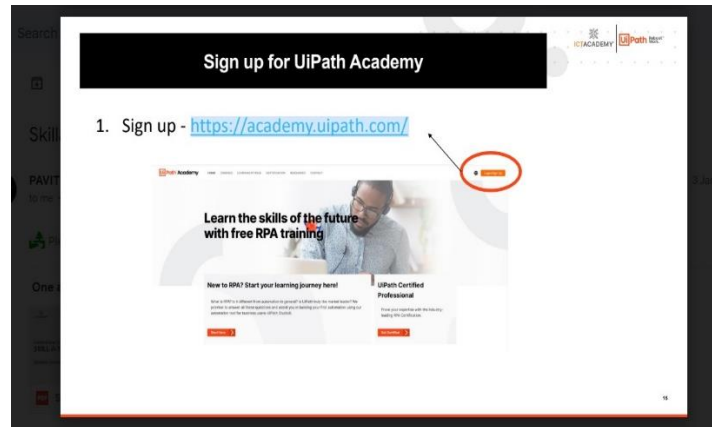
SKILL -A -THON – ROUND 1

STEP 1: Go to the ICT Academy event site via ((<https://www.ictacademy.in/skillathon/>)).

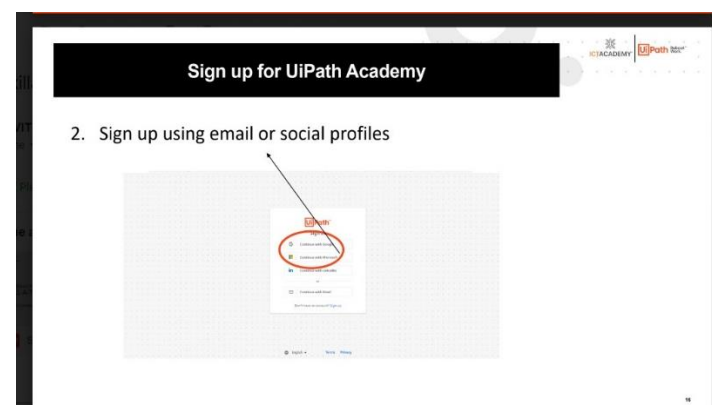
STEP 2: If you registered already use the same mail id. If not, register again via above link.

STEP 3: Now sign up to the academy via (<https://academy.uipath.com/>)

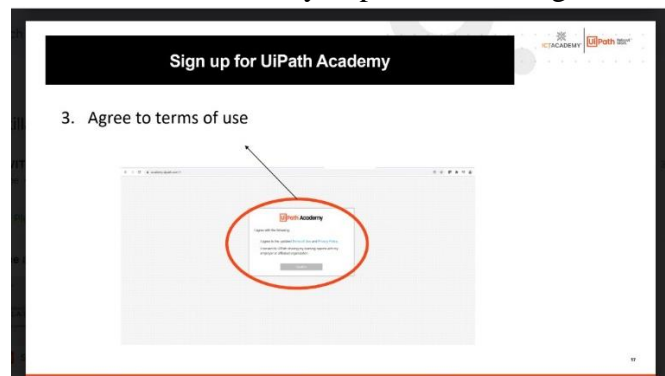
STEP 4: Click login/sign up.



STEP 5: Now choose your field (continue with google)



STEP 6: Choose the same mail id which you provided for registration and Click confirm.



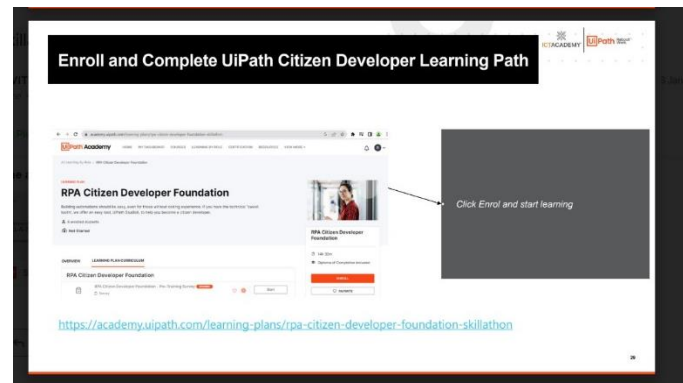
SKILL -A -THON – ROUND 1

STEP 7: Now fill the basic details like name, company,job,country and click update.

(NOTE: Company: enter college name, Job: enter student)

STEP 8: Now go to this url(<https://academy.uipath.com/learning-plans/rpa-citizen-developer-foundation-skillathon>)

STEP 9: Give enroll and start learn now



STEP 10:Start learning to all the 11 small courses by clicking start learning now button.And complete all the courses.

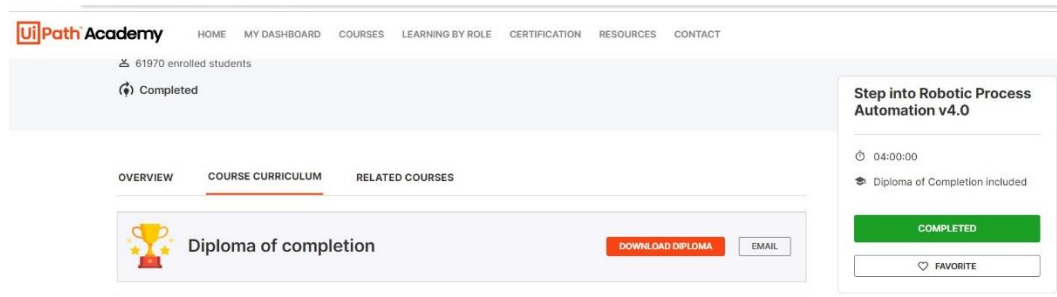


NOTE:

- In all the courses there will be an option CHECK YOUR KNOWLEDGE . Attend the quiz and score above 80%. Once you complete this quiz you will get the certificate. (There is no limitation on no.of attempts of the quiz).

SKILL -A -THON – ROUND 1

- After completing each course you should fill the feedback form to download your certificate.



- Click download diploma/ email to view your certificate.
- Keep your certificates safely for round 2.