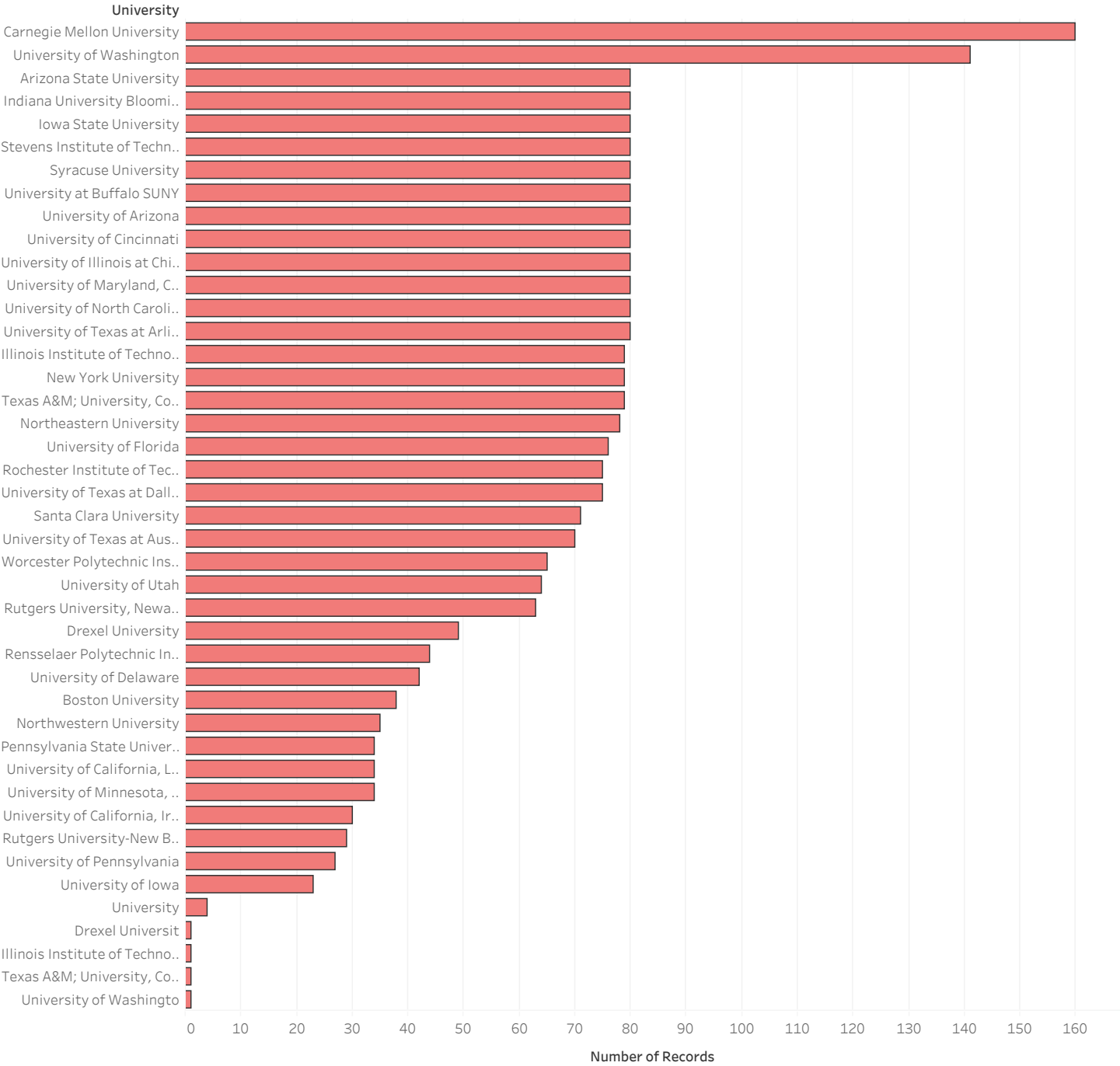
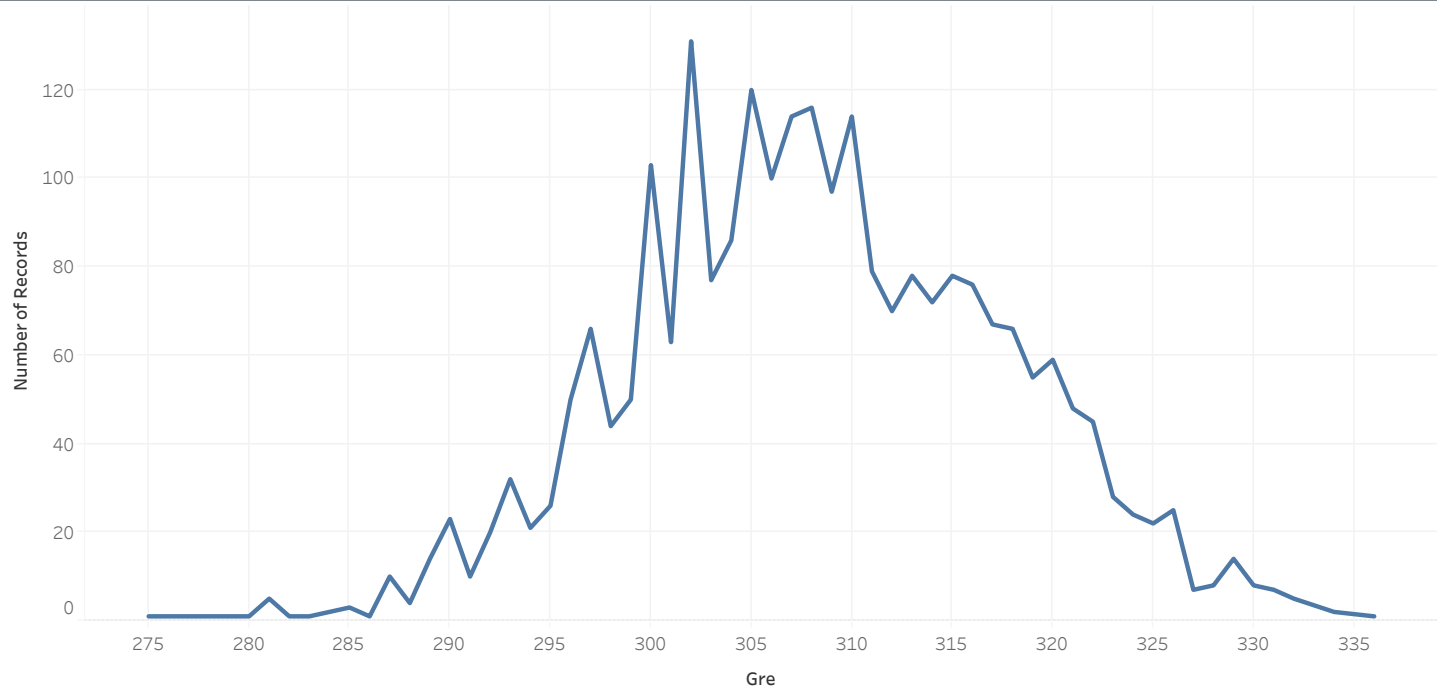


University and Number of Applicants



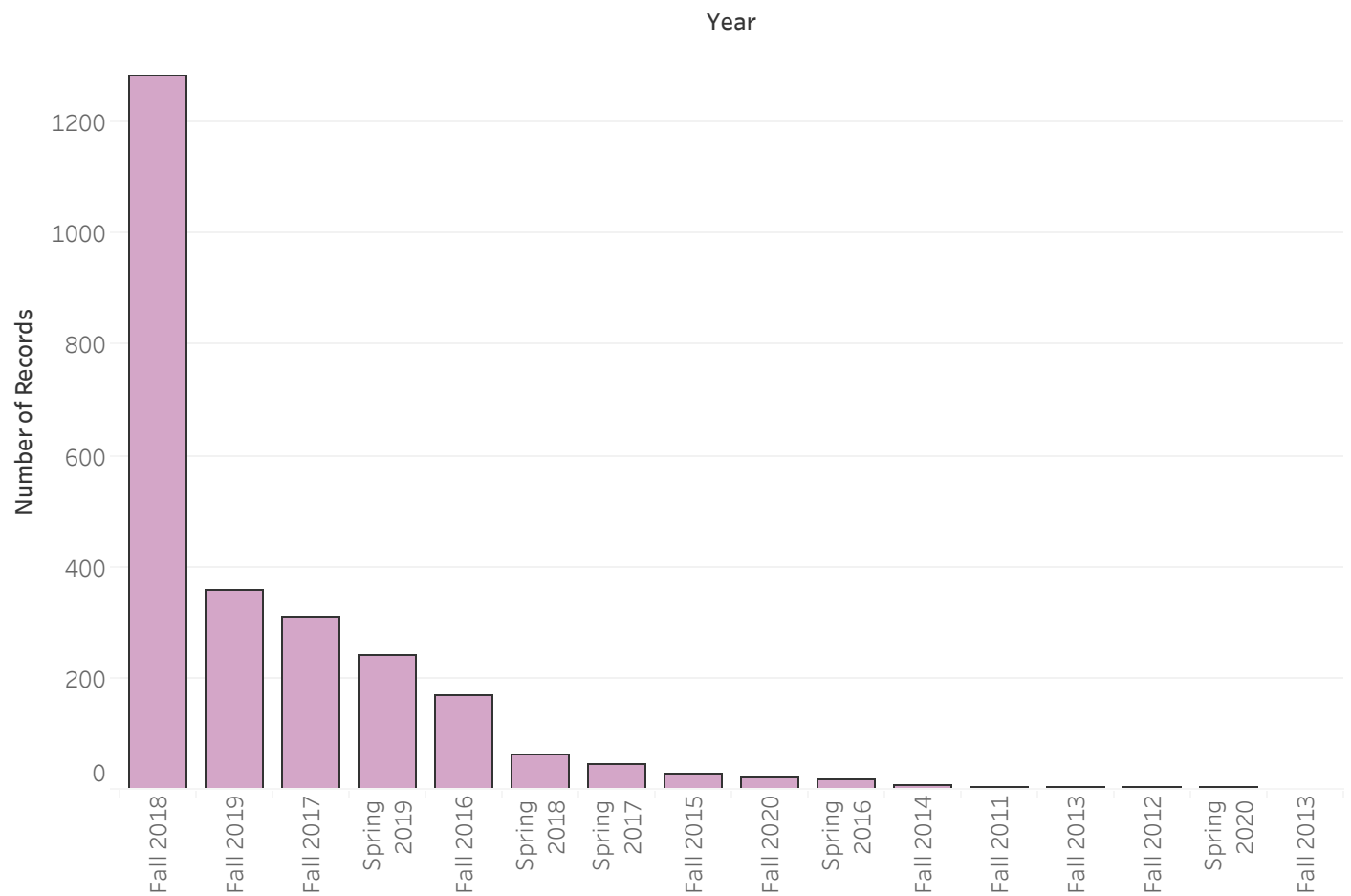
Sum of Number of Records for each University. The view is filtered on University, which excludes Syracuse University Management Information System.

GRE Scores of MIS applicants



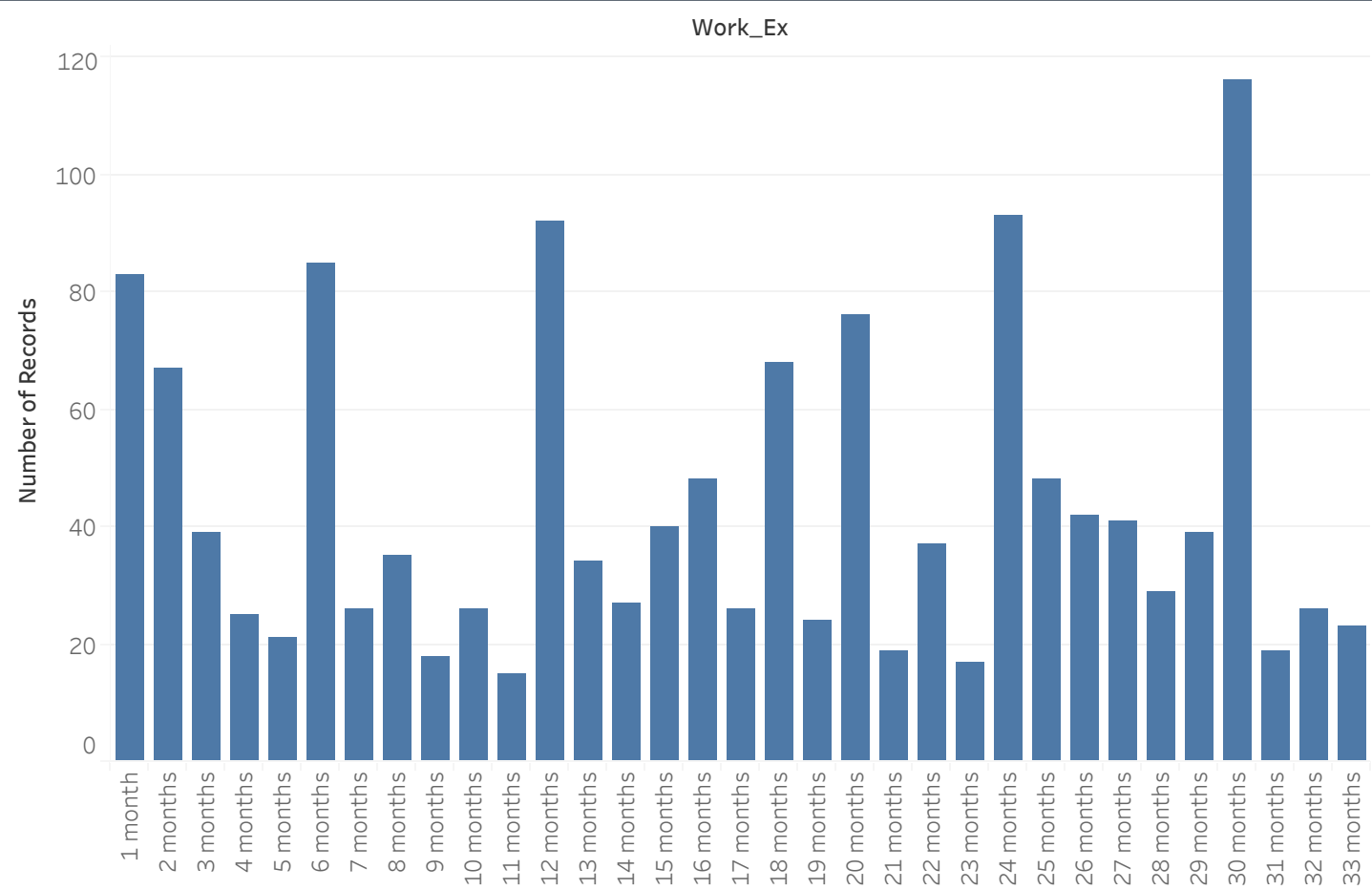
The trend of sum of Number of Records for Gre. The view is filtered on Gre, which keeps non-Null values only.

Target Year of the Applicants



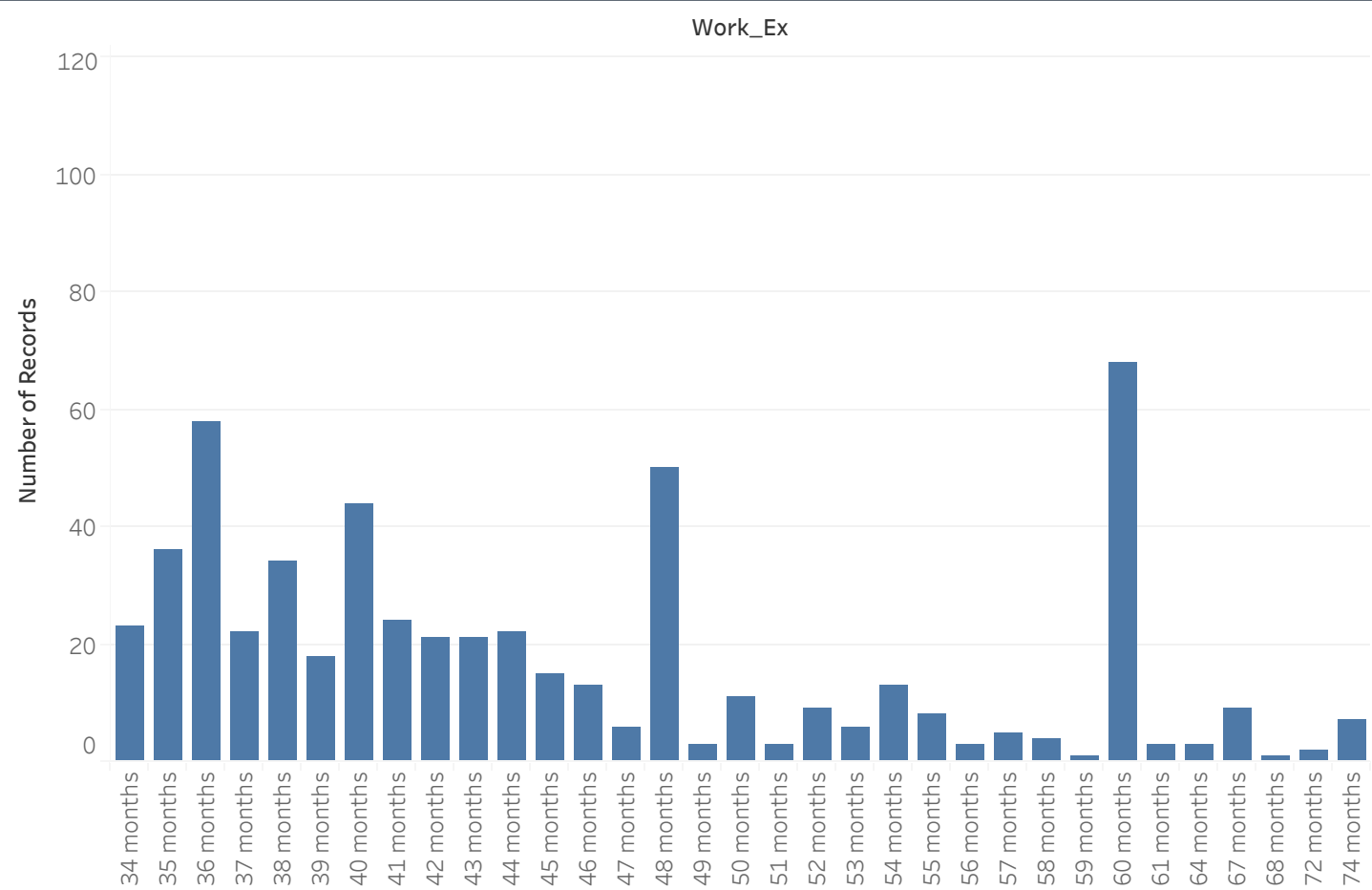
Sum of Number of Records for each Year. The view is filtered on Year, which excludes Admit, Interested, Reject, Status and Year.

WORK Experience of the Applicants



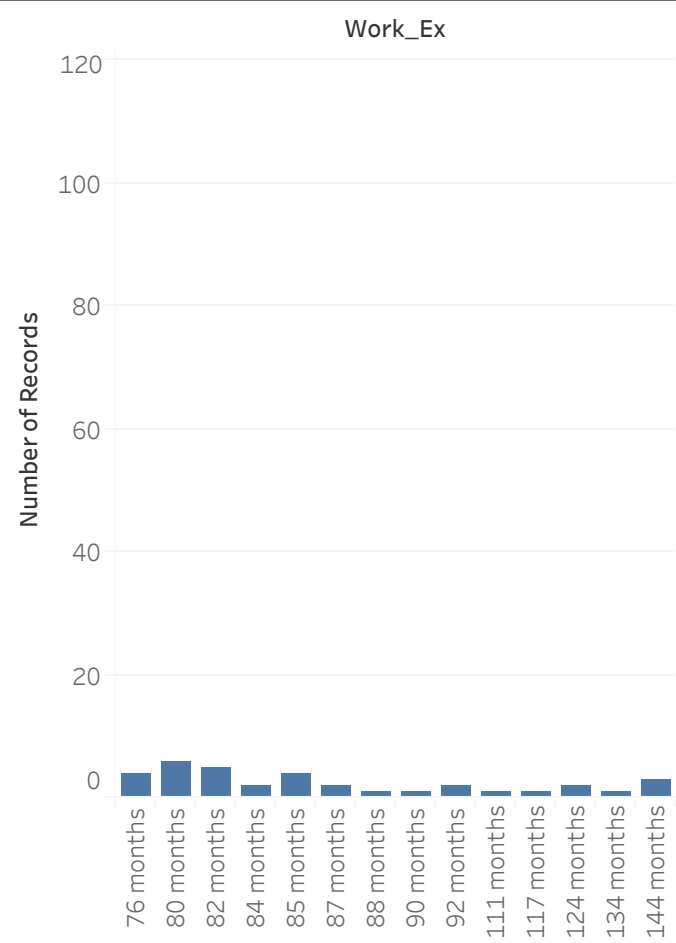
Sum of Number of Records for each Work_Ex. The view is filtered on Work_Ex, which keeps 80 of 122 members.

WORK Experience of the Applicants



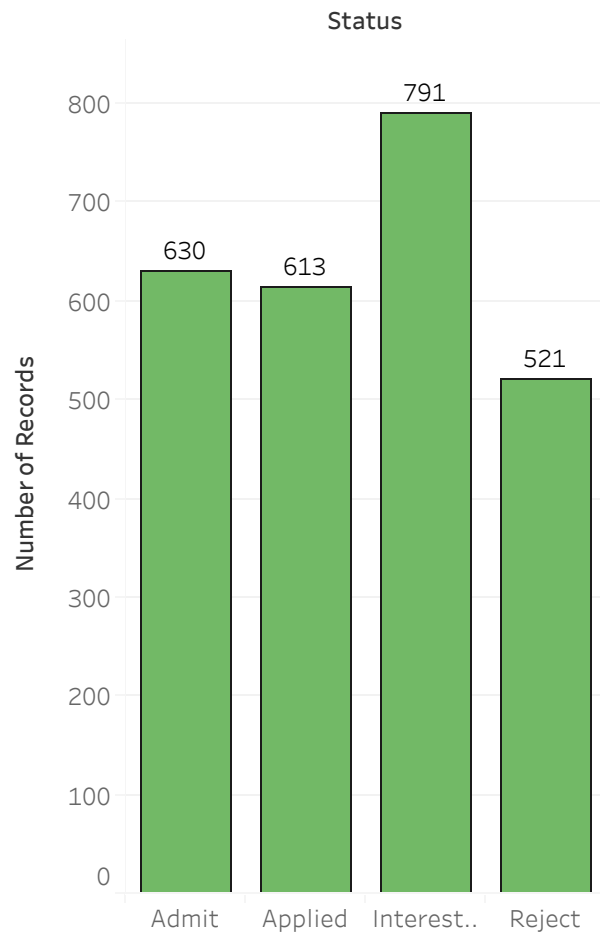
Sum of Number of Records for each Work_Ex. The view is filtered on Work_Ex, which keeps 80 of 122 members.

WORK Experience of the Applicants



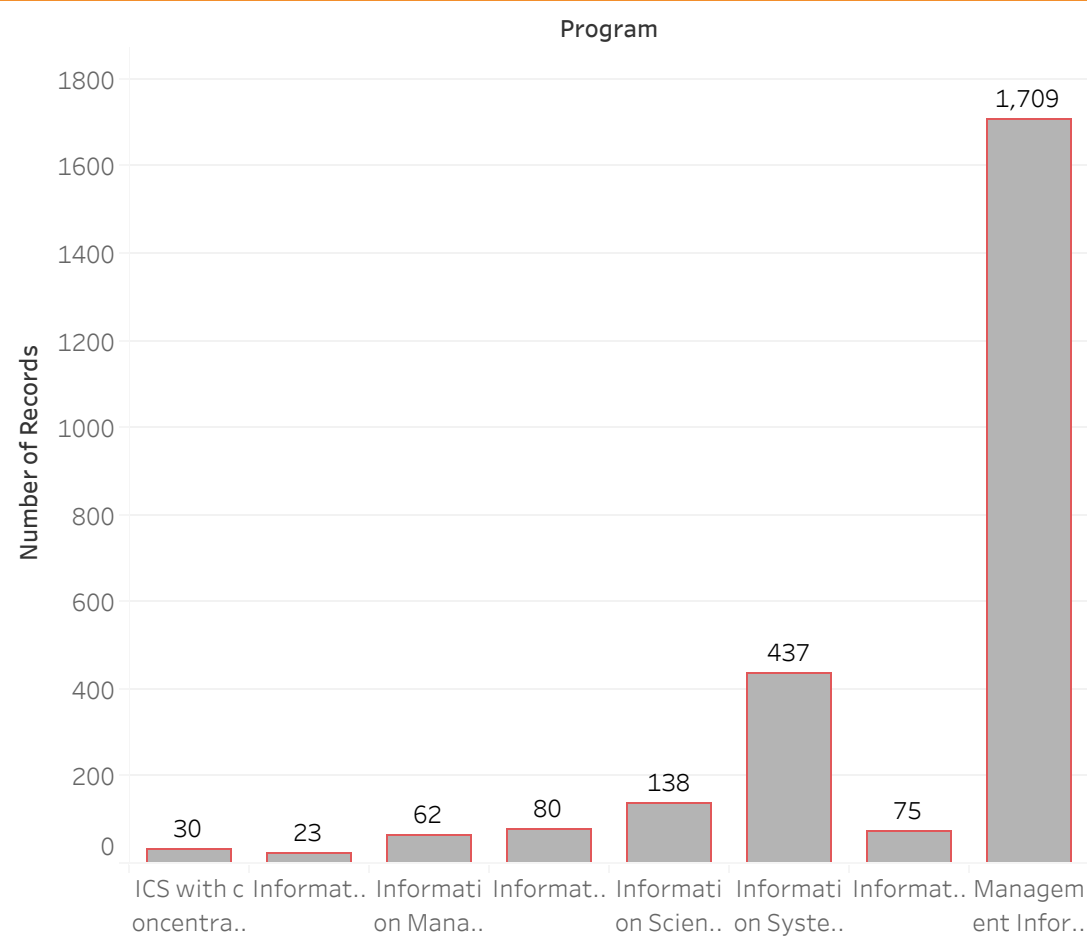
Sum of Number of Records for each Work_Ex. The view is filtered on Work_Ex, which keeps 80 of 122 members.

Status of the Application



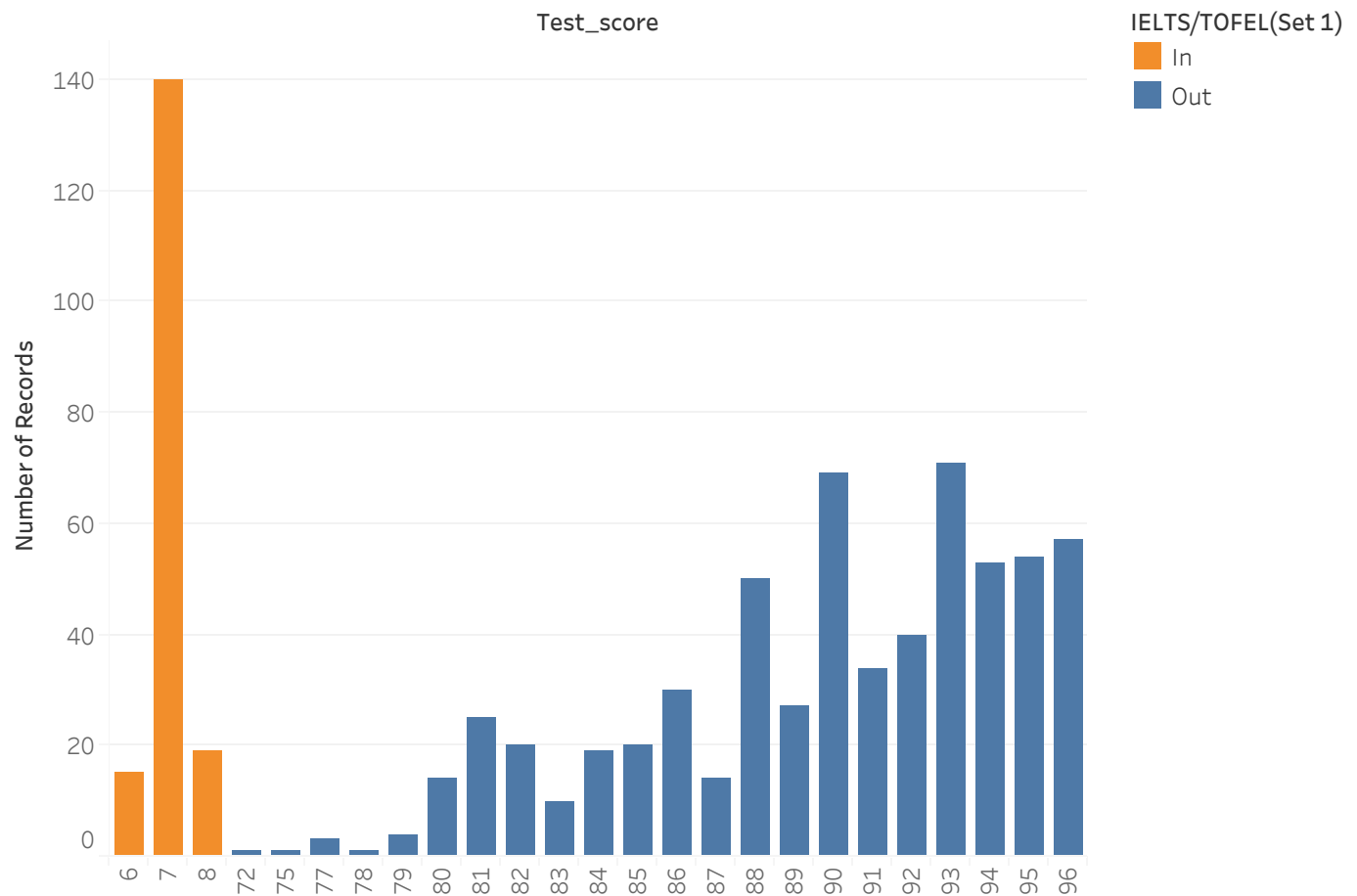
Sum of Number of Records for each Status. The view is filtered on Status, which keeps Admit, Applied, Interested and Reject.

Different Program names of MIS



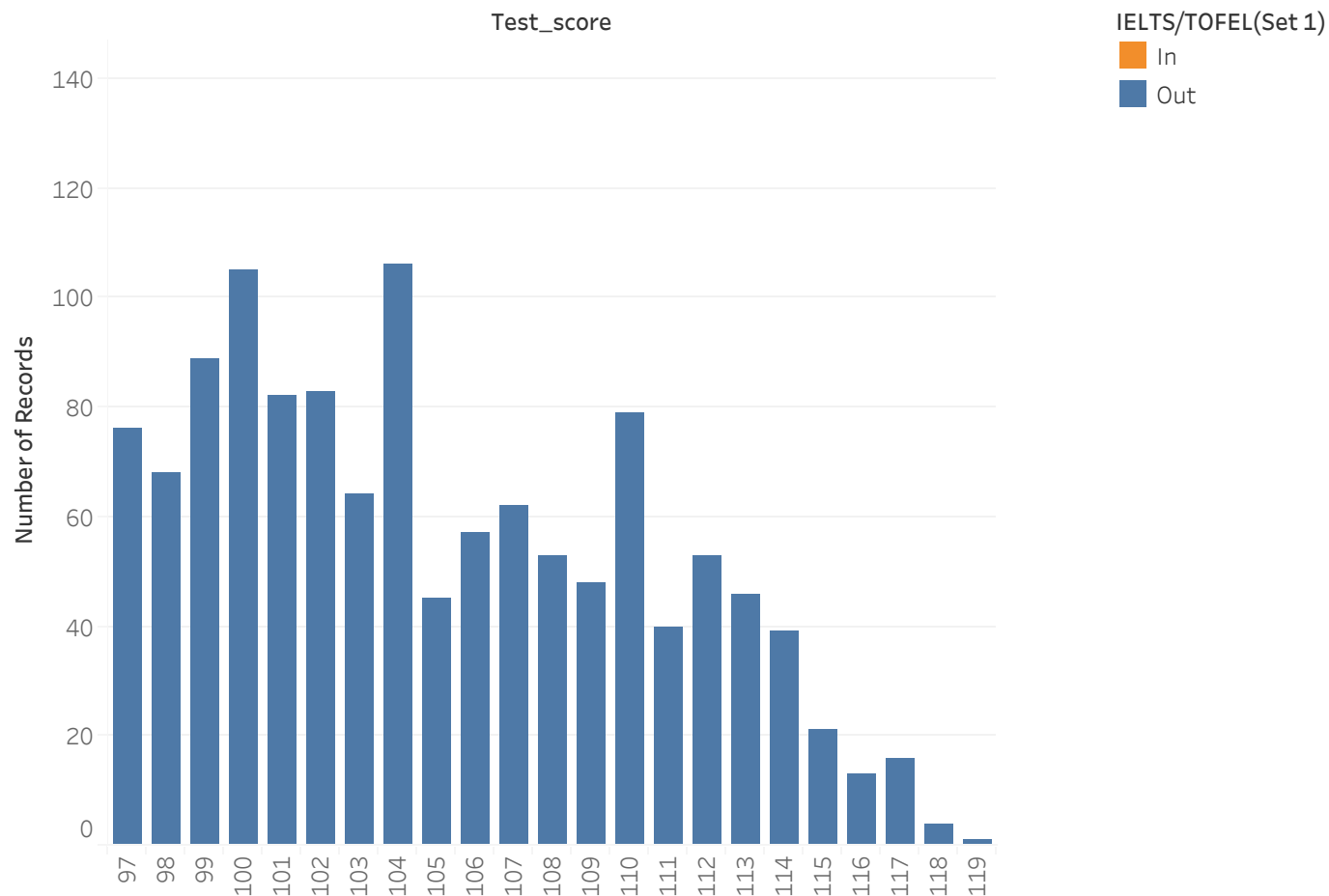
Sum of Number of Records for each Program. The view is filtered on Program, which keeps 8 of 15 members.

IELTS(ORANGE) & TOFEL(Blue) exams with Scores



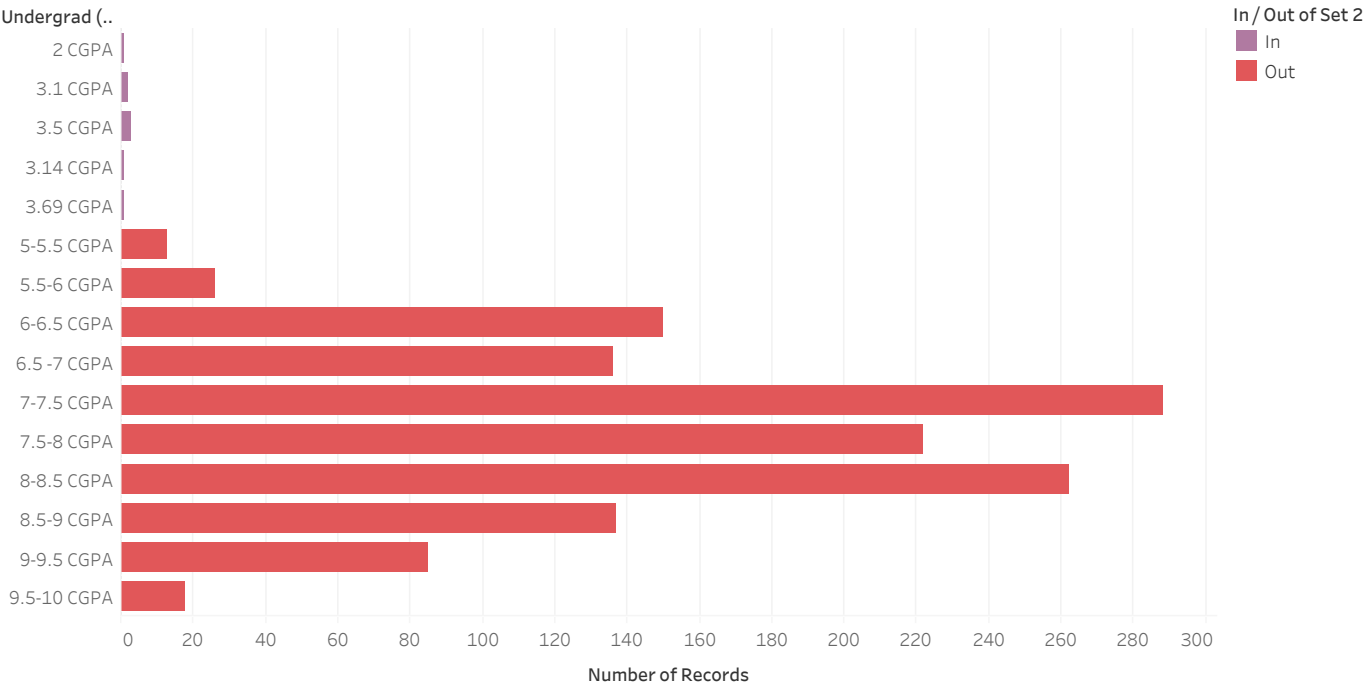
Sum of Number of Records for each Test_score. Color shows details about In / Out of Set 1. The data is filtered on Eng_test, which keeps IELTS and TOEFL. The view is filtered on Test_score, which excludes Null and 0.

IELTS(ORANGE) & TOFEL(Blue) exams with Scores



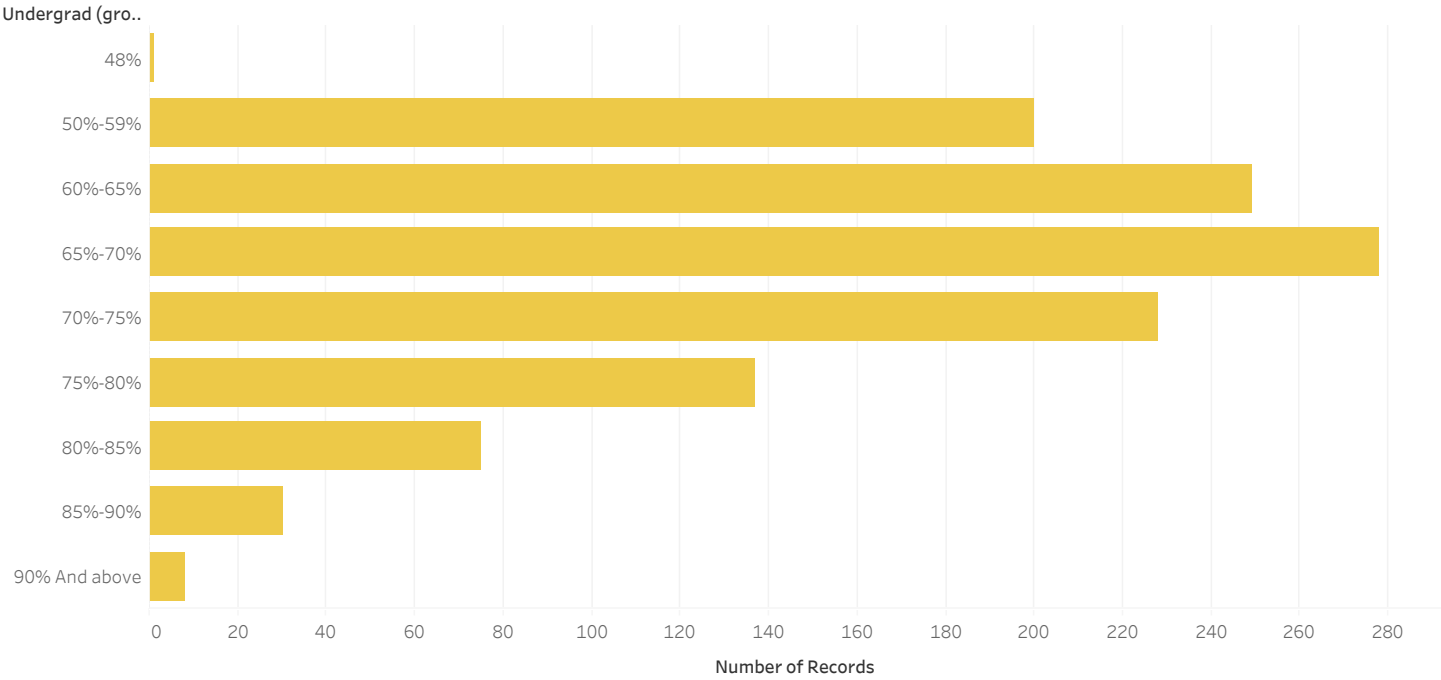
Sum of Number of Records for each Test_score. Color shows details about In / Out of Set 1. The data is filtered on Eng_test, which keeps IELTS and TOEFL. The view is filtered on Test_score, which excludes Null and 0.

CGPA on 4(Purple) & CGPA on 10(Red)



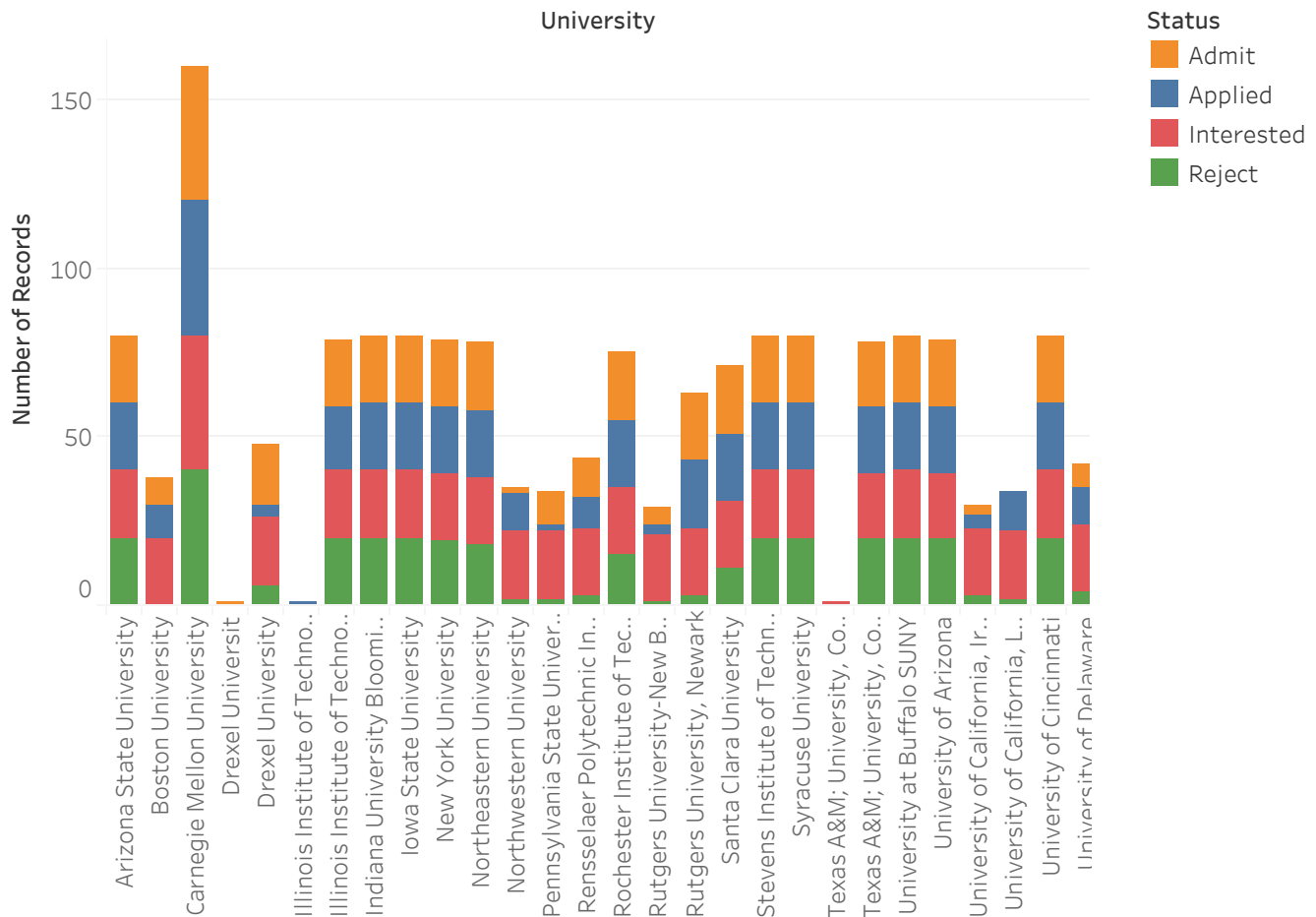
Sum of Number of Records for each Undergrad (group) 1. Color shows details about In / Out of Set 2. The data is filtered on Undergrad, which keeps 302 of 574 members.

Ungergrad Percentage



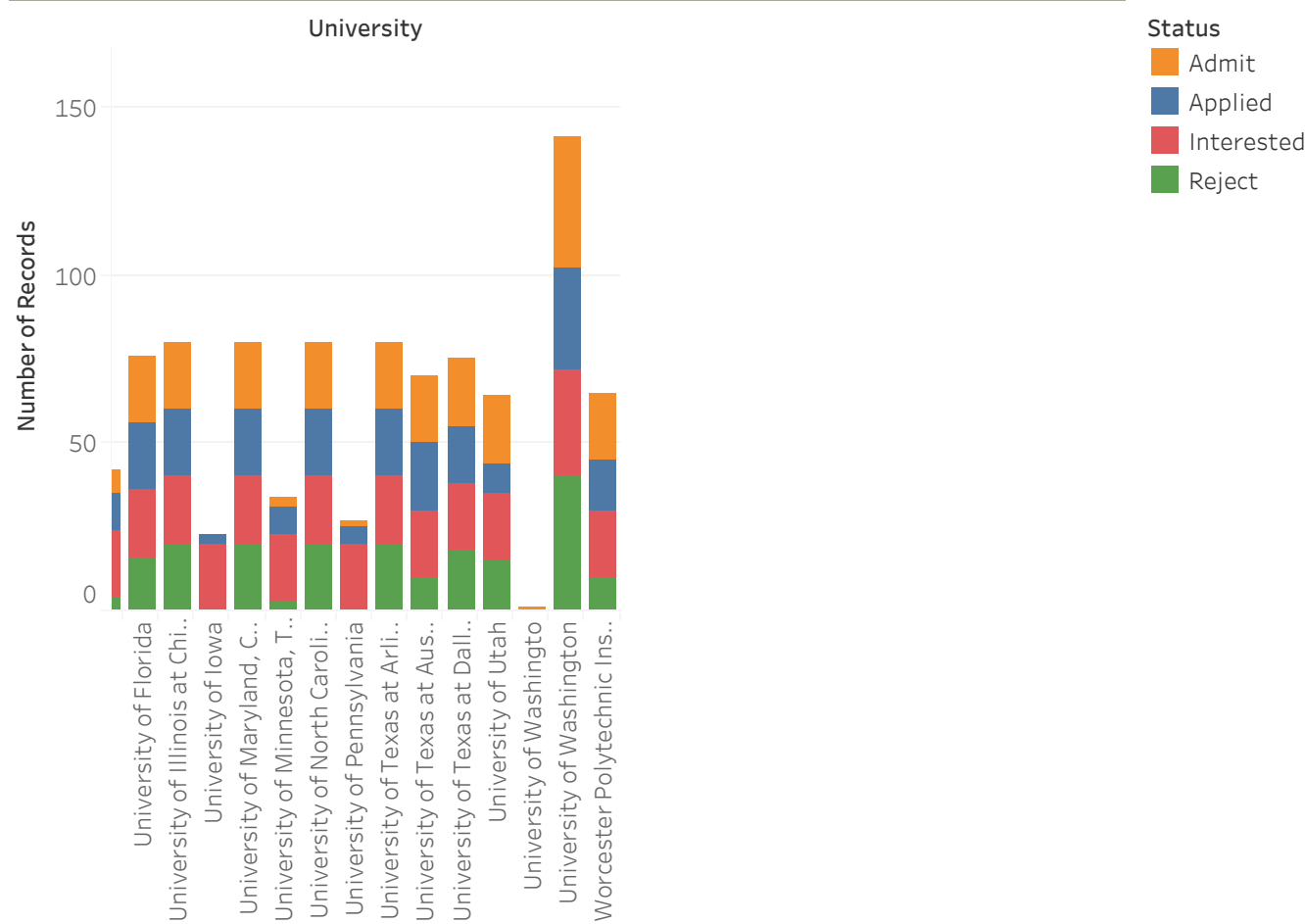
Sum of Number of Records for each Undergrad (group). The data is filtered on Undergrad, which keeps 271 of 574 members. The view is filtered on Undergrad (group), which excludes NA, Undergrad, UNDERGRAD and Undergrad_score.

Different Status w.r.t University!



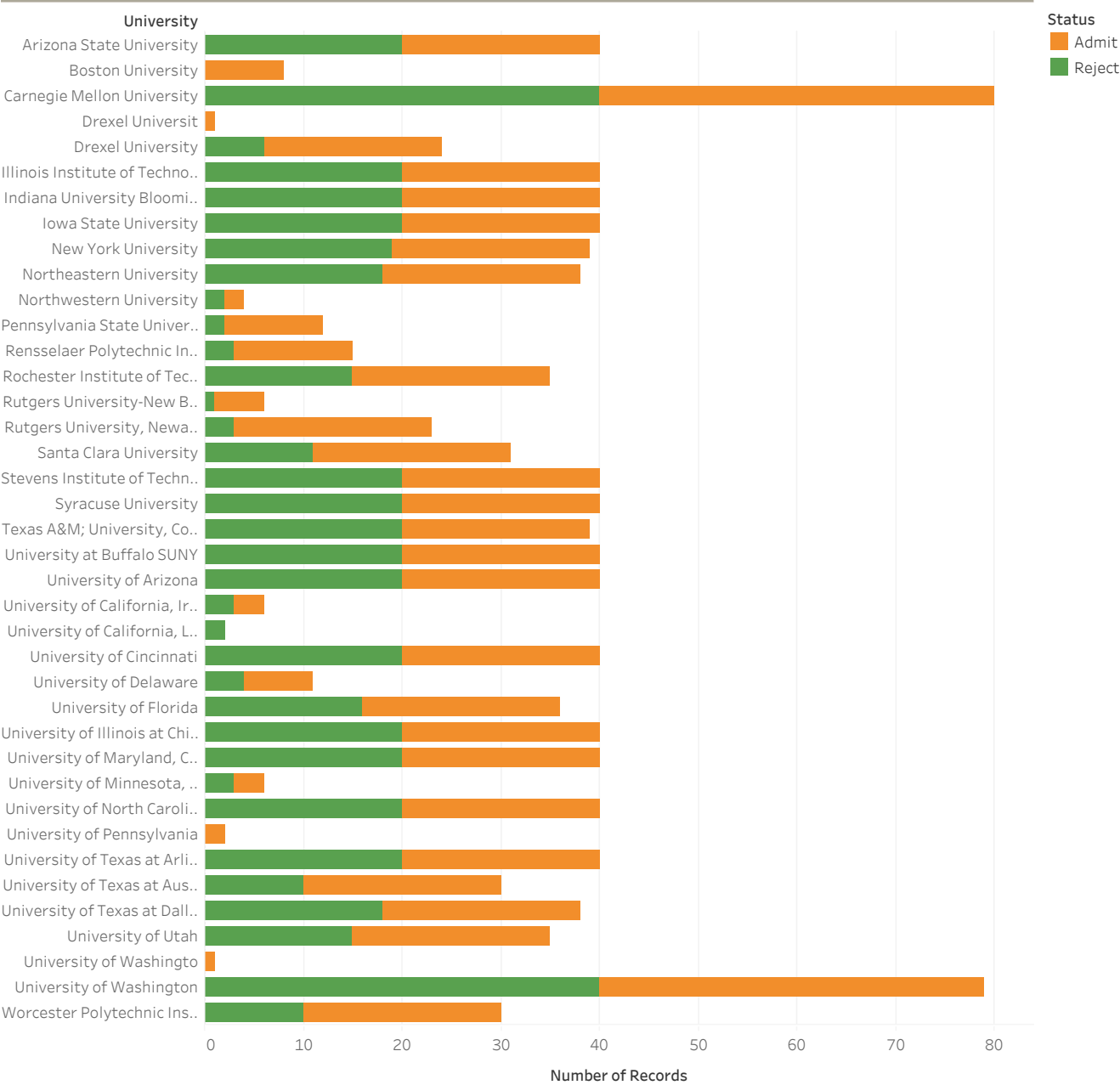
Sum of Number of Records for each University. Color shows details about Status. The view is filtered on University and Status. The University filter excludes Syracuse University Management Information System. The Status filter keeps Admit, Applied, Interested and Reject.

Different Status w.r.t University!



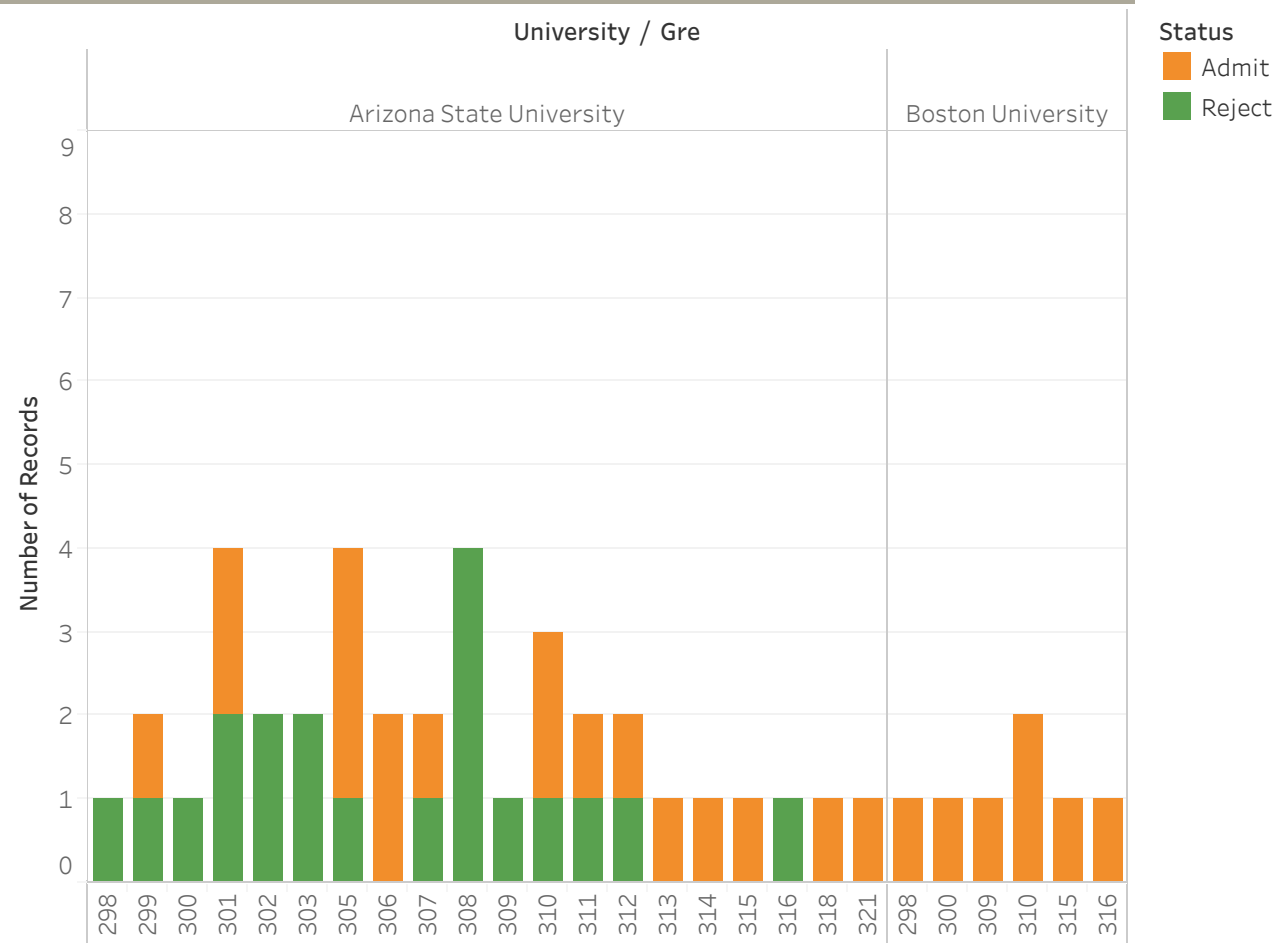
Sum of Number of Records for each University. Color shows details about Status. The view is filtered on University and Status. The University filter excludes Syracuse University Management Information System. The Status filter keeps Admit, Applied, Interested and Reject.

Admits & Rejects



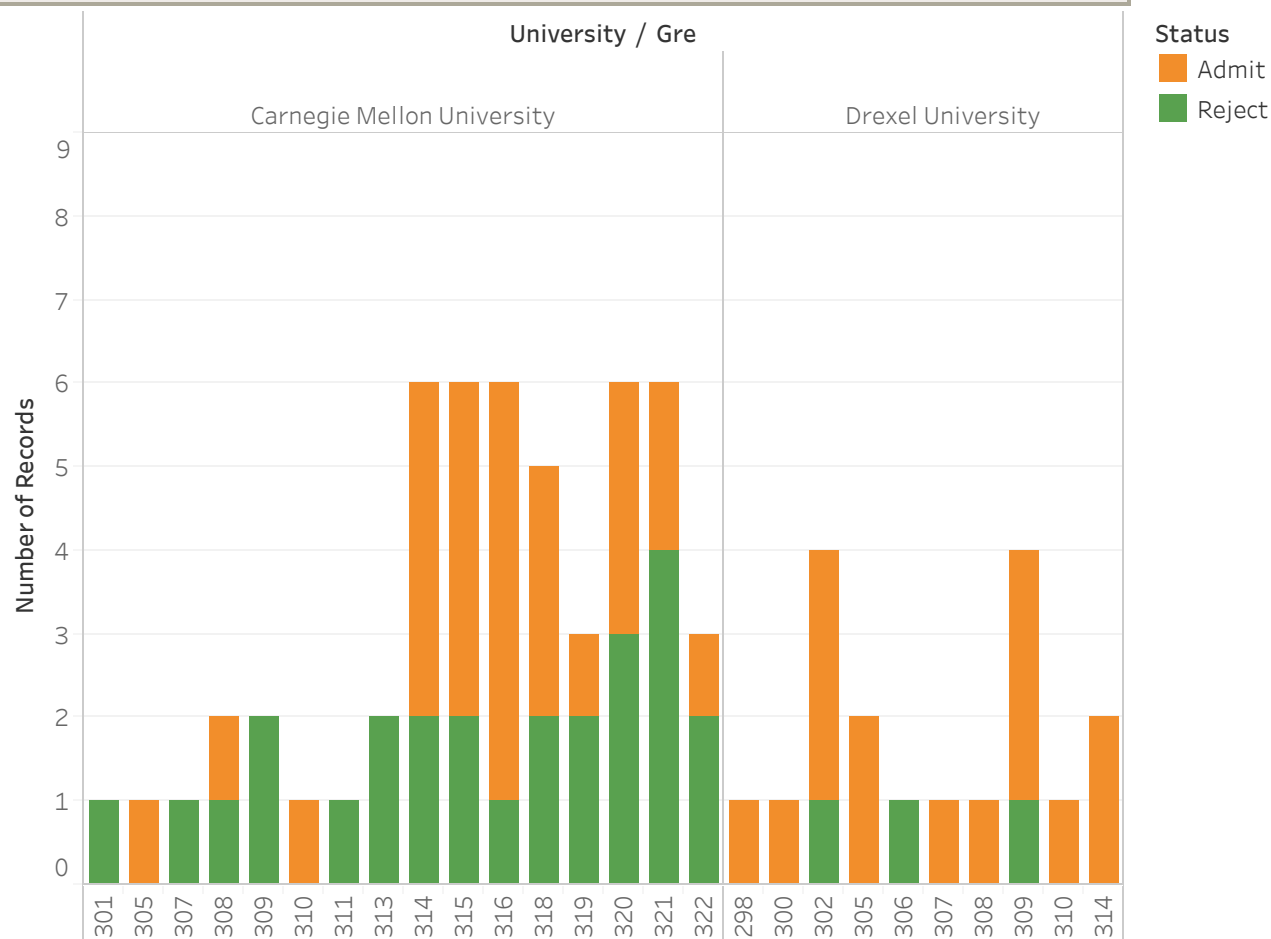
Sum of Number of Records for each University. Color shows details about Status. The view is filtered on Status, which keeps Admit and Reject.

Admits & Rejects w.r.t Gre Score



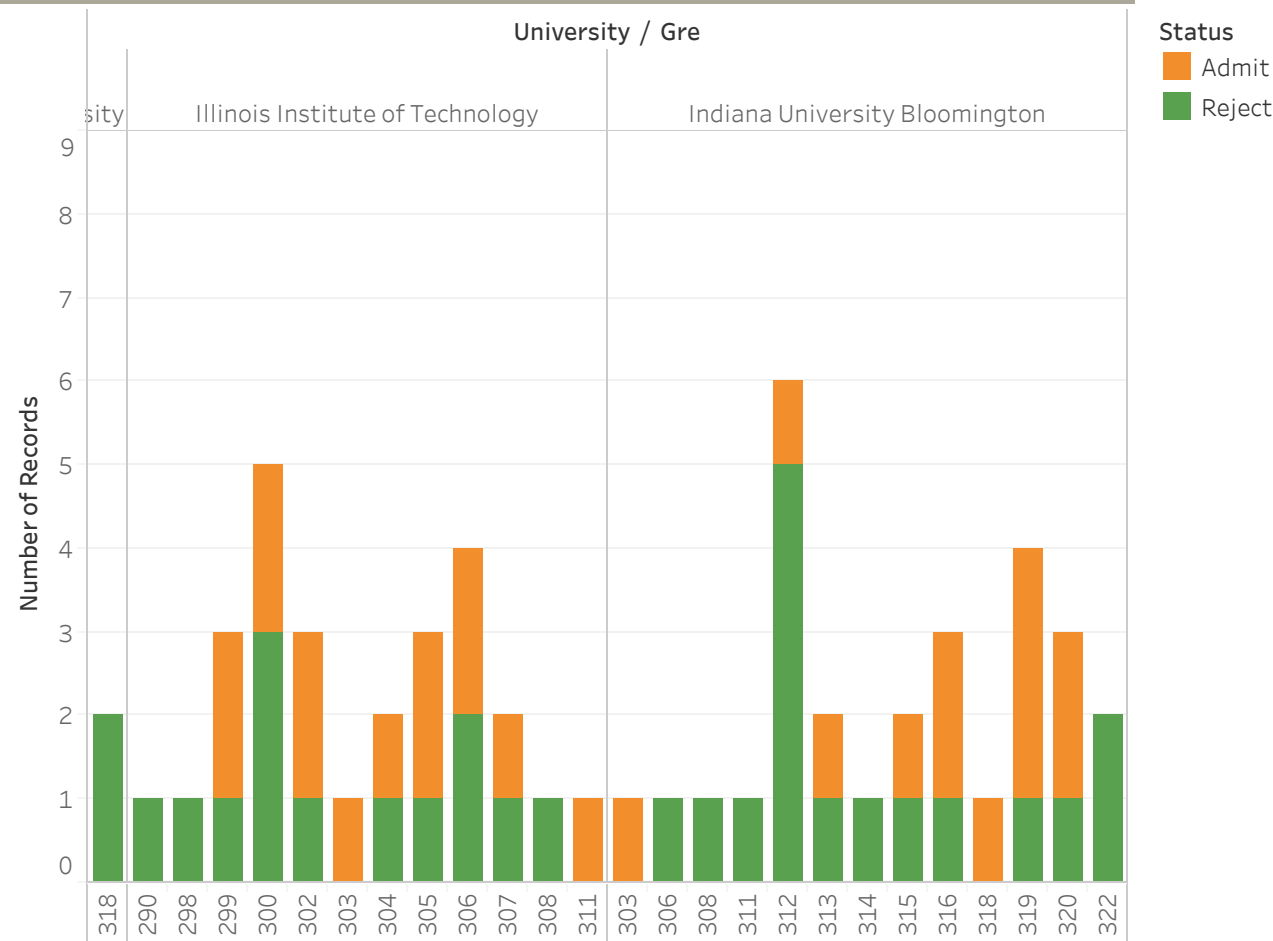
Sum of Number of Records for each Gre broken down by University. Color shows details about Status. The view is filtered on University, Gre and Status. The University filter keeps 37 of 44 members. The Gre filter keeps 25 of 58 members. The Status filter keeps Admit and Reject.

Admits & Rejects w.r.t Gre Score



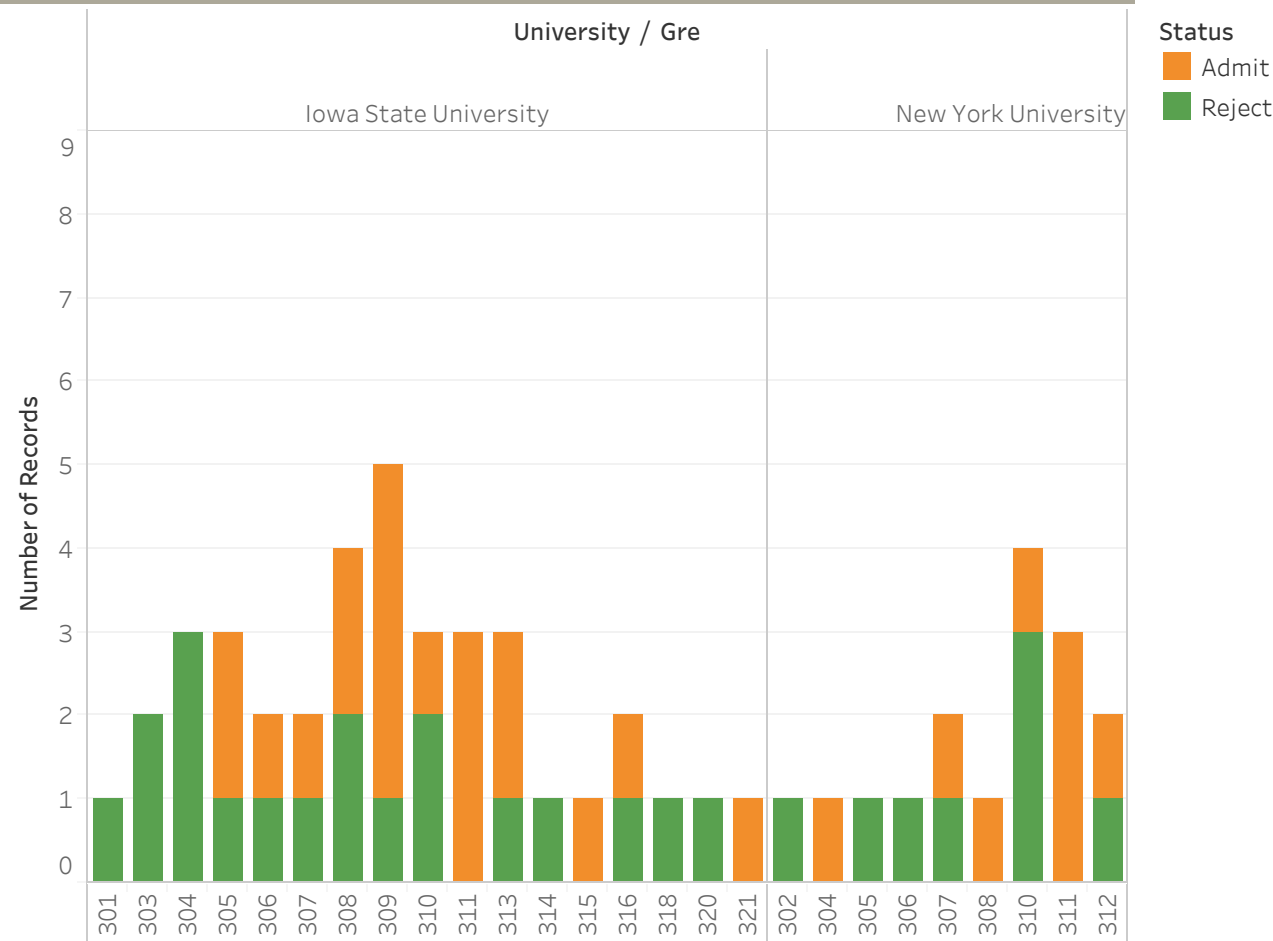
Sum of Number of Records for each Gre broken down by University. Color shows details about Status. The view is filtered on University, Gre and Status. The University filter keeps 37 of 44 members. The Gre filter keeps 25 of 58 members. The Status filter keeps Admit and Reject.

Admits & Rejects w.r.t Gre Score



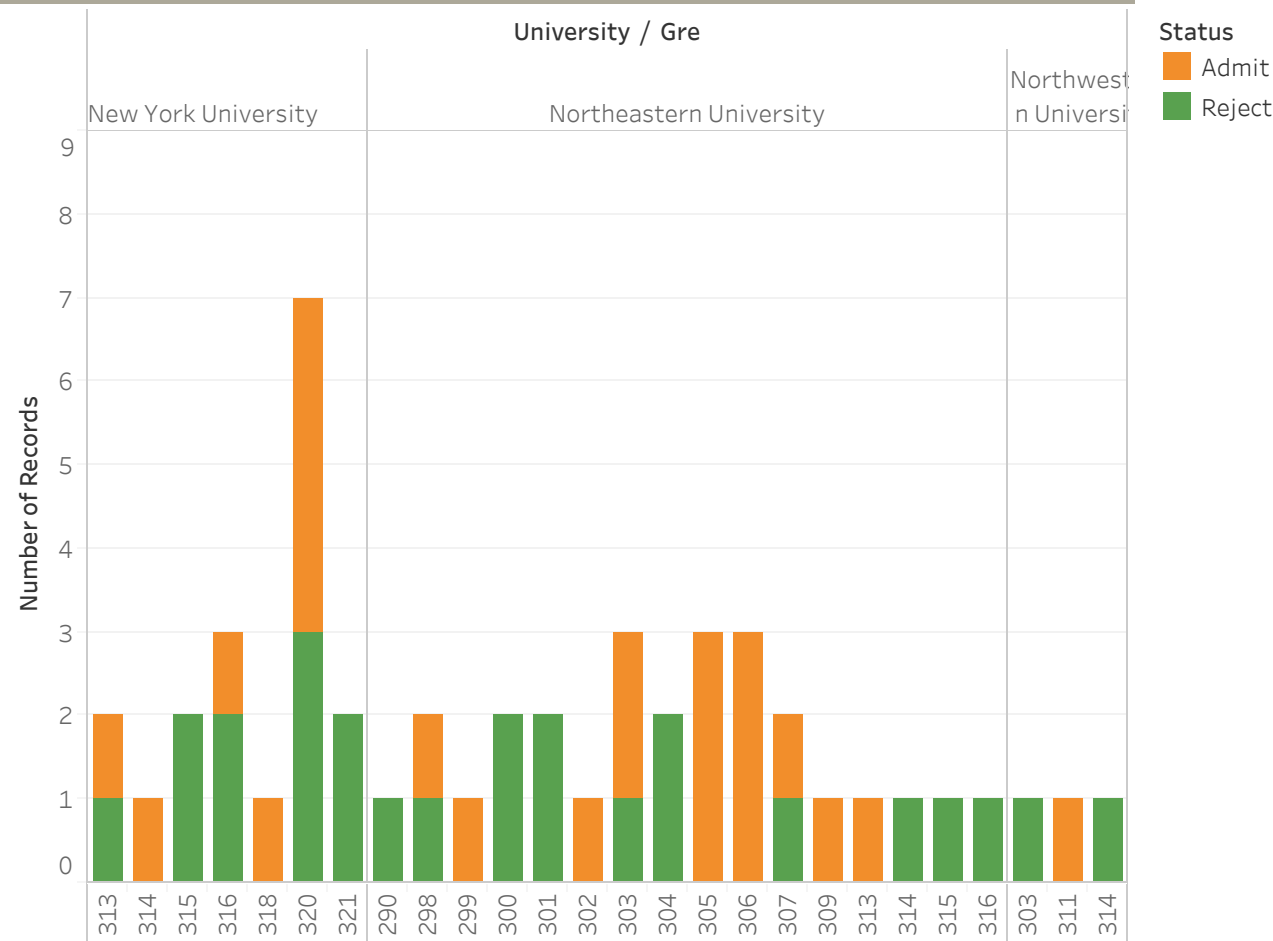
Sum of Number of Records for each Gre broken down by University. Color shows details about Status. The view is filtered on University, Gre and Status. The University filter keeps 37 of 44 members. The Gre filter keeps 25 of 58 members. The Status filter keeps Admit and Reject.

Admits & Rejects w.r.t Gre Score



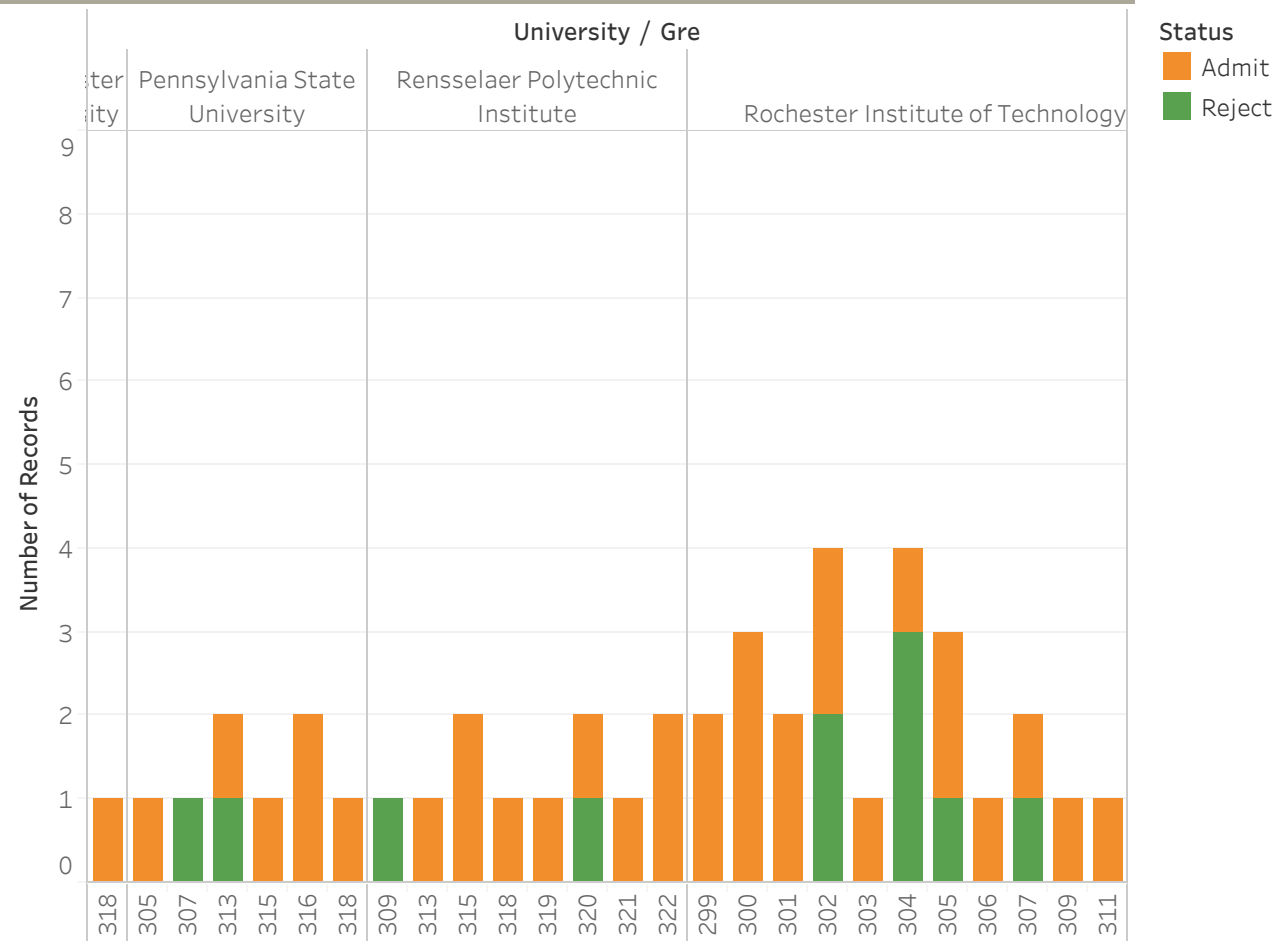
Sum of Number of Records for each Gre broken down by University. Color shows details about Status. The view is filtered on University, Gre and Status. The University filter keeps 37 of 44 members. The Gre filter keeps 25 of 58 members. The Status filter keeps Admit and Reject.

Admits & Rejects w.r.t Gre Score



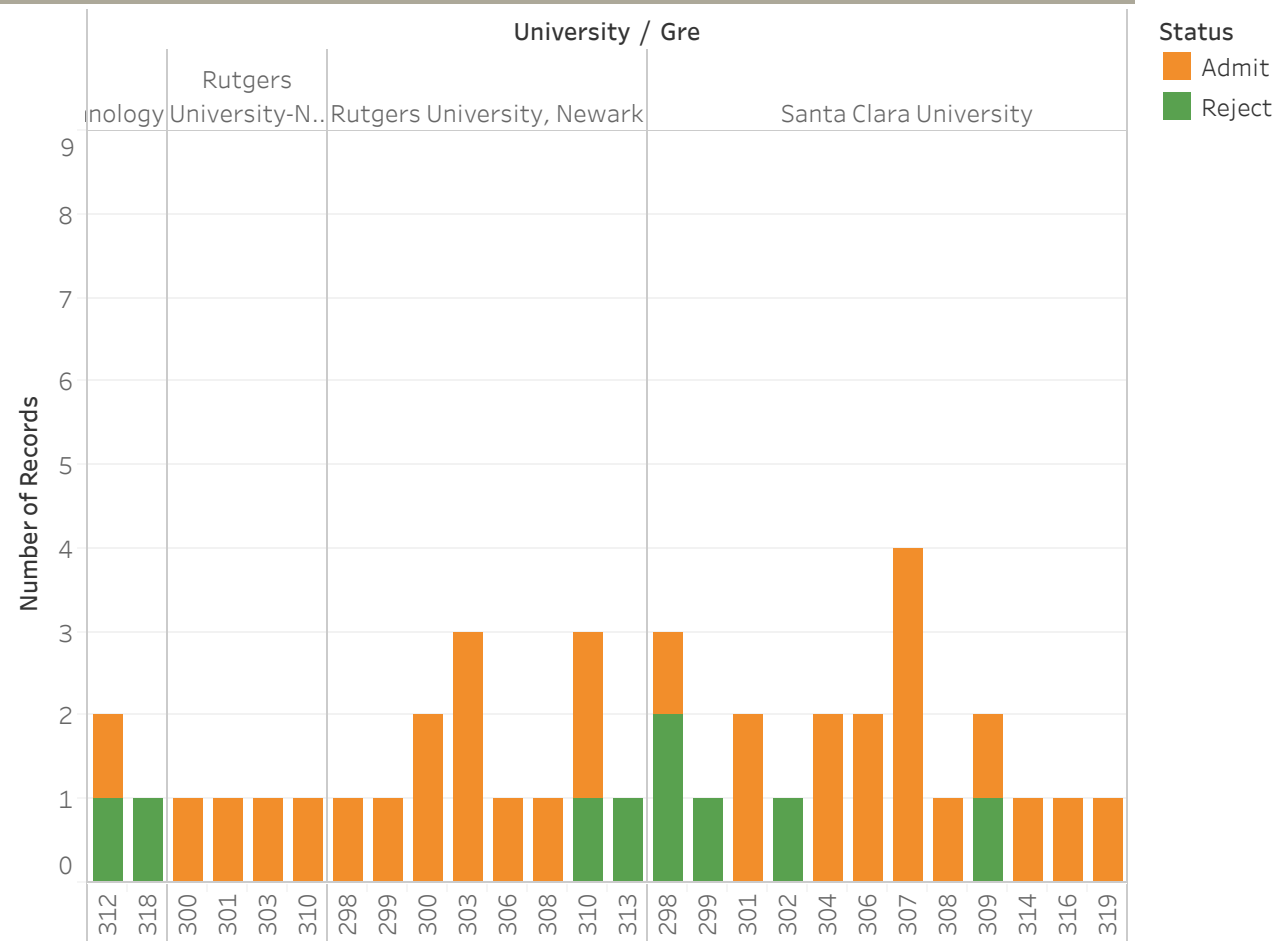
Sum of Number of Records for each Gre broken down by University. Color shows details about Status. The view is filtered on University, Gre and Status. The University filter keeps 37 of 44 members. The Gre filter keeps 25 of 58 members. The Status filter keeps Admit and Reject.

Admits & Rejects w.r.t Gre Score



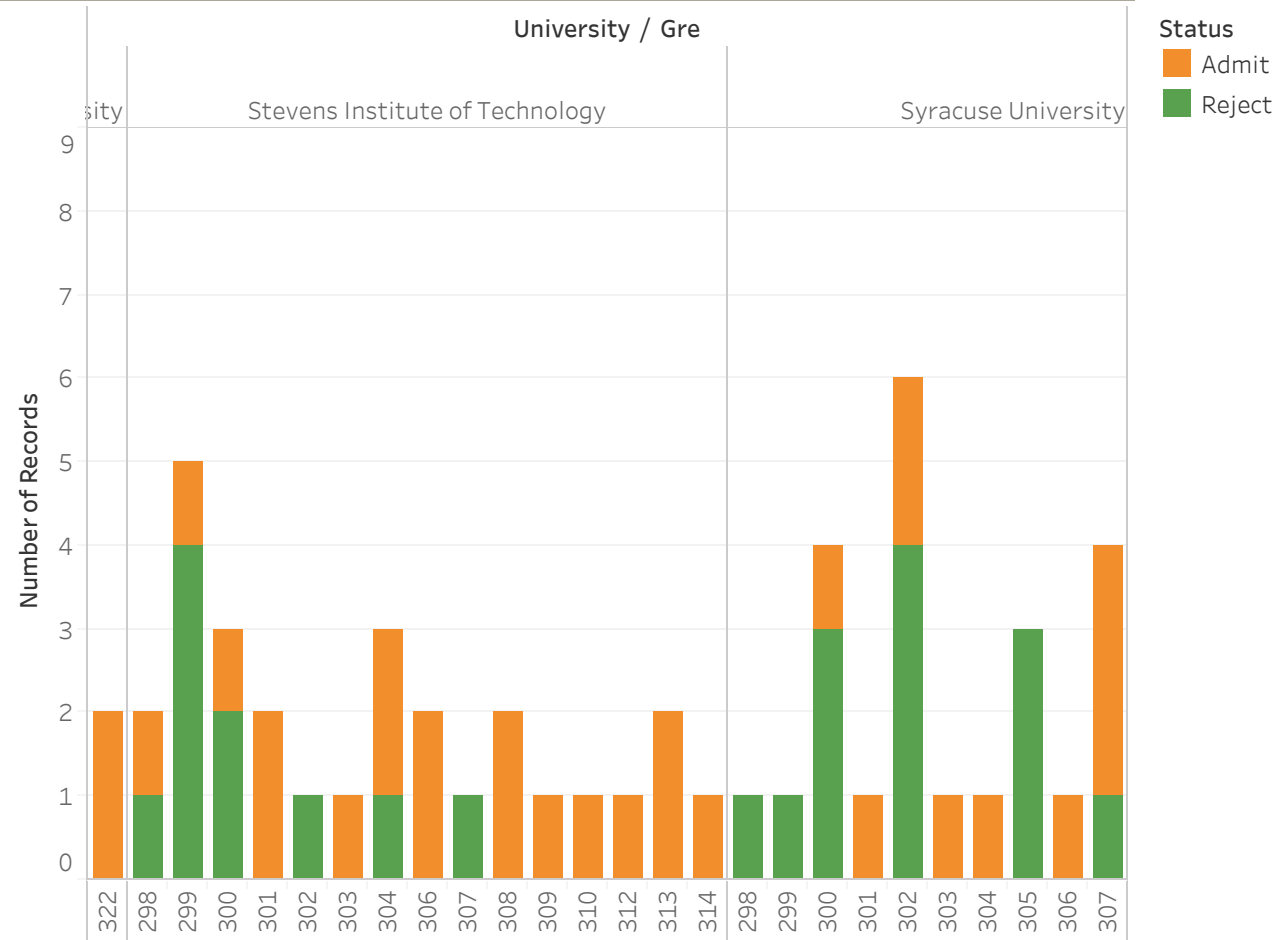
Sum of Number of Records for each Gre broken down by University. Color shows details about Status. The view is filtered on University, Gre and Status. The University filter keeps 37 of 44 members. The Gre filter keeps 25 of 58 members. The Status filter keeps Admit and Reject.

Admits & Rejects w.r.t Gre Score



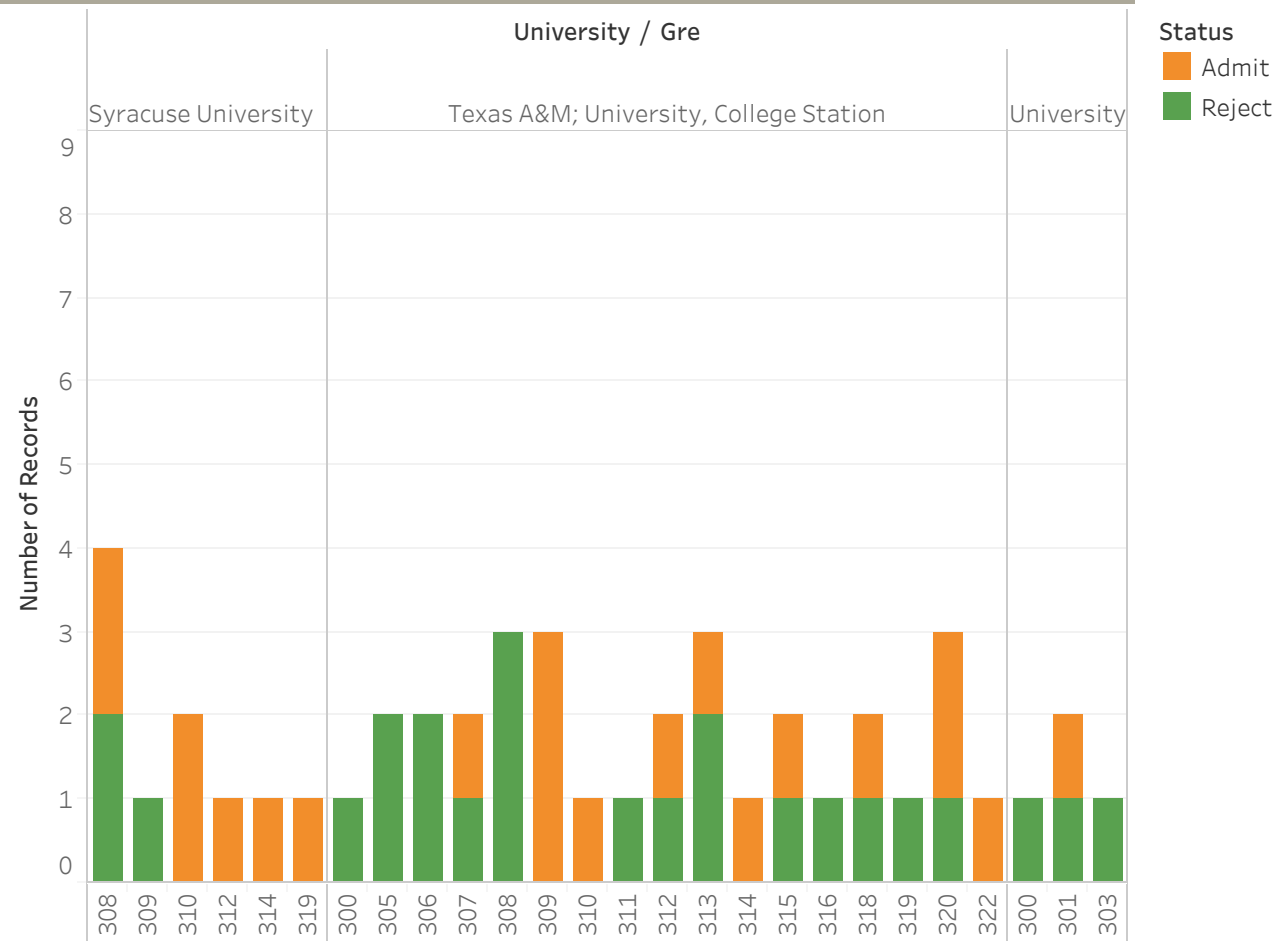
Sum of Number of Records for each Gre broken down by University. Color shows details about Status. The view is filtered on University, Gre and Status. The University filter keeps 37 of 44 members. The Gre filter keeps 25 of 58 members. The Status filter keeps Admit and Reject.

Admits & Rejects w.r.t Gre Score



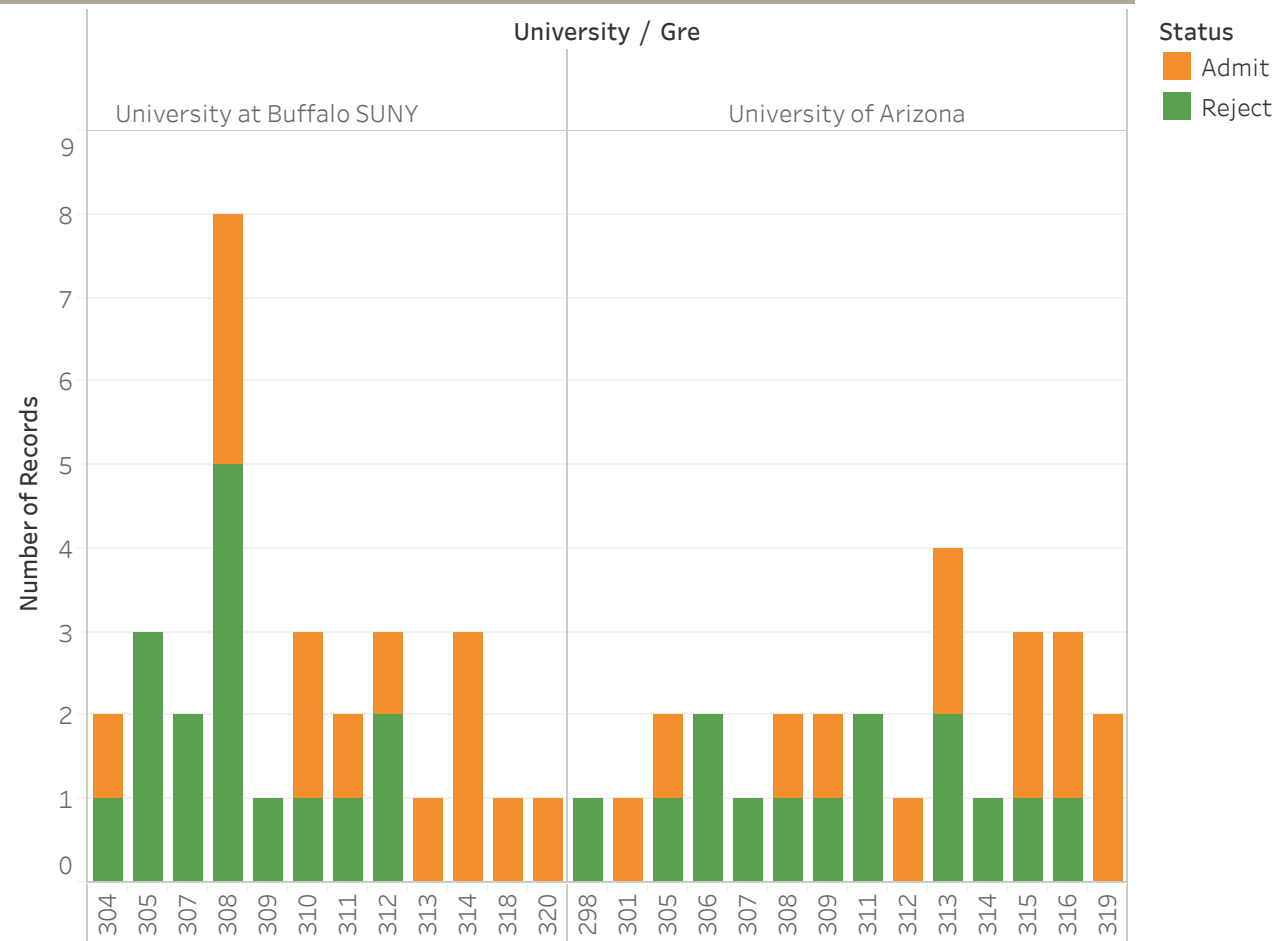
Sum of Number of Records for each Gre broken down by University. Color shows details about Status. The view is filtered on University, Gre and Status. The University filter keeps 37 of 44 members. The Gre filter keeps 25 of 58 members. The Status filter keeps Admit and Reject.

Admits & Rejects w.r.t Gre Score



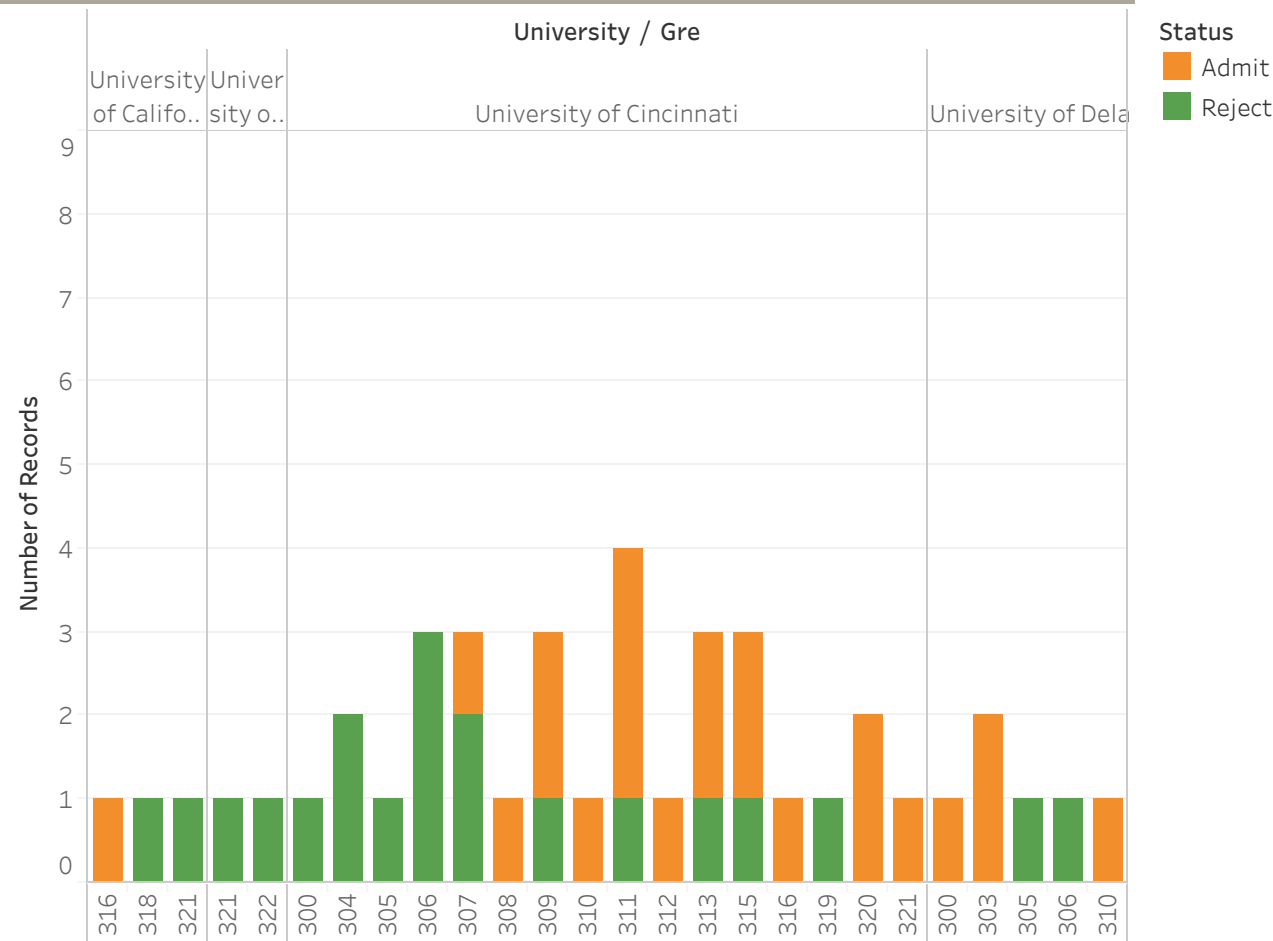
Sum of Number of Records for each Gre broken down by University. Color shows details about Status. The view is filtered on University, Gre and Status. The University filter keeps 37 of 44 members. The Gre filter keeps 25 of 58 members. The Status filter keeps Admit and Reject.

Admits & Rejects w.r.t Gre Score



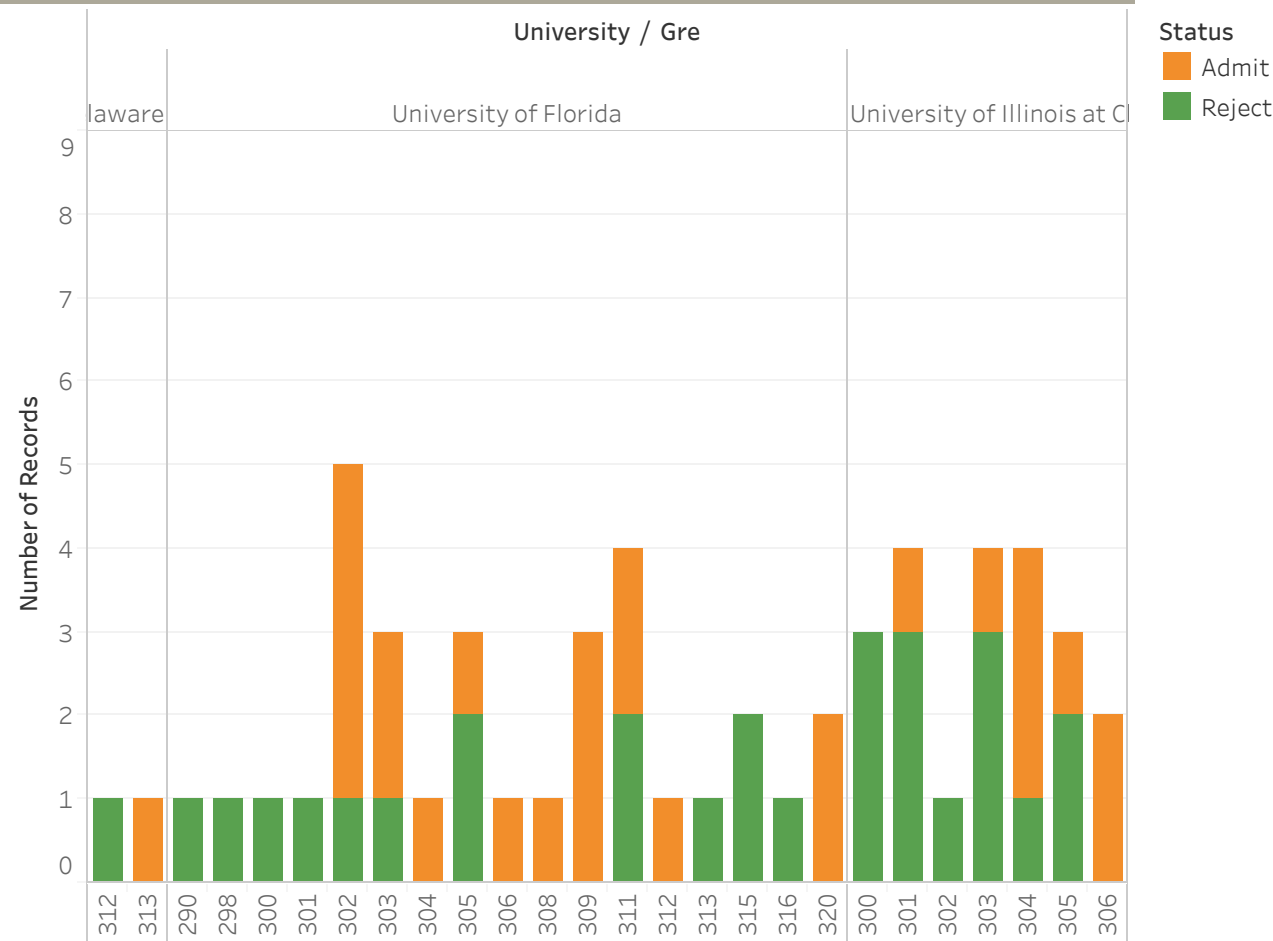
Sum of Number of Records for each Gre broken down by University. Color shows details about Status. The view is filtered on University, Gre and Status. The University filter keeps 37 of 44 members. The Gre filter keeps 25 of 58 members. The Status filter keeps Admit and Reject.

Admits & Rejects w.r.t Gre Score



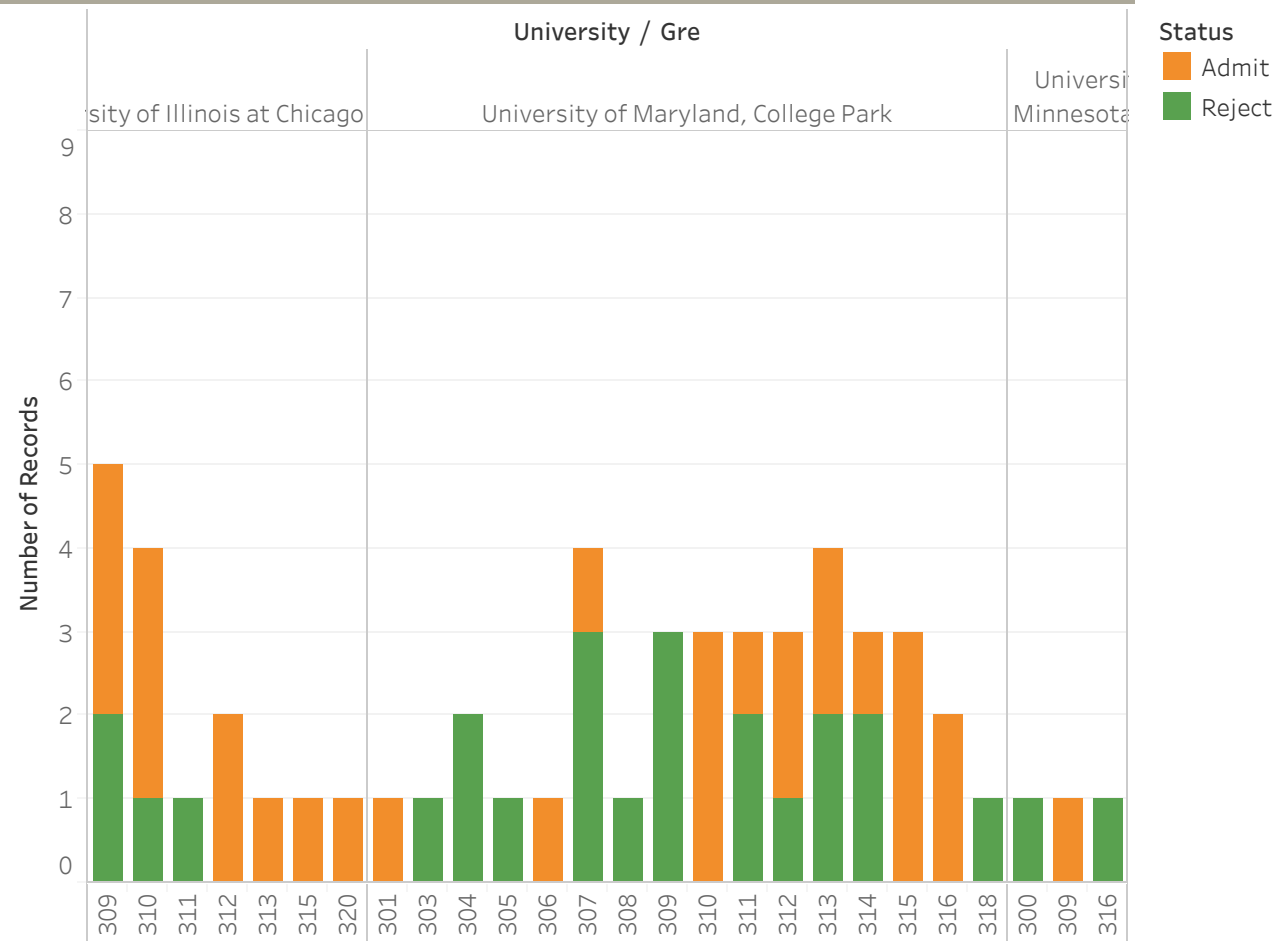
Sum of Number of Records for each Gre broken down by University. Color shows details about Status. The view is filtered on University, Gre and Status. The University filter keeps 37 of 44 members. The Gre filter keeps 25 of 58 members. The Status filter keeps Admit and Reject.

Admits & Rejects w.r.t Gre Score



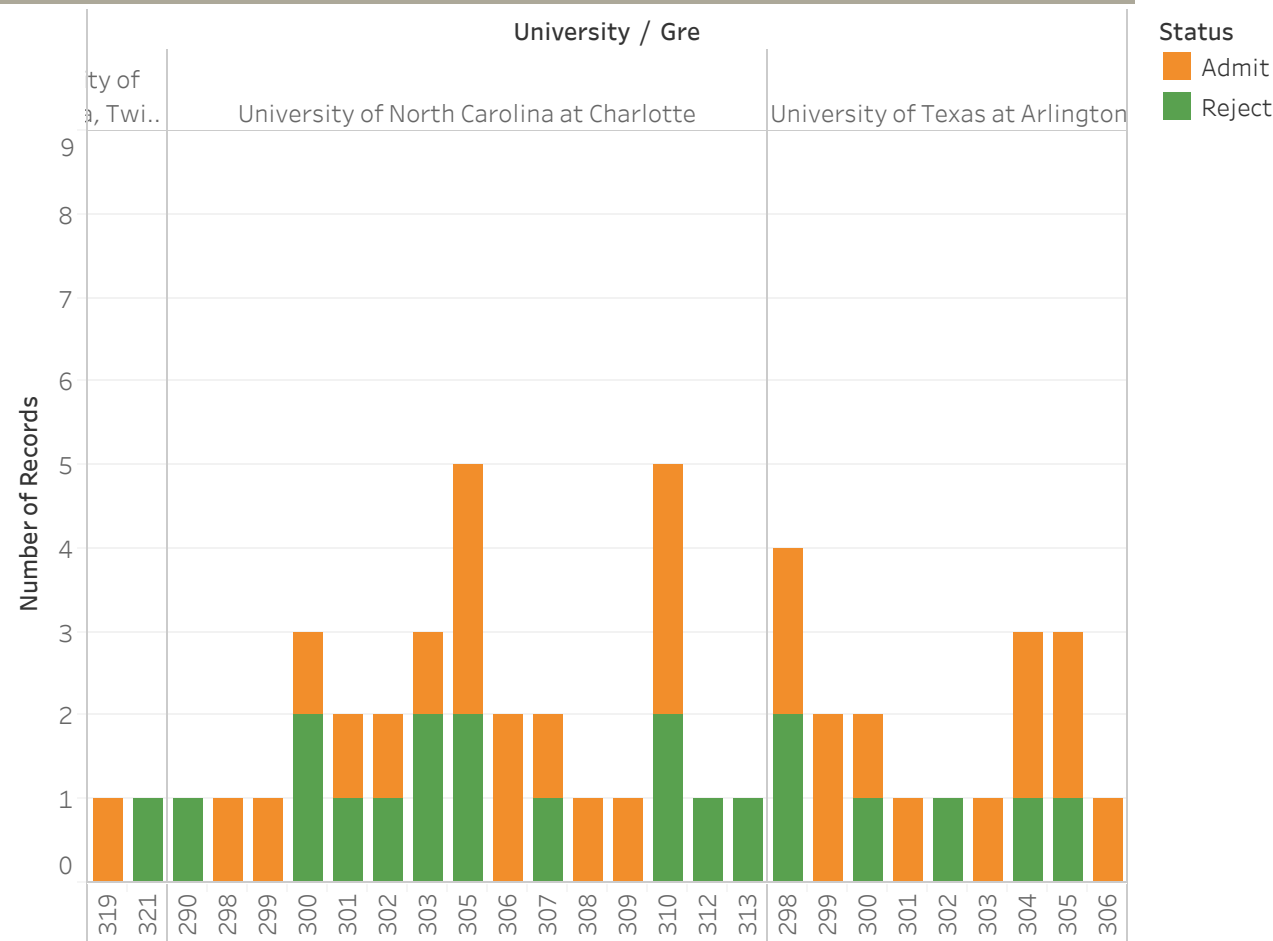
Sum of Number of Records for each Gre broken down by University. Color shows details about Status. The view is filtered on University, Gre and Status. The University filter keeps 37 of 44 members. The Gre filter keeps 25 of 58 members. The Status filter keeps Admit and Reject.

Admits & Rejects w.r.t Gre Score



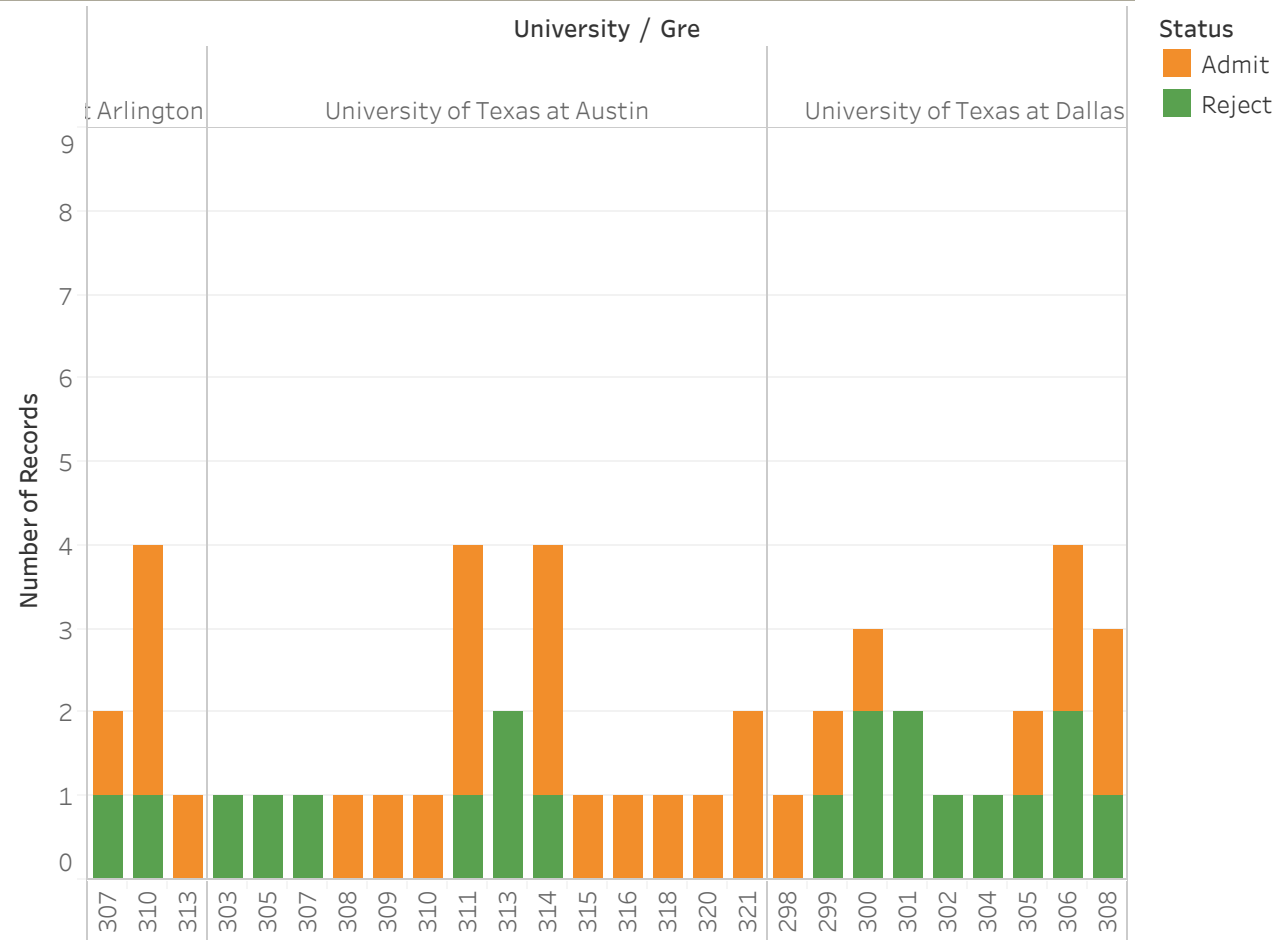
Sum of Number of Records for each Gre broken down by University. Color shows details about Status. The view is filtered on University, Gre and Status. The University filter keeps 37 of 44 members. The Gre filter keeps 25 of 58 members. The Status filter keeps Admit and Reject.

Admits & Rejects w.r.t Gre Score



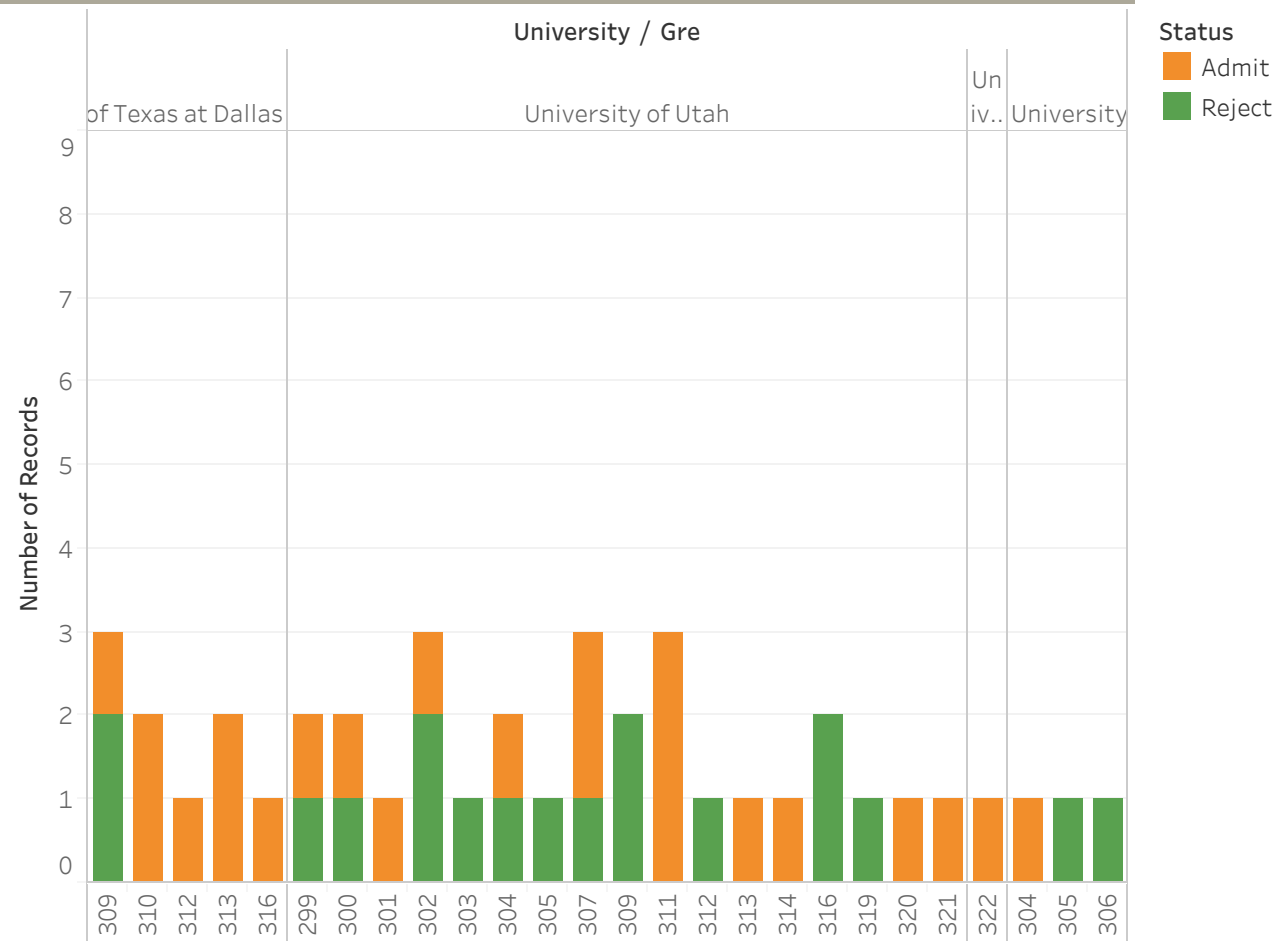
Sum of Number of Records for each Gre broken down by University. Color shows details about Status. The view is filtered on University, Gre and Status. The University filter keeps 37 of 44 members. The Gre filter keeps 25 of 58 members. The Status filter keeps Admit and Reject.

Admits & Rejects w.r.t Gre Score



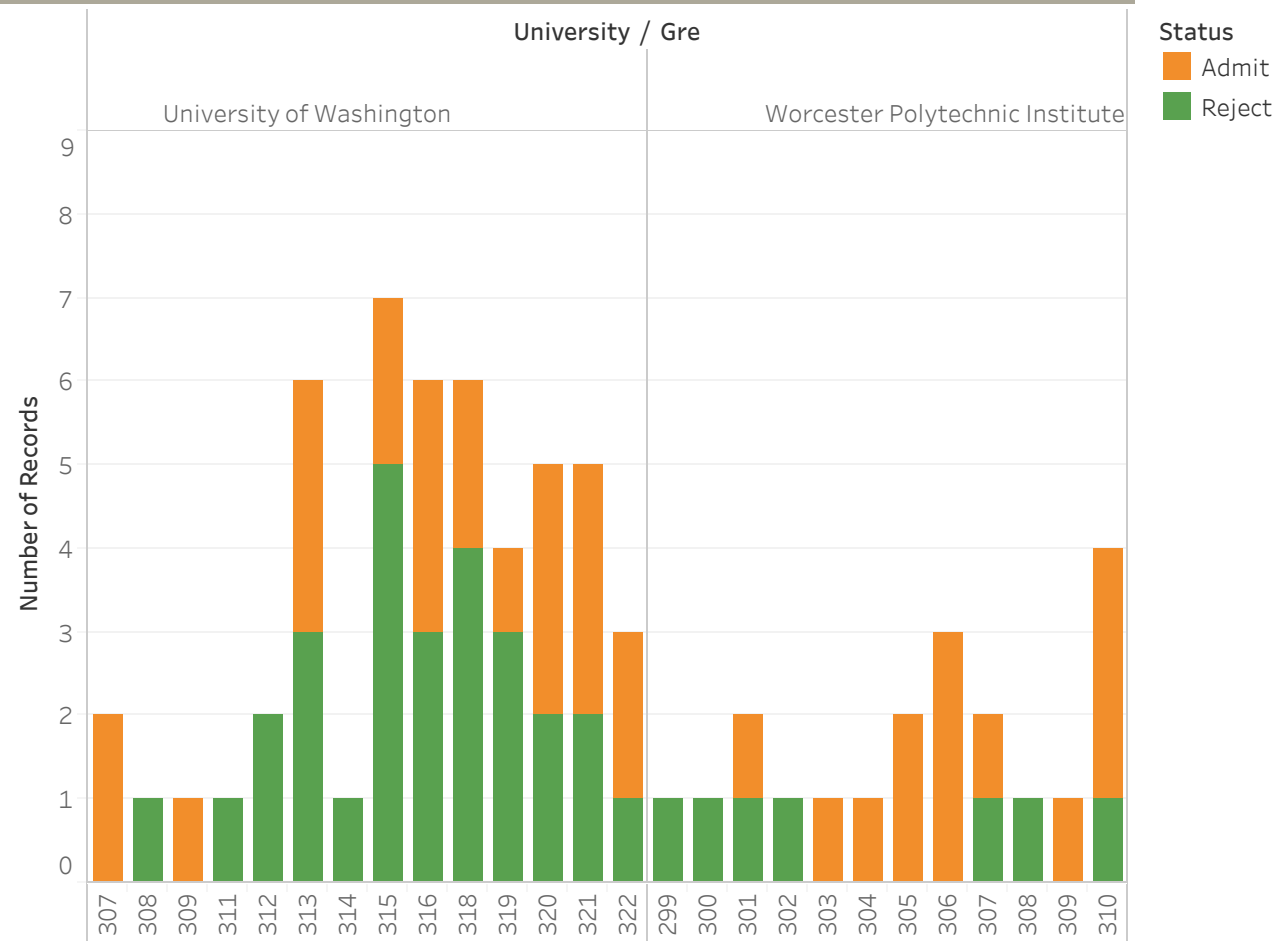
Sum of Number of Records for each Gre broken down by University. Color shows details about Status. The view is filtered on University, Gre and Status. The University filter keeps 37 of 44 members. The Gre filter keeps 25 of 58 members. The Status filter keeps Admit and Reject.

Admits & Rejects w.r.t Gre Score



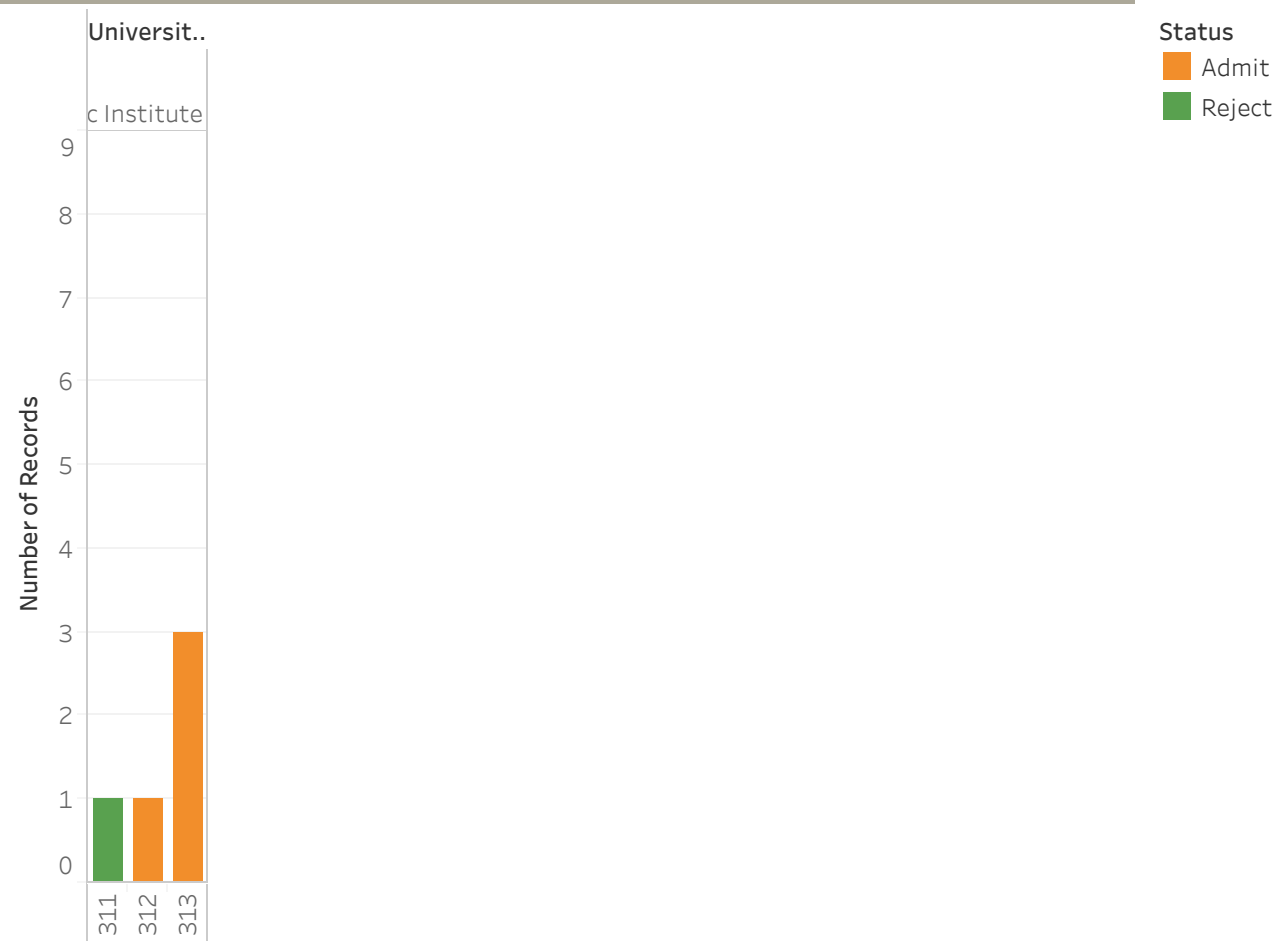
Sum of Number of Records for each Gre broken down by University. Color shows details about Status. The view is filtered on University, Gre and Status. The University filter keeps 37 of 44 members. The Gre filter keeps 25 of 58 members. The Status filter keeps Admit and Reject.

Admits & Rejects w.r.t Gre Score



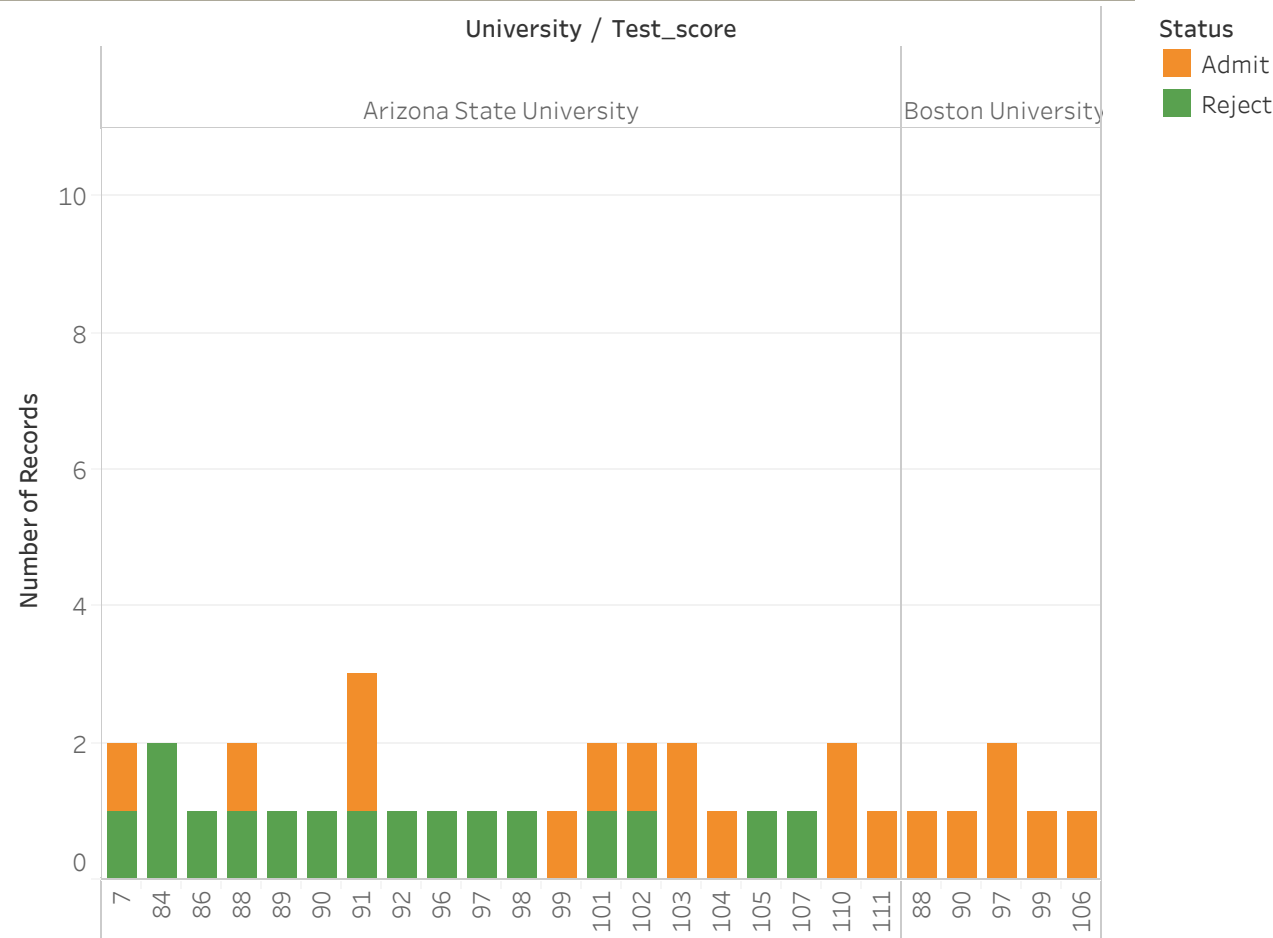
Sum of Number of Records for each Gre broken down by University. Color shows details about Status. The view is filtered on University, Gre and Status. The University filter keeps 37 of 44 members. The Gre filter keeps 25 of 58 members. The Status filter keeps Admit and Reject.

Admits & Rejects w.r.t Gre Score



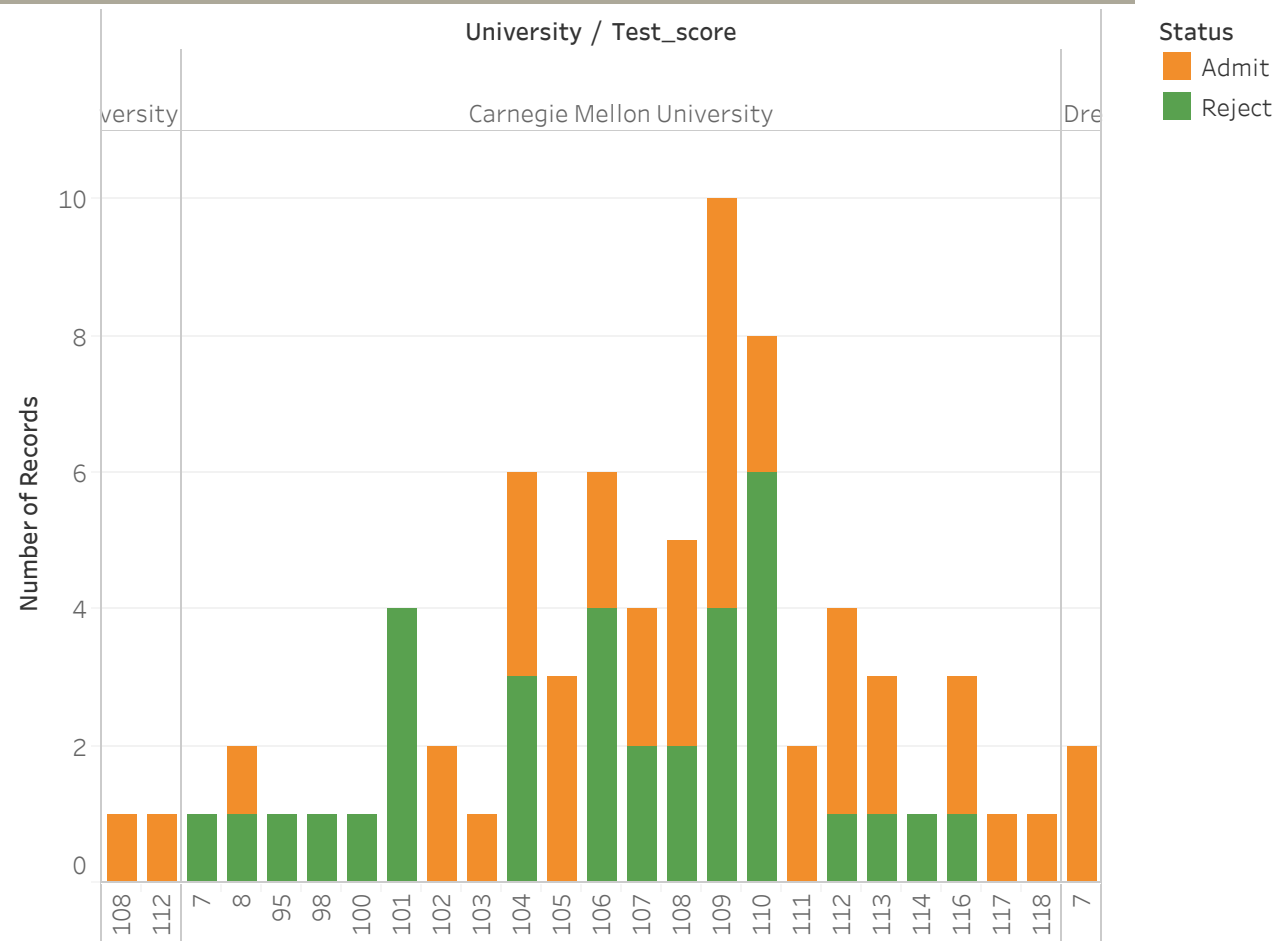
Sum of Number of Records for each Gre broken down by University. Color shows details about Status. The view is filtered on University, Gre and Status. The University filter keeps 37 of 44 members. The Gre filter keeps 25 of 58 members. The Status filter keeps Admit and Reject.

Admits & Rejects w.r.t Tofel and IELTS Score



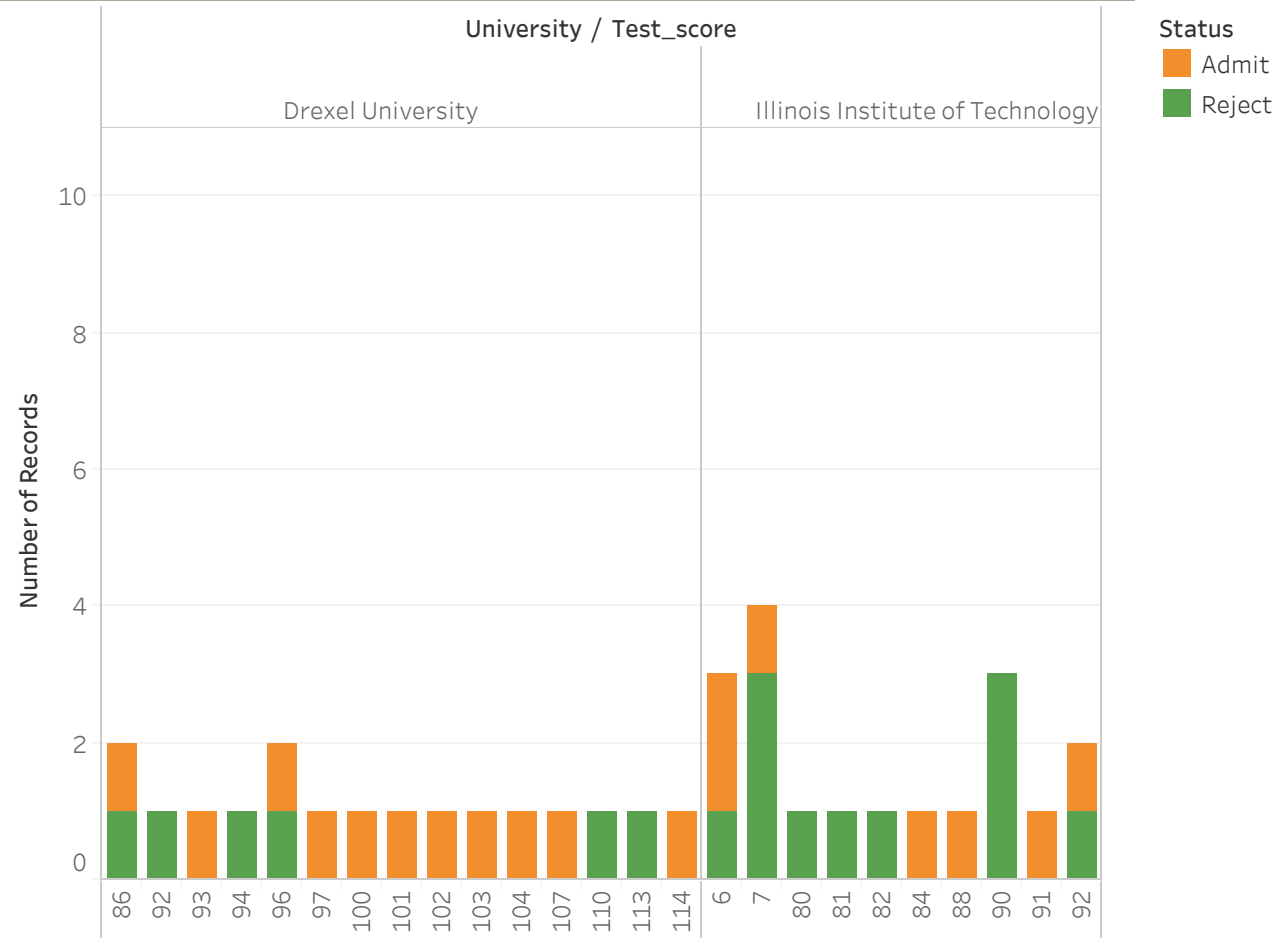
Sum of Number of Records for each Test_score broken down by University. Color shows details about Status. The view is filtered on Test_score and Status. The Test_score filter excludes Null and 0. The Status filter keeps Admit and Reject.

Admits & Rejects w.r.t Tofel and IELTS Score



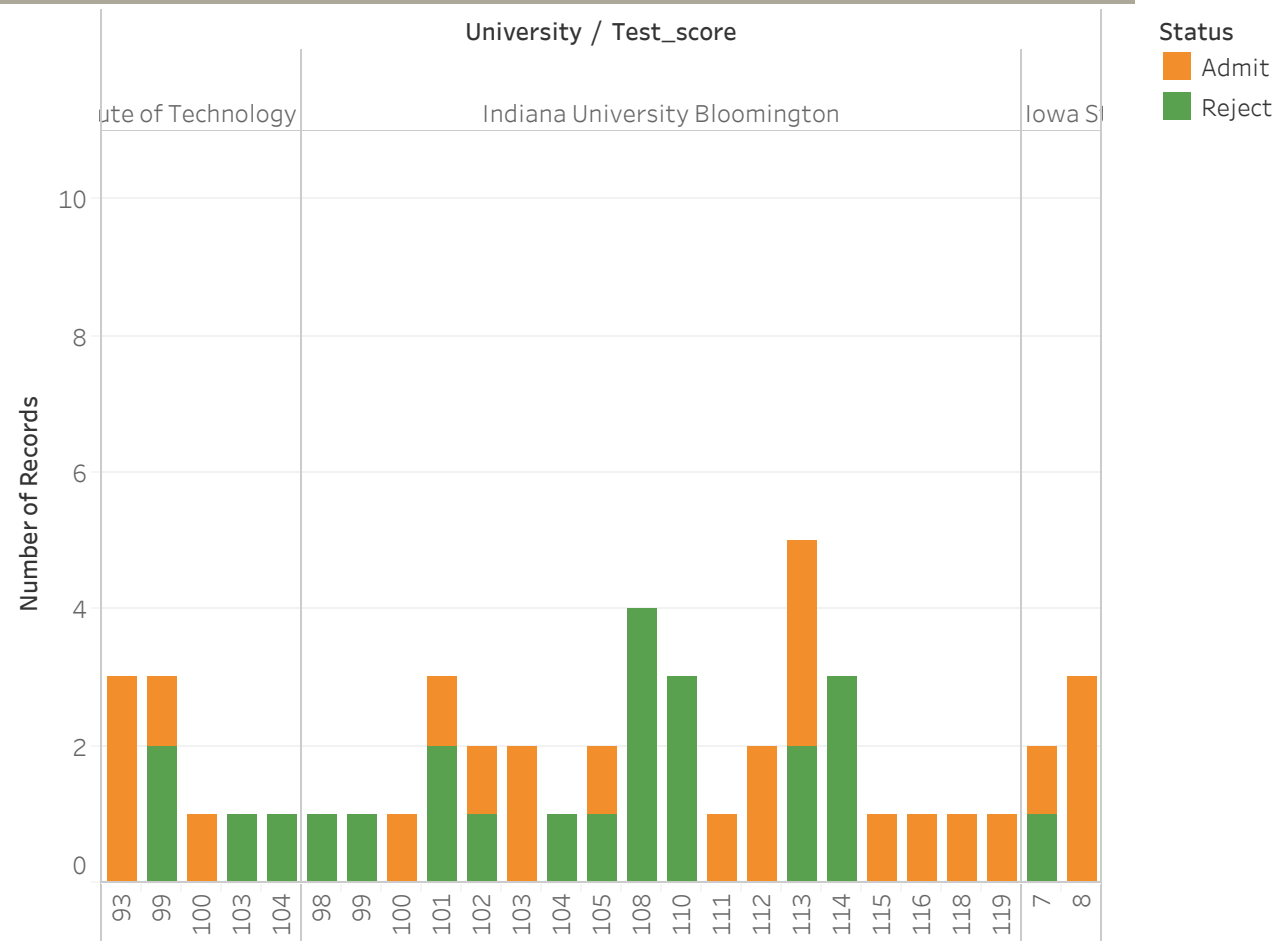
Sum of Number of Records for each Test_score broken down by University. Color shows details about Status. The view is filtered on Test_score and Status. The Test_score filter excludes Null and 0. The Status filter keeps Admit and Reject.

Admits & Rejects w.r.t Tofel and IELTS Score



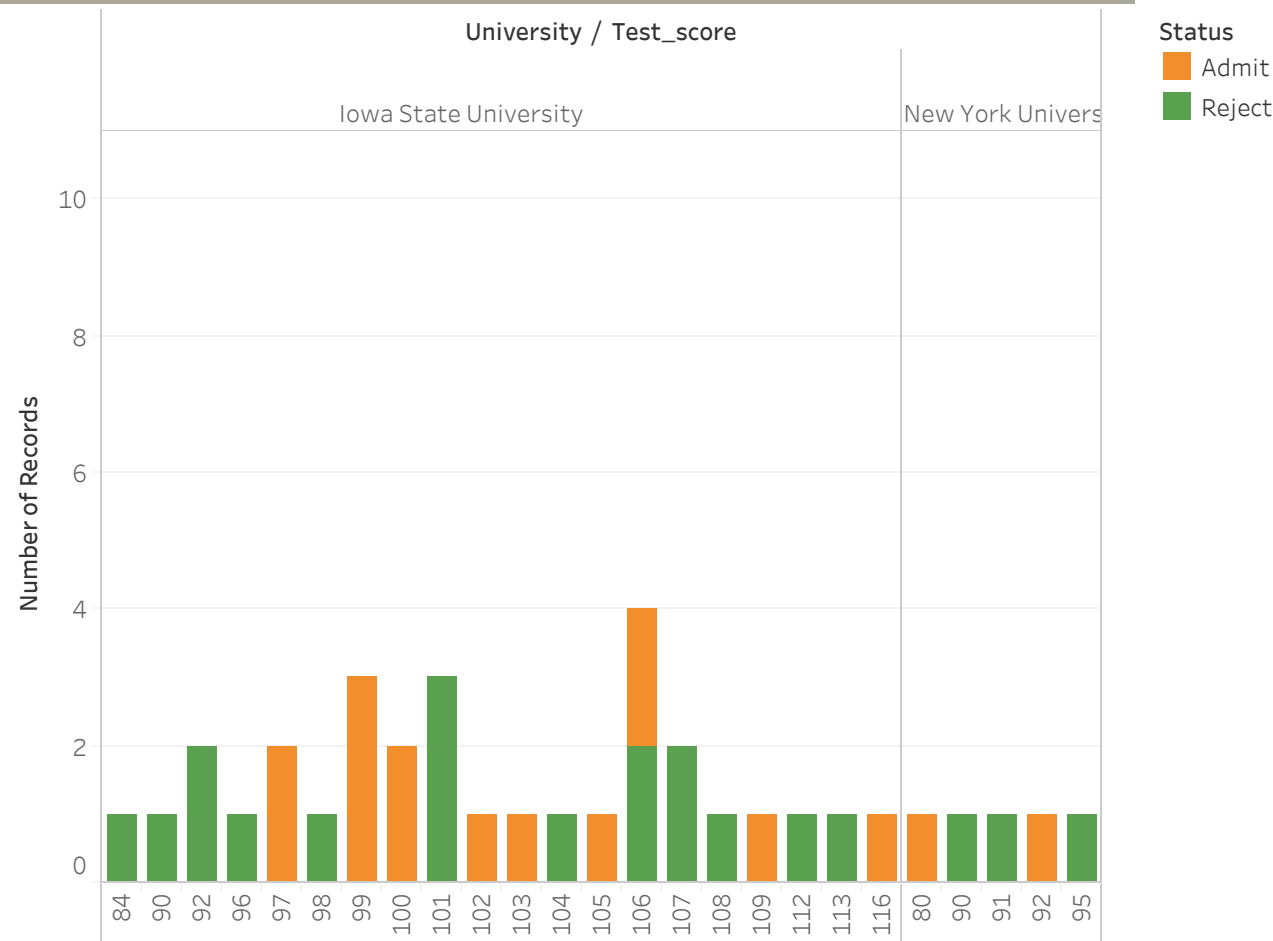
Sum of Number of Records for each Test_score broken down by University. Color shows details about Status. The view is filtered on Test_score and Status. The Test_score filter excludes Null and 0. The Status filter keeps Admit and Reject.

Admits & Rejects w.r.t Tofel and IELTS Score



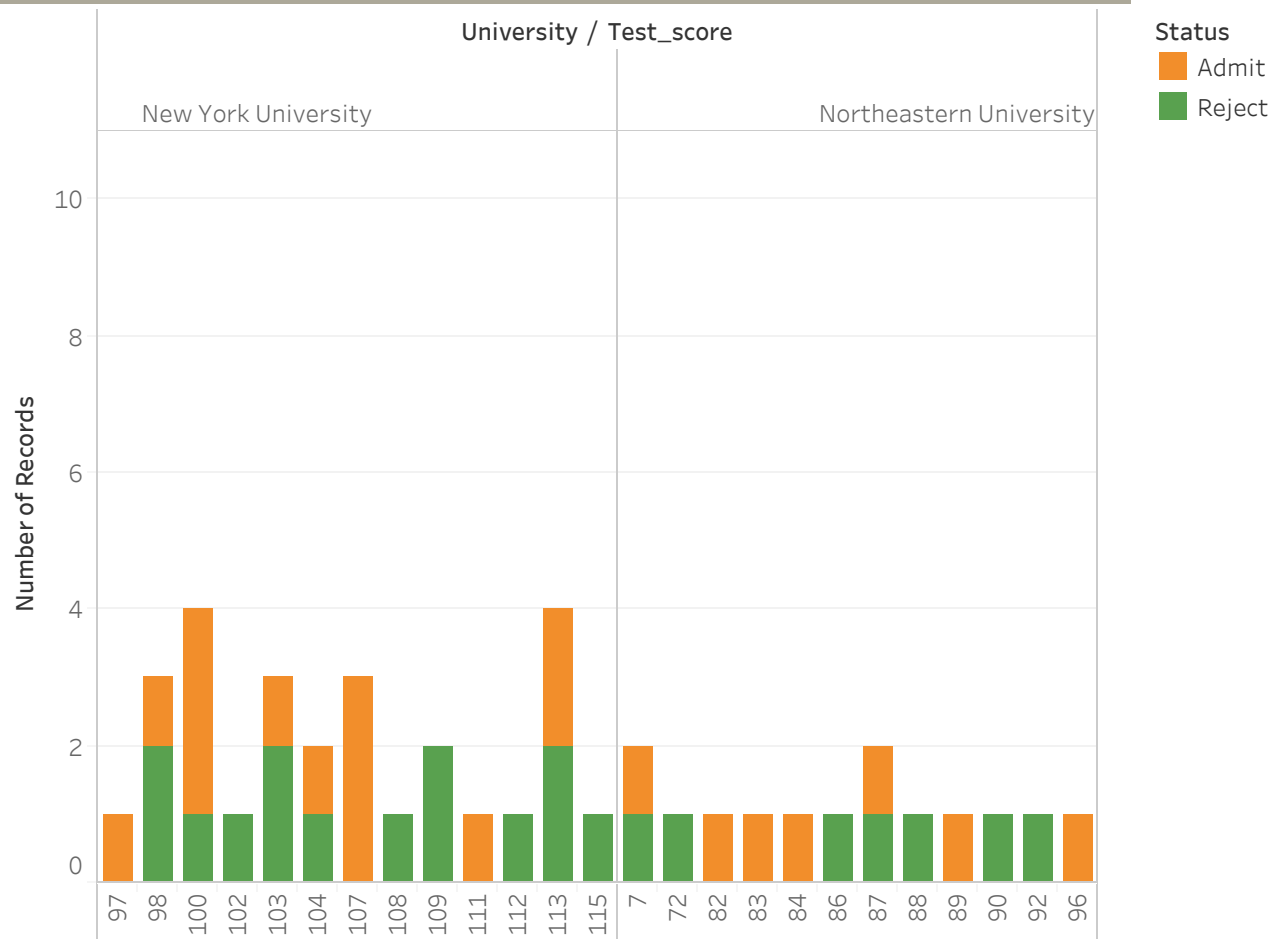
Sum of Number of Records for each Test_score broken down by University. Color shows details about Status. The view is filtered on Test_score and Status. The Test_score filter excludes Null and 0. The Status filter keeps Admit and Reject.

Admits & Rejects w.r.t Tofel and IELTS Score



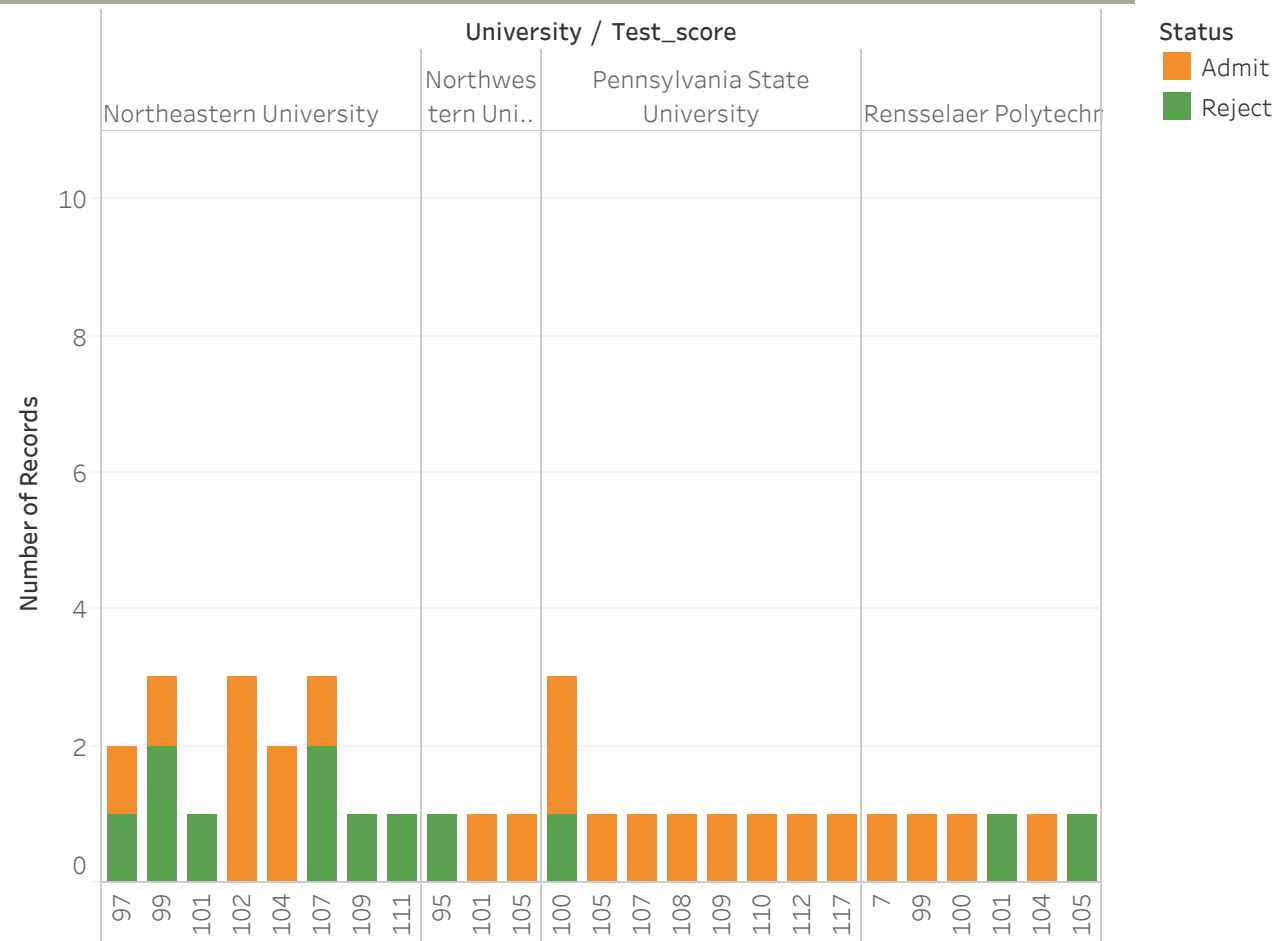
Sum of Number of Records for each Test_score broken down by University. Color shows details about Status. The view is filtered on Test_score and Status. The Test_score filter excludes Null and 0. The Status filter keeps Admit and Reject.

Admits & Rejects w.r.t Tofel and IELTS Score



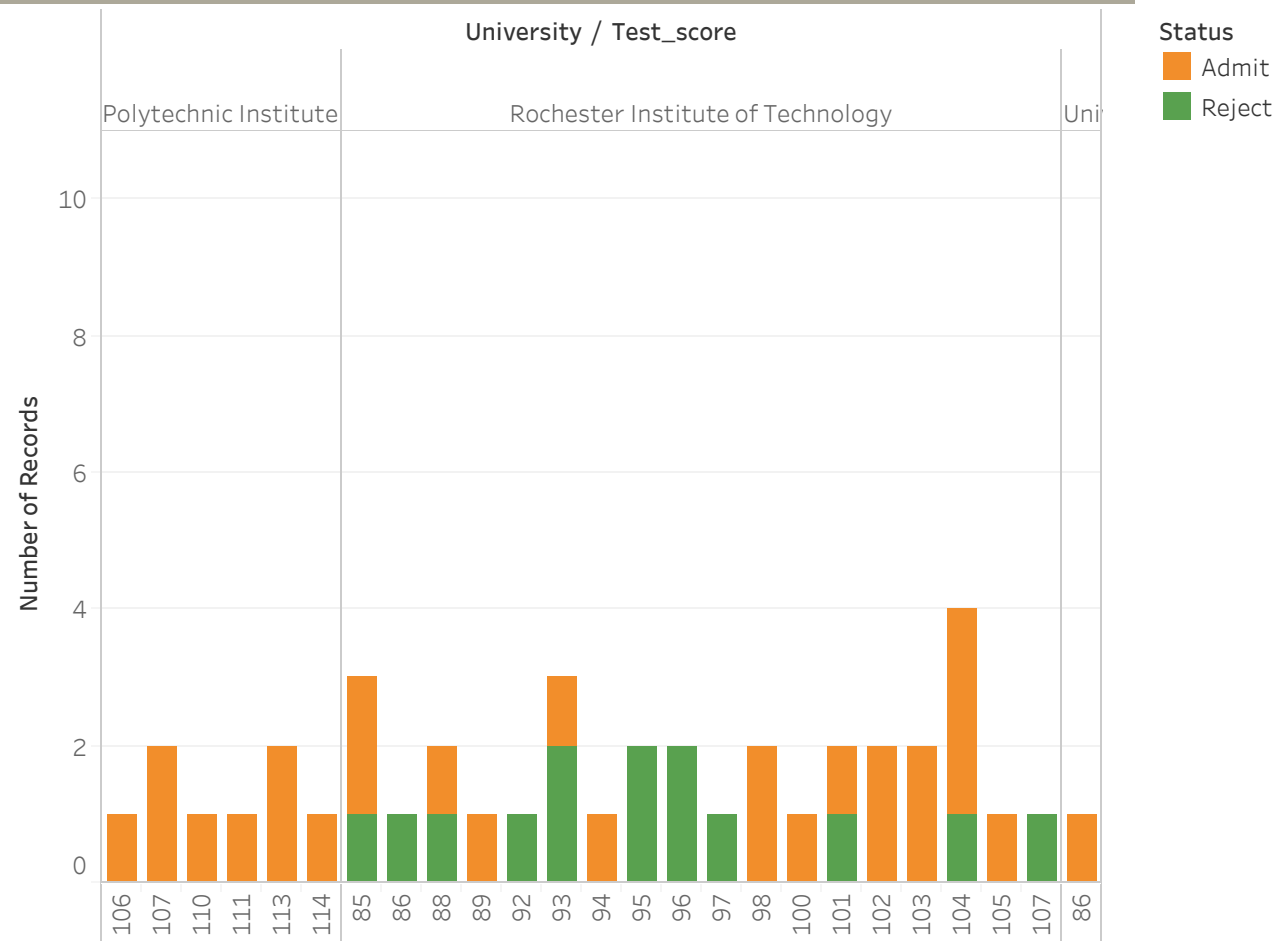
Sum of Number of Records for each Test_score broken down by University. Color shows details about Status. The view is filtered on Test_score and Status. The Test_score filter excludes Null and 0. The Status filter keeps Admit and Reject.

Admits & Rejects w.r.t Tofel and IELTS Score



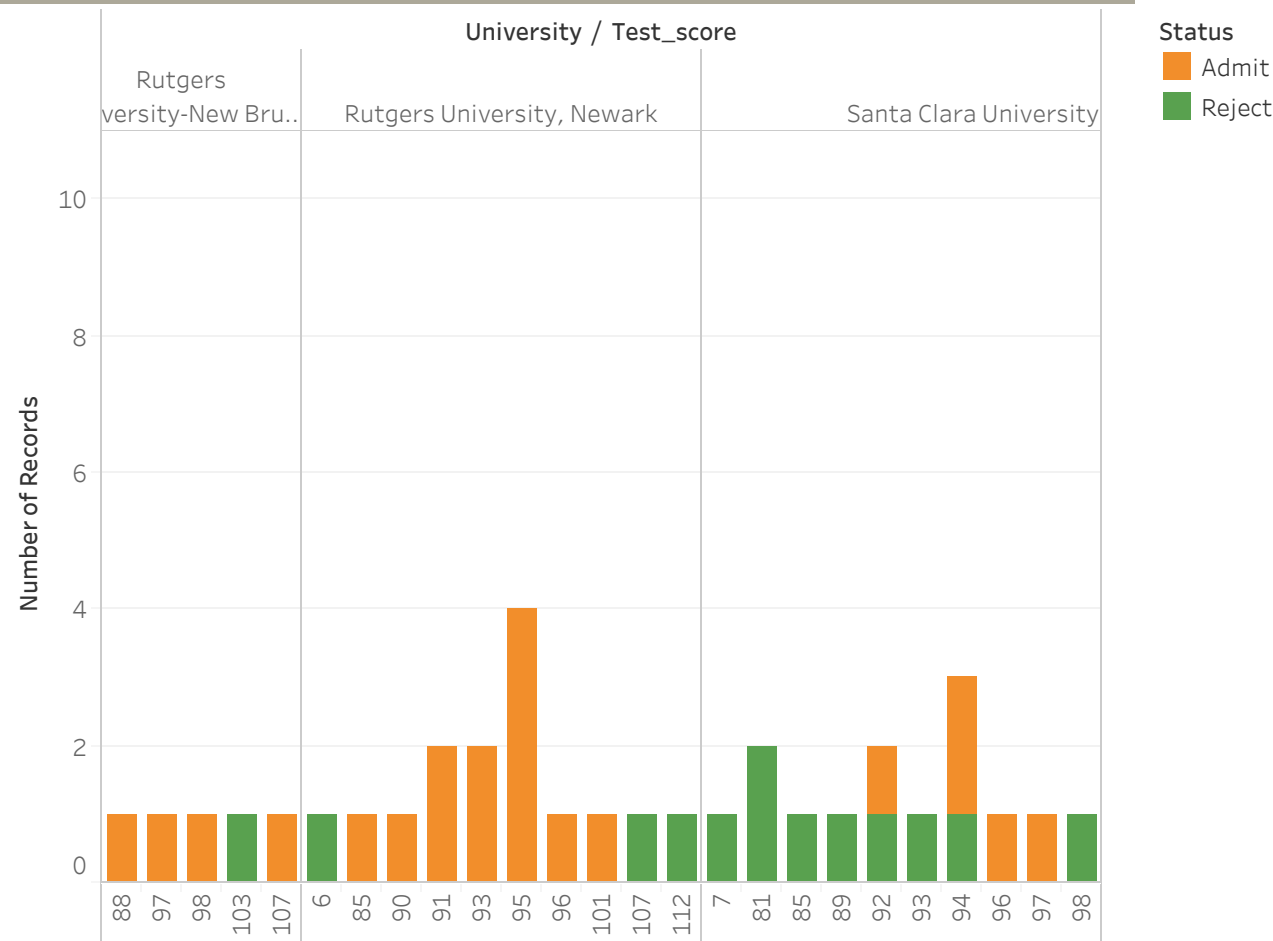
Sum of Number of Records for each Test_score broken down by University. Color shows details about Status. The view is filtered on Test_score and Status. The Test_score filter excludes Null and 0. The Status filter keeps Admit and Reject.

Admits & Rejects w.r.t Tofel and IELTS Score



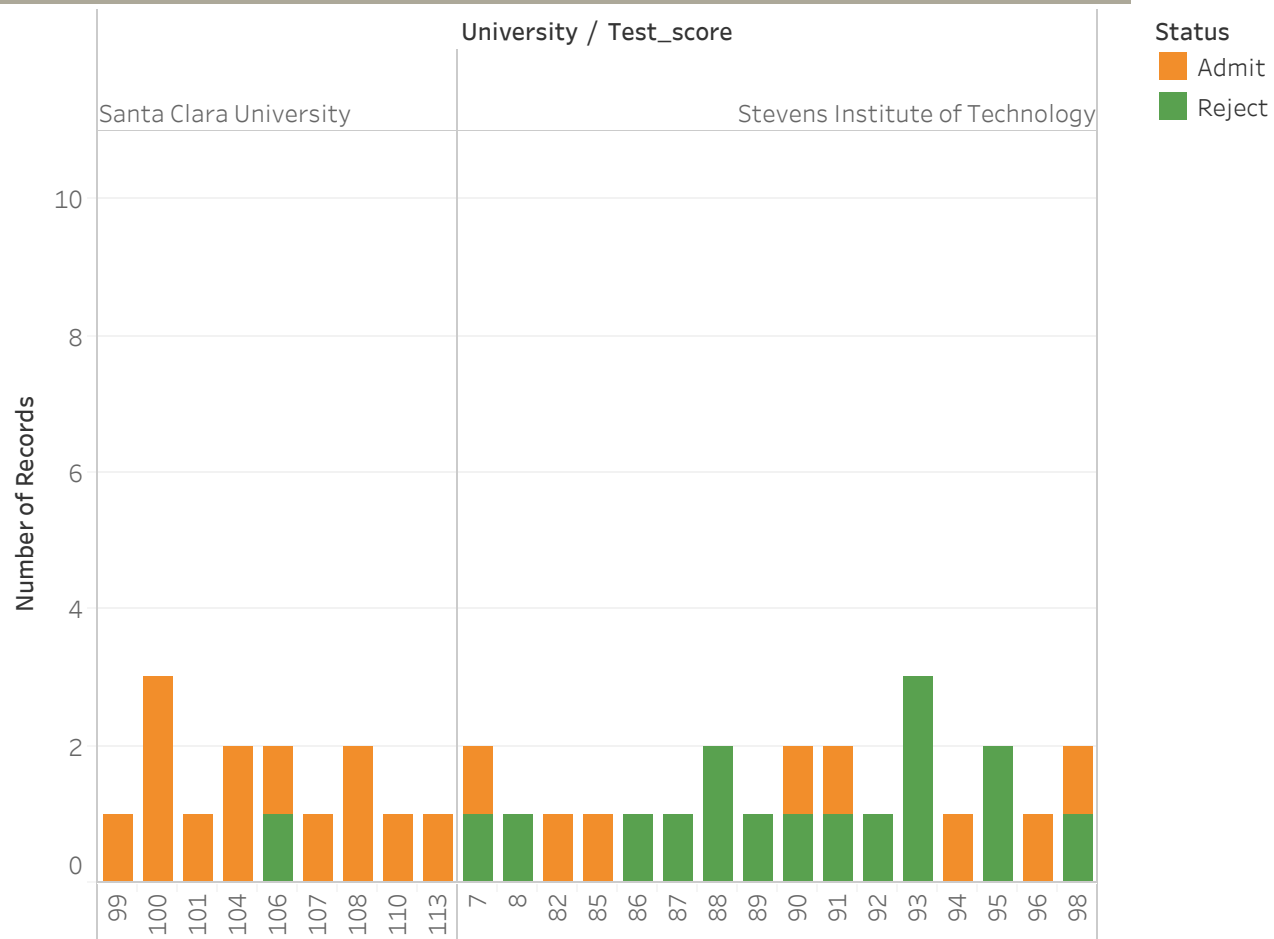
Sum of Number of Records for each Test_score broken down by University. Color shows details about Status. The view is filtered on Test_score and Status. The Test_score filter excludes Null and 0. The Status filter keeps Admit and Reject.

Admits & Rejects w.r.t Tofel and IELTS Score



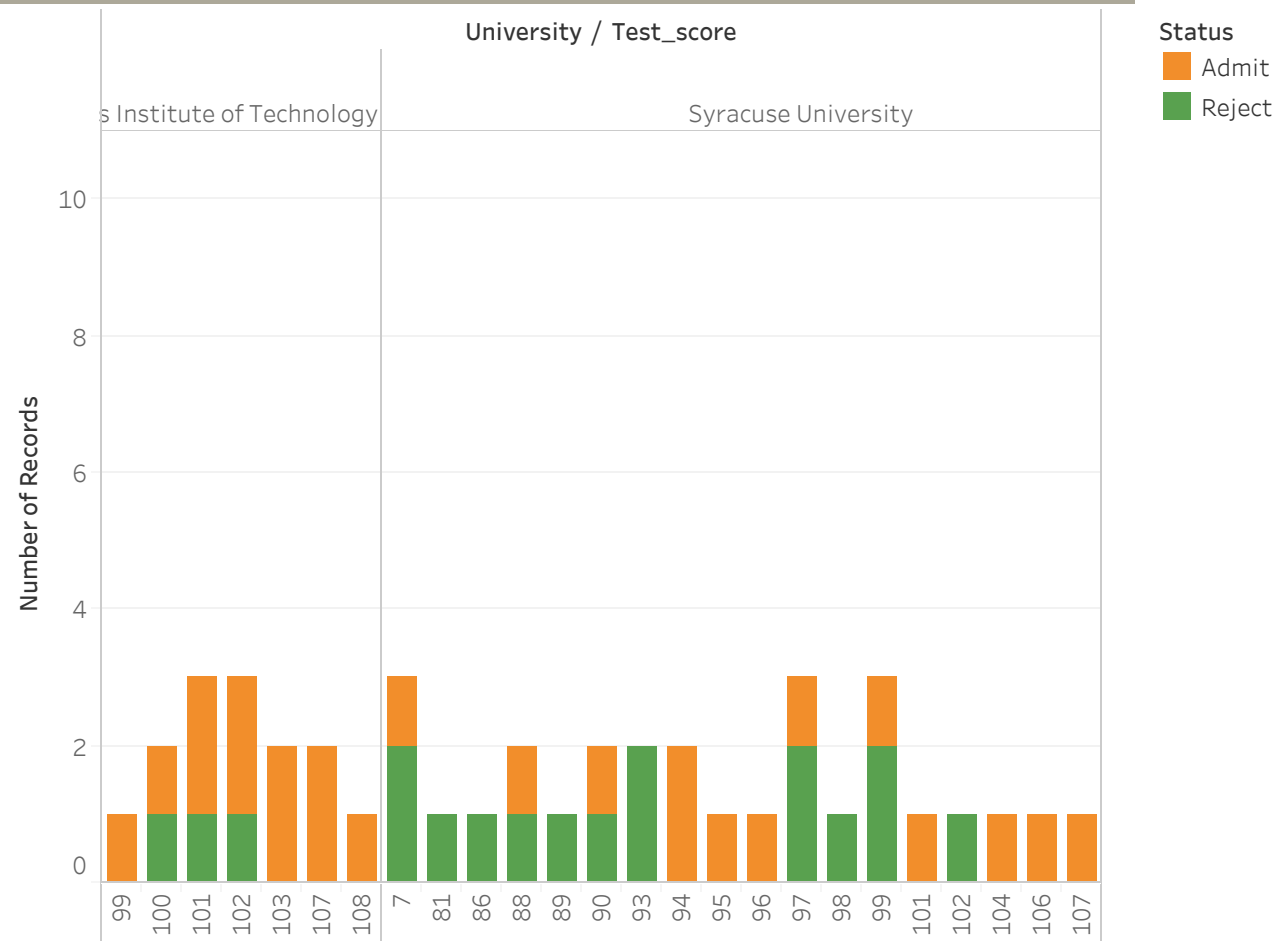
Sum of Number of Records for each Test_score broken down by University. Color shows details about Status. The view is filtered on Test_score and Status. The Test_score filter excludes Null and 0. The Status filter keeps Admit and Reject.

Admits & Rejects w.r.t Tofel and IELTS Score



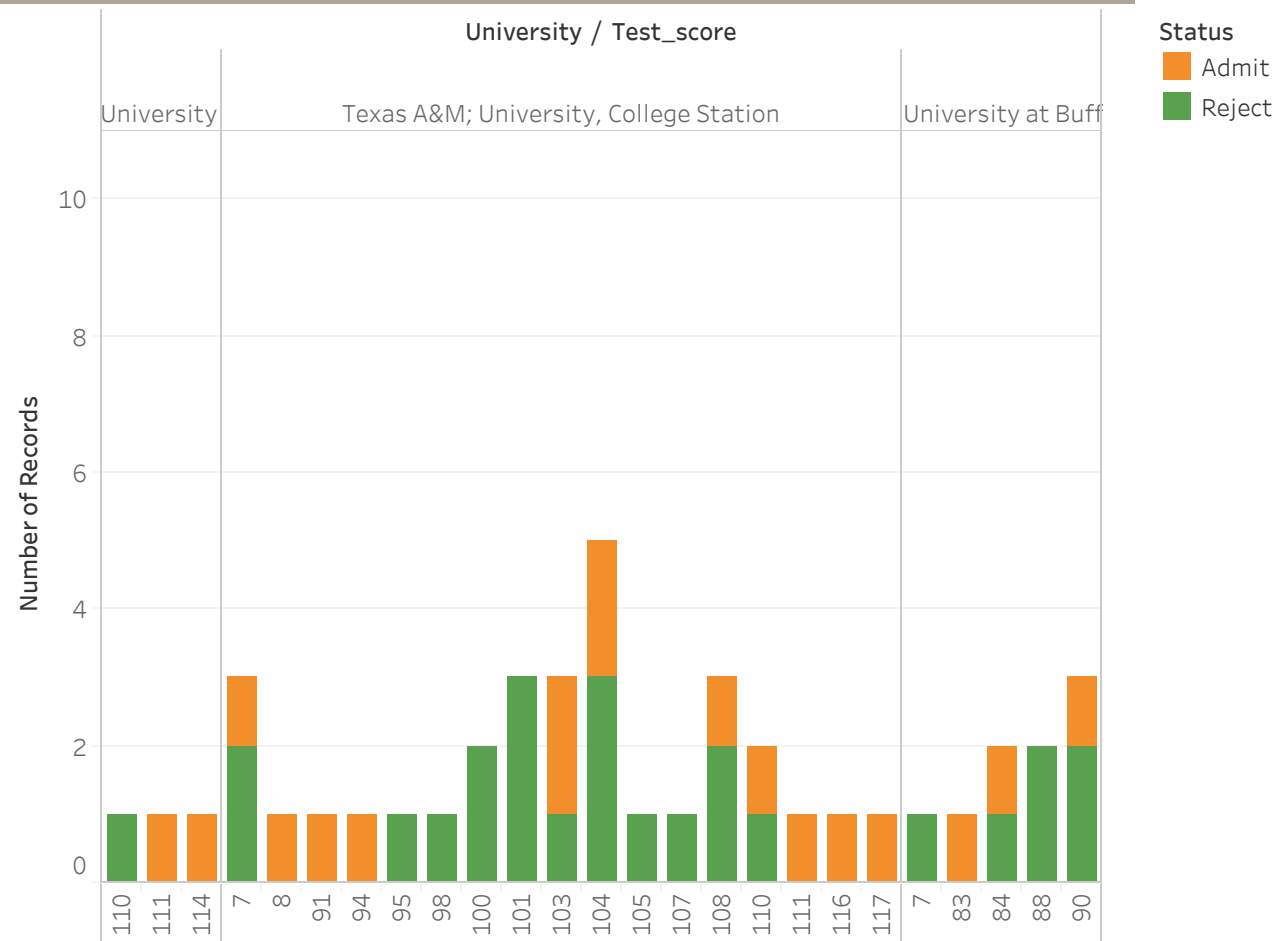
Sum of Number of Records for each Test_score broken down by University. Color shows details about Status. The view is filtered on Test_score and Status. The Test_score filter excludes Null and 0. The Status filter keeps Admit and Reject.

Admits & Rejects w.r.t Tofel and IELTS Score



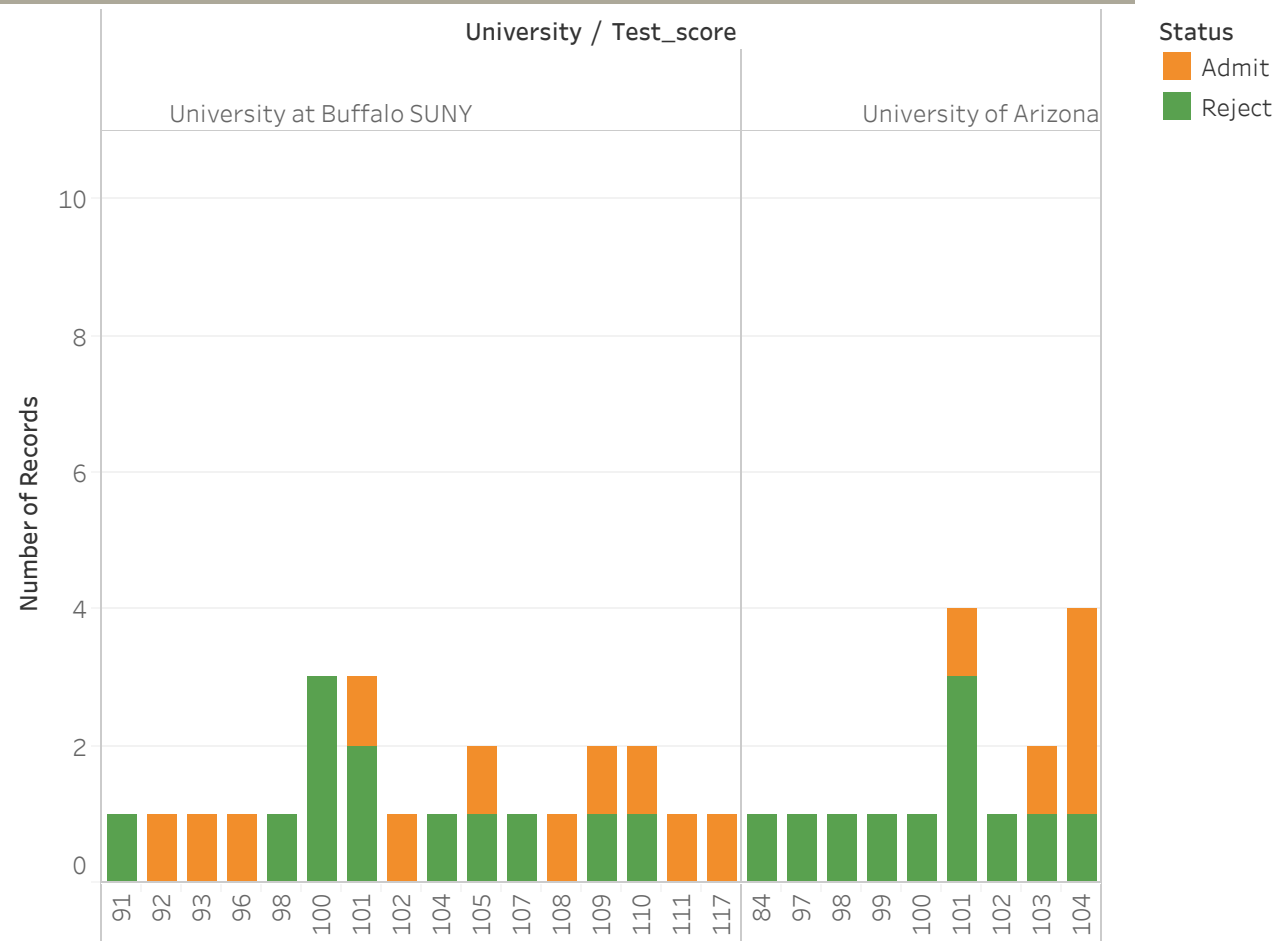
Sum of Number of Records for each Test_score broken down by University. Color shows details about Status. The view is filtered on Test_score and Status. The Test_score filter excludes Null and 0. The Status filter keeps Admit and Reject.

Admits & Rejects w.r.t Tofel and IELTS Score



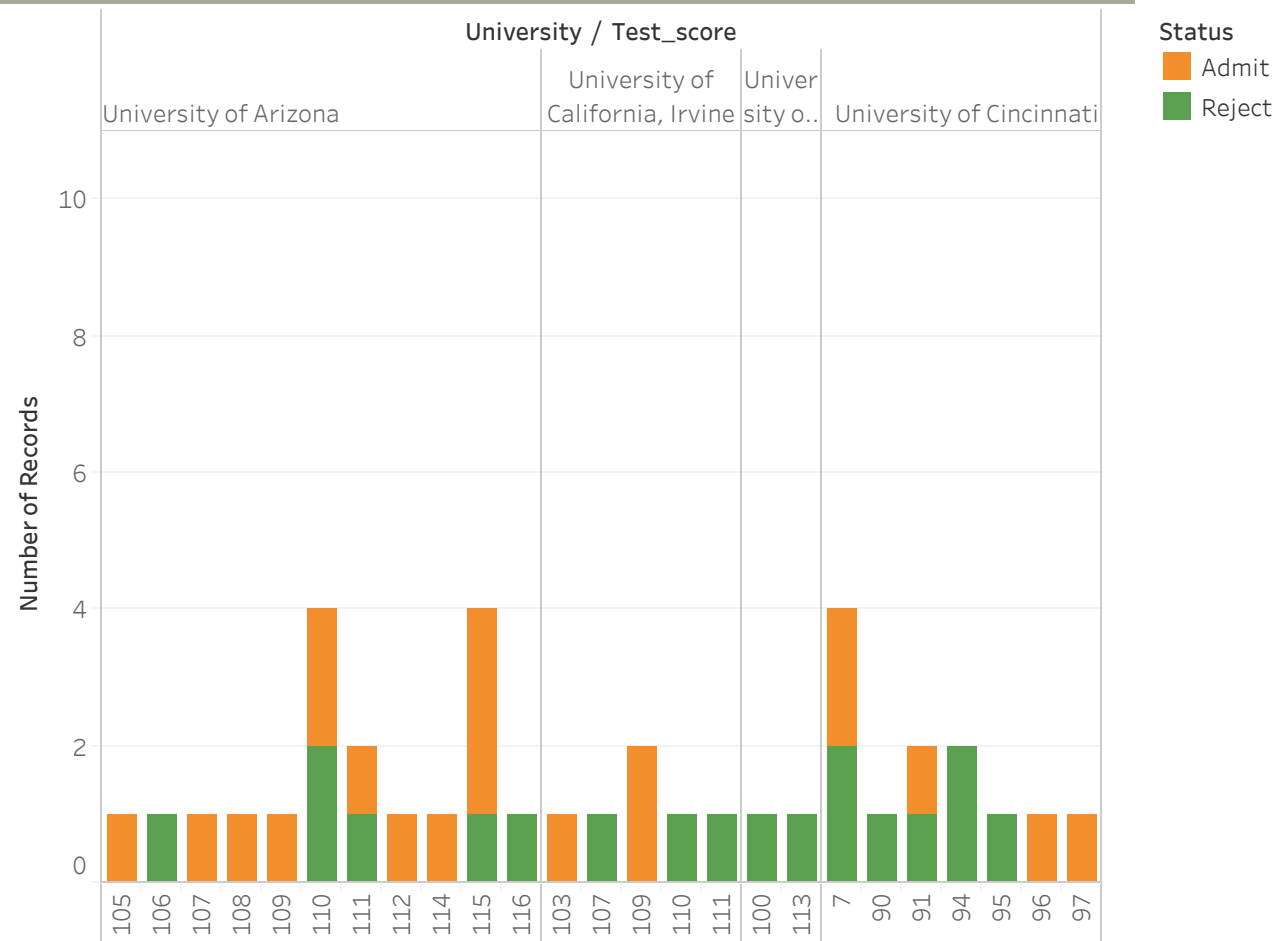
Sum of Number of Records for each Test_score broken down by University. Color shows details about Status. The view is filtered on Test_score and Status. The Test_score filter excludes Null and 0. The Status filter keeps Admit and Reject.

Admits & Rejects w.r.t Tofel and IELTS Score



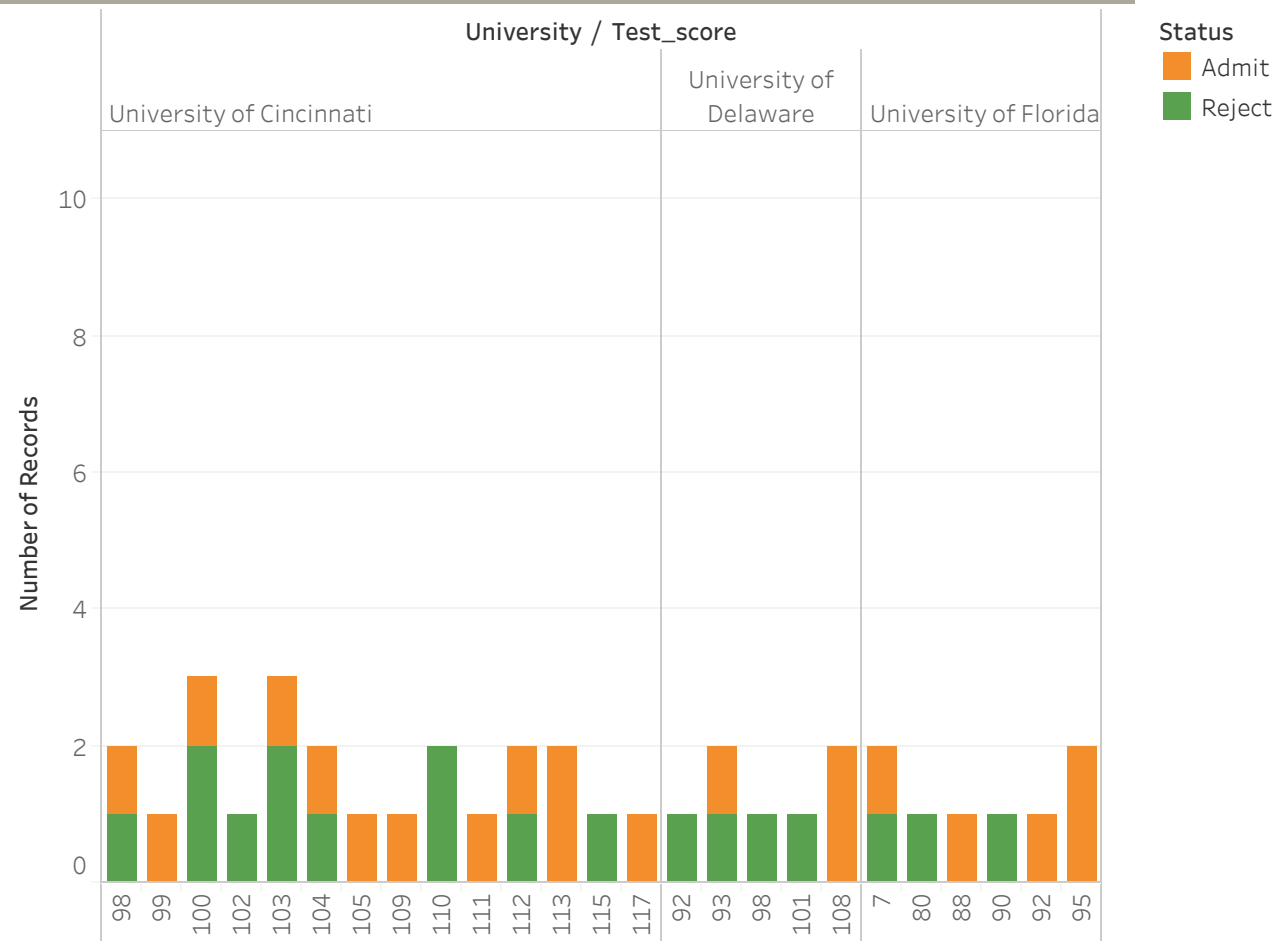
Sum of Number of Records for each Test_score broken down by University. Color shows details about Status. The view is filtered on Test_score and Status. The Test_score filter excludes Null and 0. The Status filter keeps Admit and Reject.

Admits & Rejects w.r.t Tofel and IELTS Score



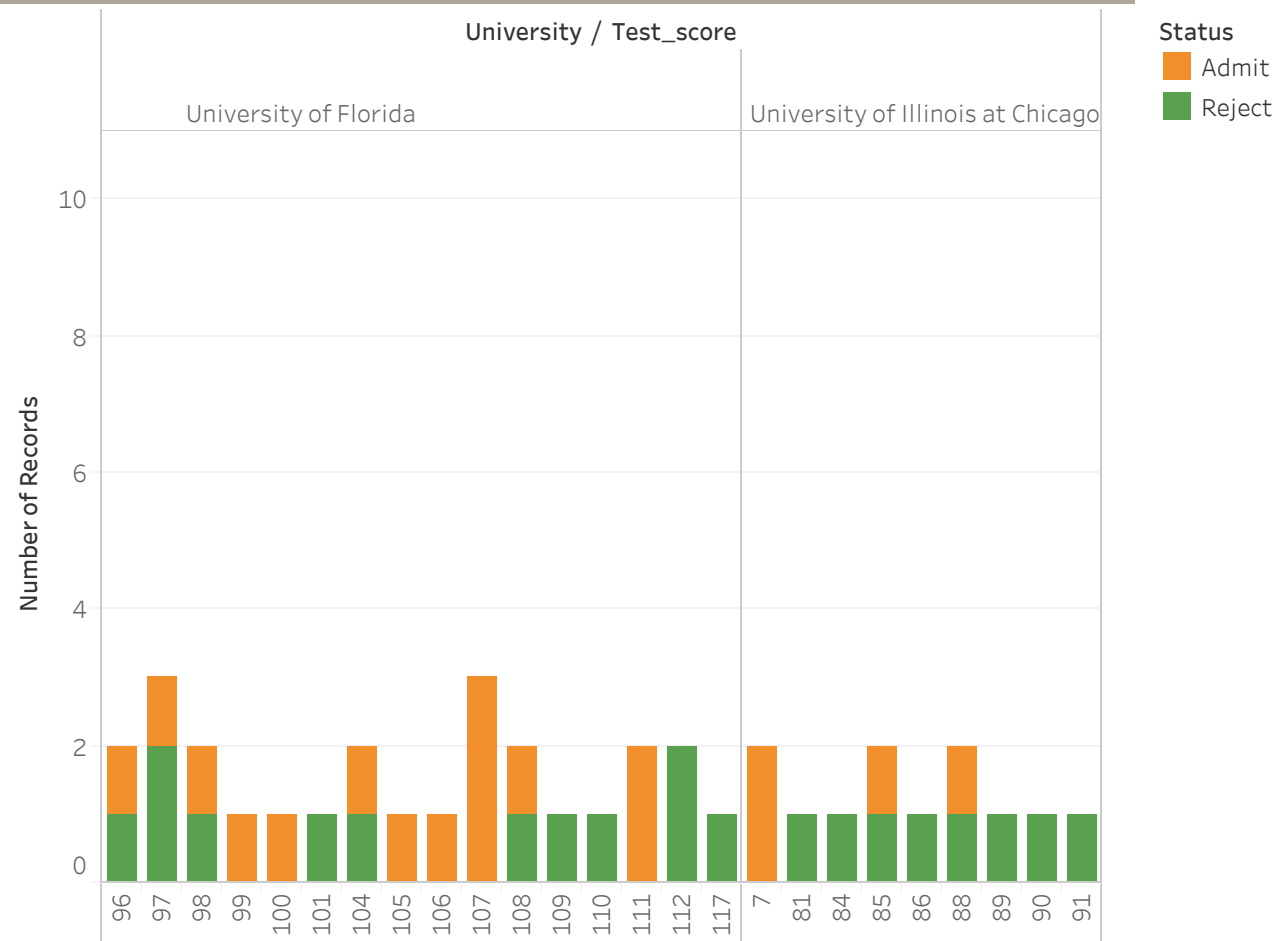
Sum of Number of Records for each Test_score broken down by University. Color shows details about Status. The view is filtered on Test_score and Status. The Test_score filter excludes Null and 0. The Status filter keeps Admit and Reject.

Admits & Rejects w.r.t Tofel and IELTS Score



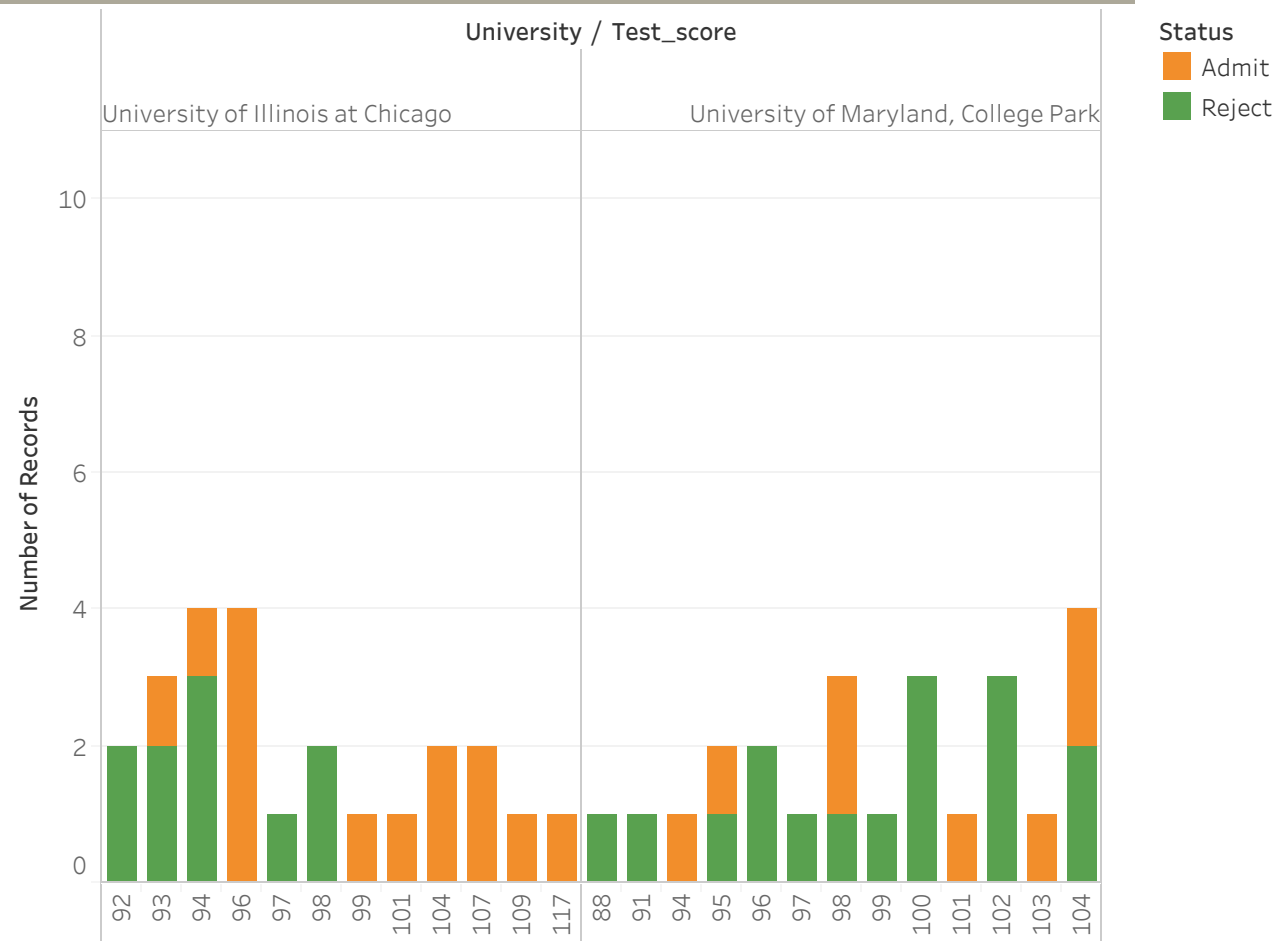
Sum of Number of Records for each Test_score broken down by University. Color shows details about Status. The view is filtered on Test_score and Status. The Test_score filter excludes Null and 0. The Status filter keeps Admit and Reject.

Admits & Rejects w.r.t Tofel and IELTS Score



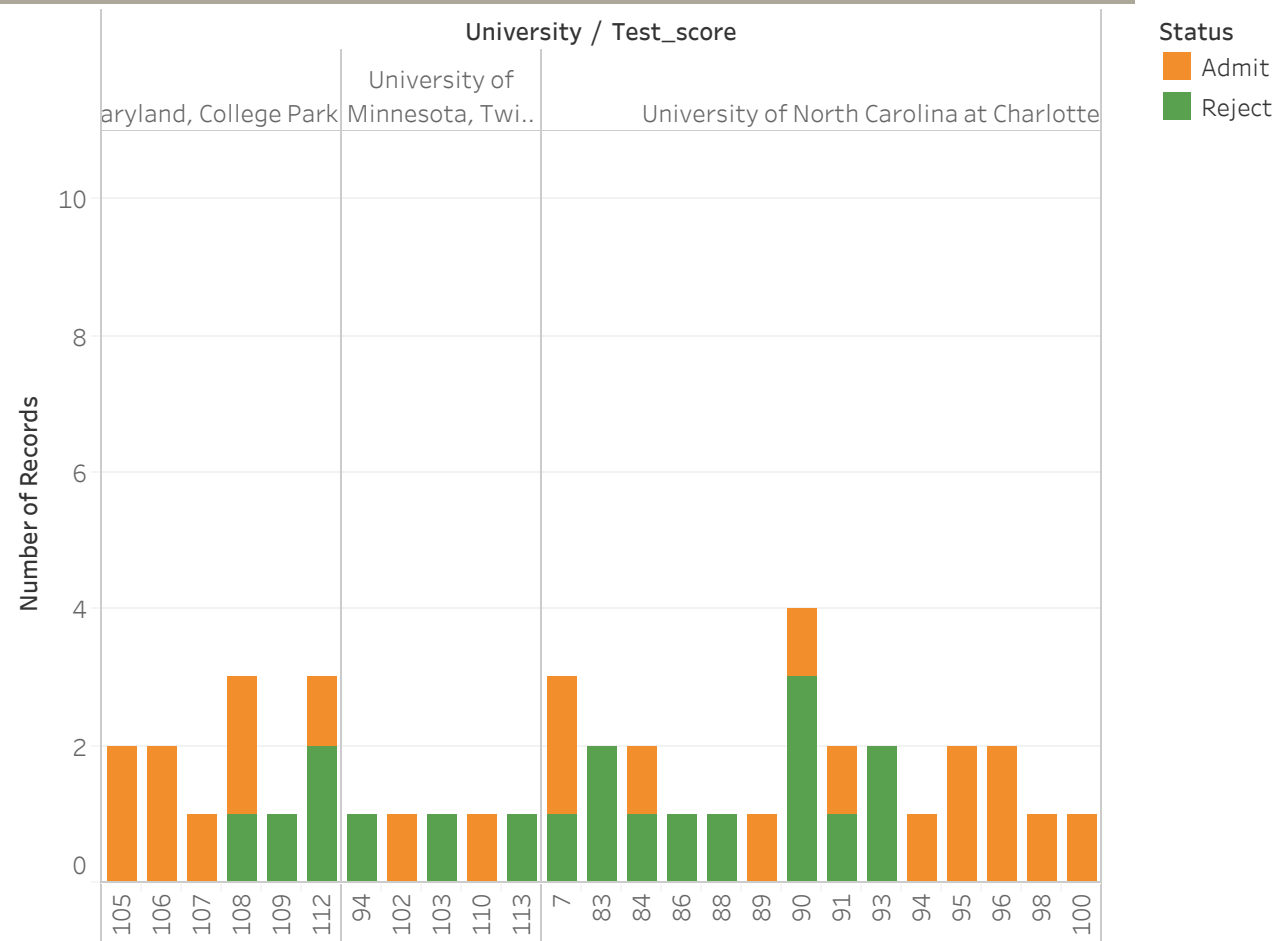
Sum of Number of Records for each Test_score broken down by University. Color shows details about Status. The view is filtered on Test_score and Status. The Test_score filter excludes Null and 0. The Status filter keeps Admit and Reject.

Admits & Rejects w.r.t Tofel and IELTS Score



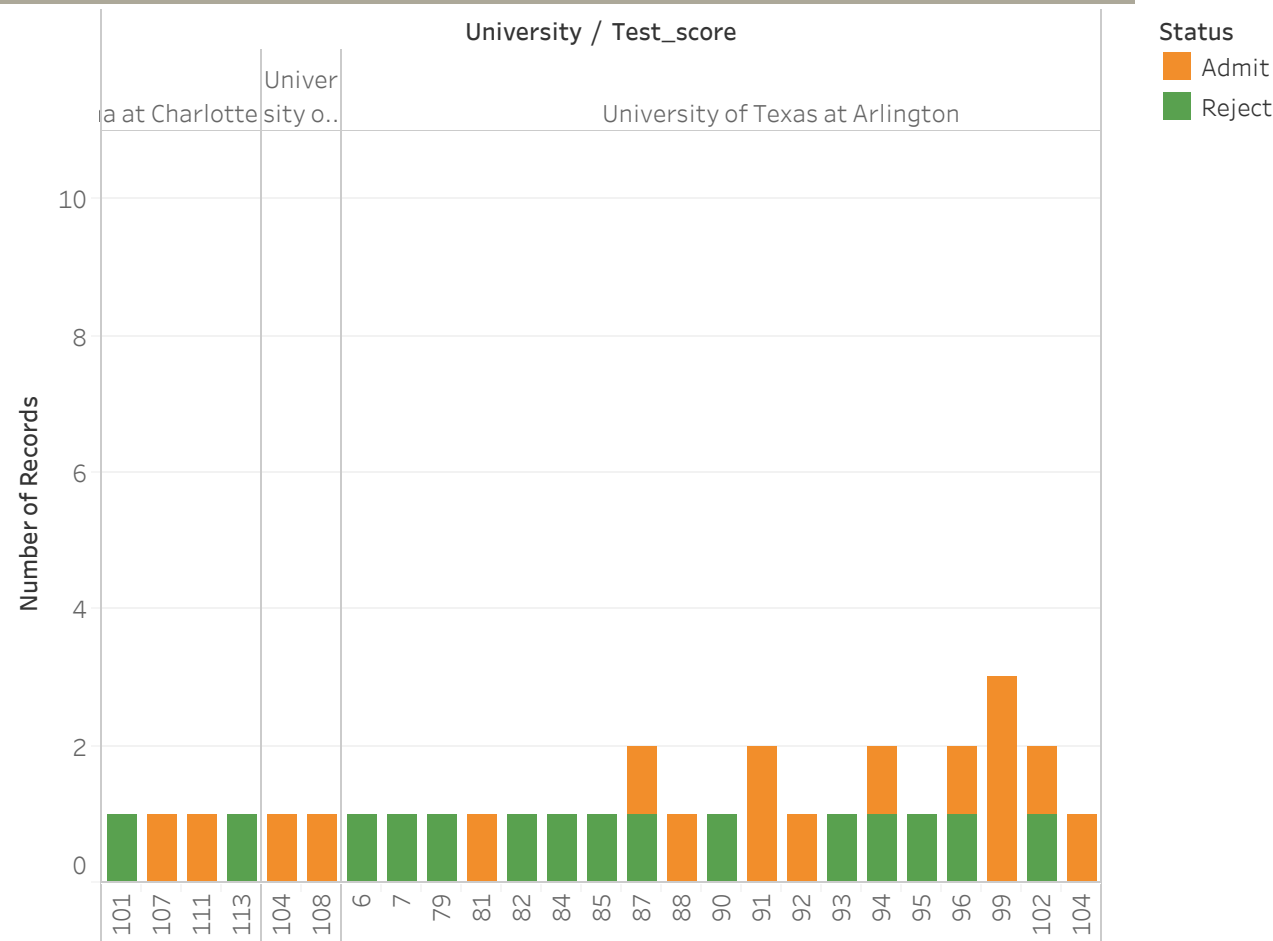
Sum of Number of Records for each Test_score broken down by University. Color shows details about Status. The view is filtered on Test_score and Status. The Test_score filter excludes Null and 0. The Status filter keeps Admit and Reject.

Admits & Rejects w.r.t Tofel and IELTS Score



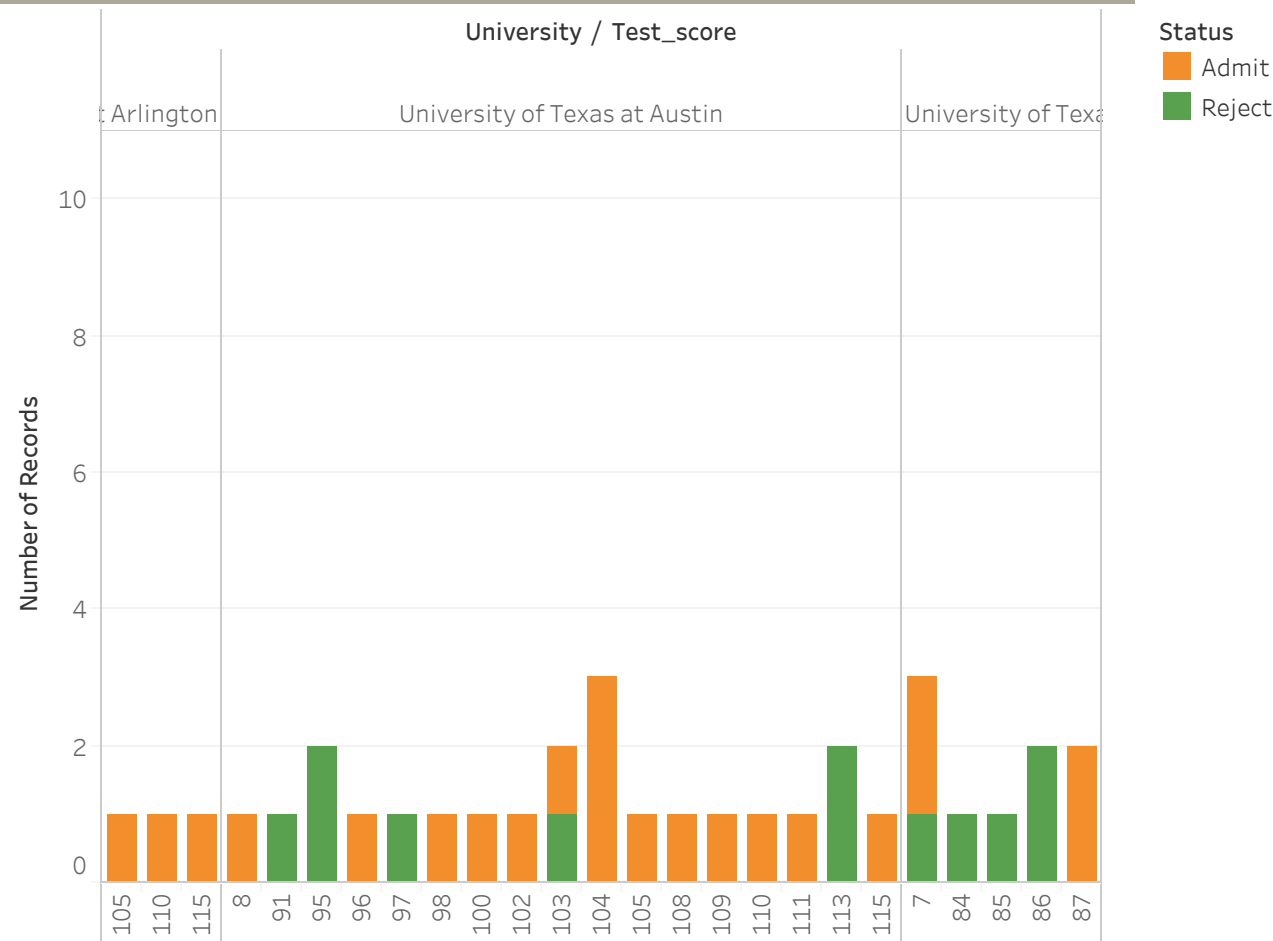
Sum of Number of Records for each Test_score broken down by University. Color shows details about Status. The view is filtered on Test_score and Status. The Test_score filter excludes Null and 0. The Status filter keeps Admit and Reject.

Admits & Rejects w.r.t Tofel and IELTS Score



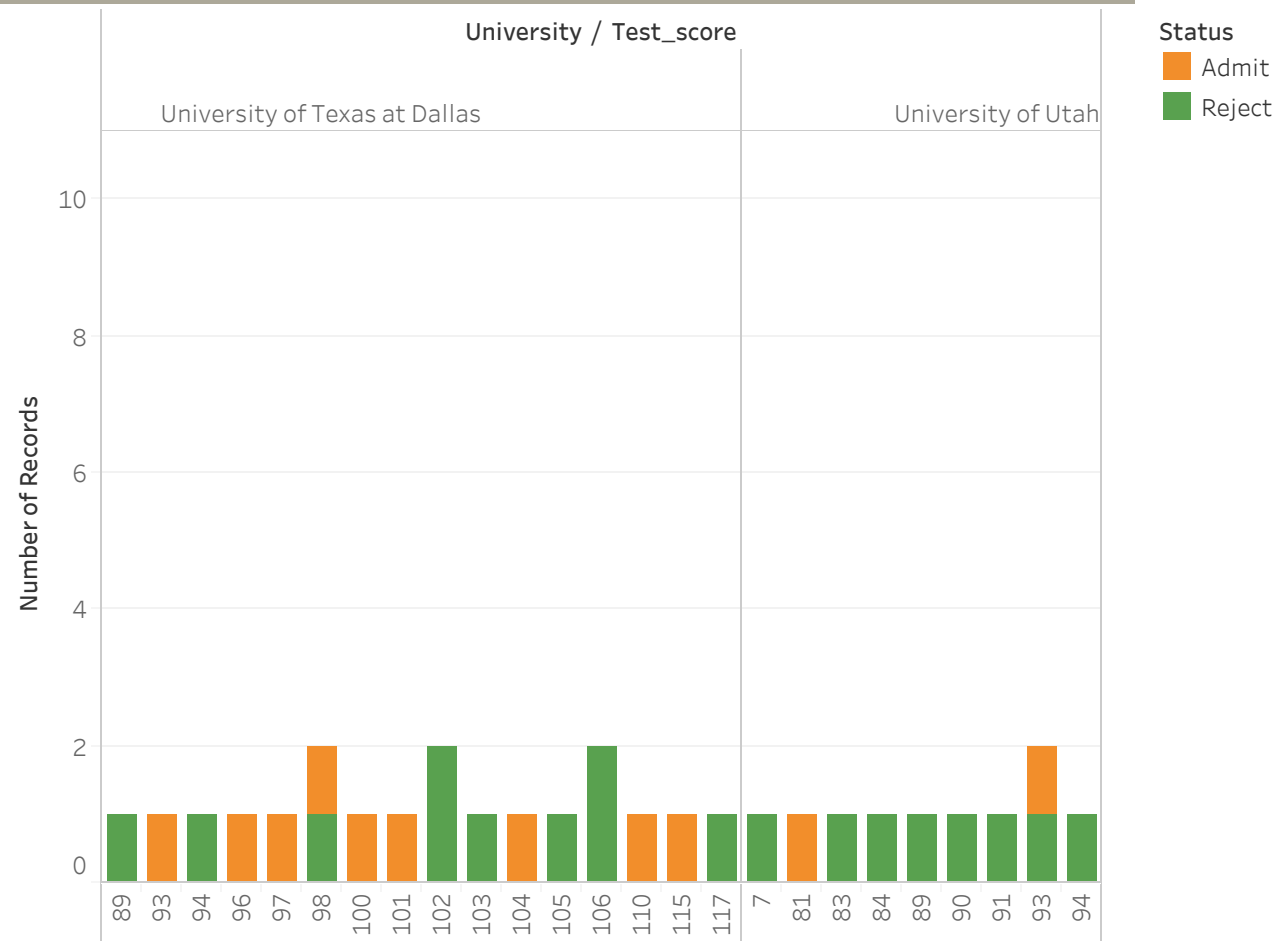
Sum of Number of Records for each Test_score broken down by University. Color shows details about Status. The view is filtered on Test_score and Status. The Test_score filter excludes Null and 0. The Status filter keeps Admit and Reject.

Admits & Rejects w.r.t Tofel and IELTS Score



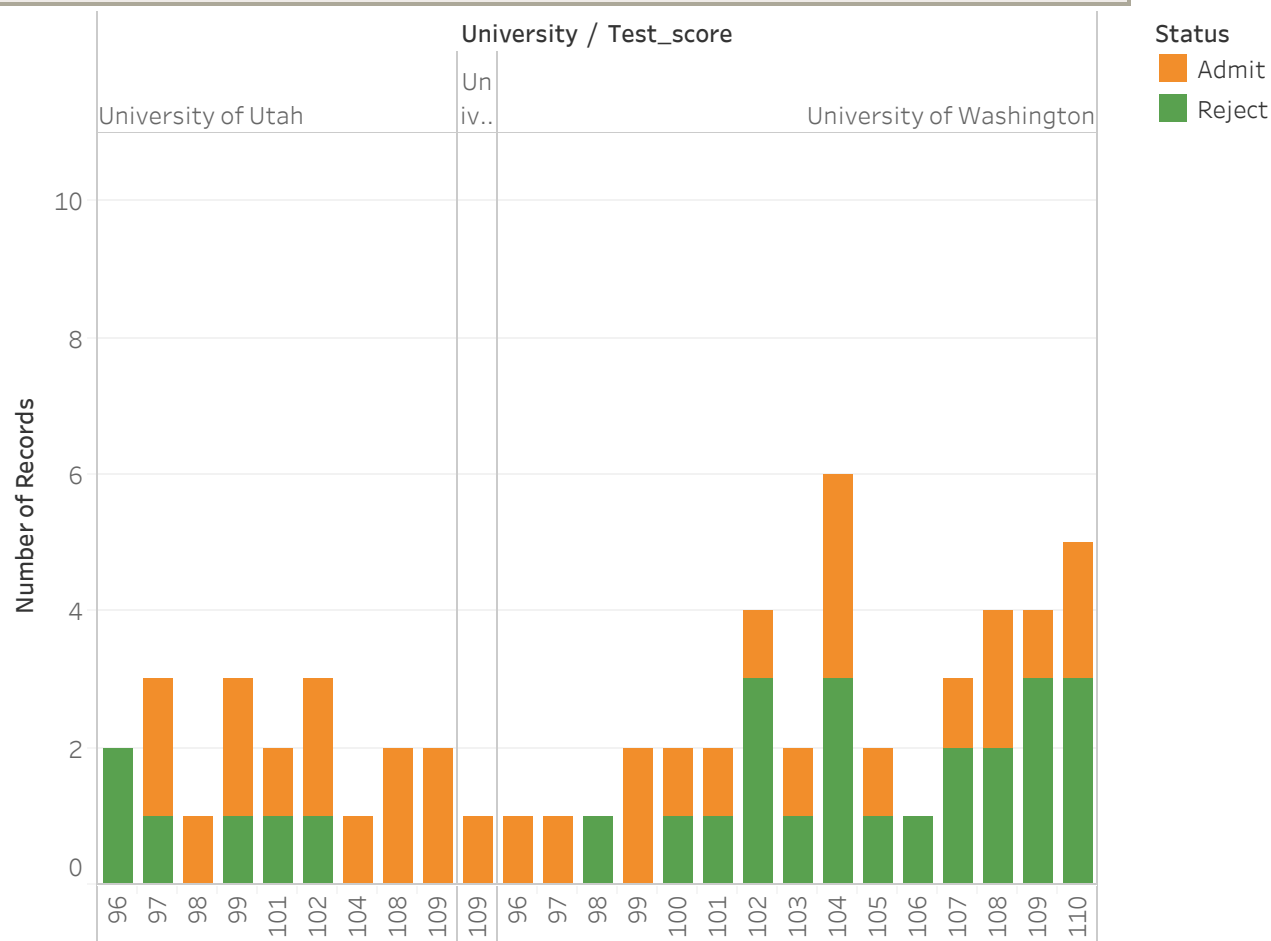
Sum of Number of Records for each Test_score broken down by University. Color shows details about Status. The view is filtered on Test_score and Status. The Test_score filter excludes Null and 0. The Status filter keeps Admit and Reject.

Admits & Rejects w.r.t Tofel and IELTS Score



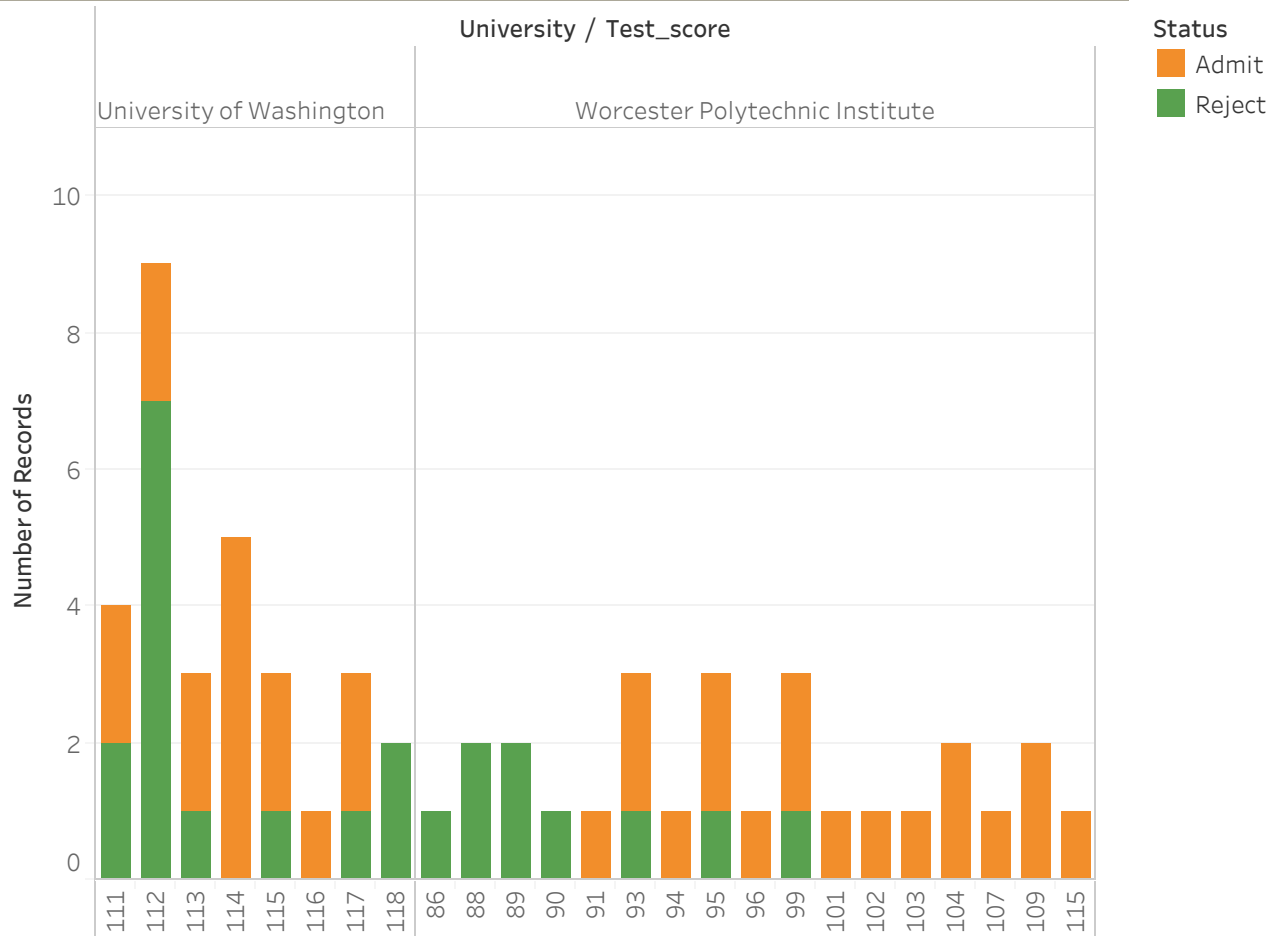
Sum of Number of Records for each Test_score broken down by University. Color shows details about Status. The view is filtered on Test_score and Status. The Test_score filter excludes Null and 0. The Status filter keeps Admit and Reject.

Admits & Rejects w.r.t Tofel and IELTS Score



Sum of Number of Records for each Test_score broken down by University. Color shows details about Status. The view is filtered on Test_score and Status. The Test_score filter excludes Null and 0. The Status filter keeps Admit and Reject.

Admits & Rejects w.r.t Tofel and IELTS Score



Sum of Number of Records for each Test_score broken down by University. Color shows details about Status. The view is filtered on Test_score and Status. The Test_score filter excludes Null and 0. The Status filter keeps Admit and Reject.

Applications which were Rejected



Sum of Number of Records for each Gre broken down by Status, University, Work_Ex and Undergrad (group). Color shows details about Status. The view is filtered on University, Status and Gre. The University filter keeps 36 of 44 members. The Status filter keeps Reject. The Gre filter keeps 20 of 58 members.

Applications which were Rejected

Status	University	Work_Ex	Undergrad (group)	Gre			Status
Reject	Indiana University Bloomington	14 months	7-7.5 CGPA	312			<div>Reject</div>
		18 months	60%-65%	312			
		20 months	65%-70%	312			
		24 months	8.5-9 CGPA	312			
			70%-75%	311			
		26 months	70%-75%	316			
		28 months	70%-75%	314			
		30 months	8.5-9 CGPA	306			
		36 months	8.5-9 CGPA	308			
		38 months	75%-80%	313			
		NA	9 CGPA and above	315			
	Iowa State University	4 months	7-7.5 CGPA	307			
		11 months	7-7.5 CGPA	308			
		12 months	6.5-7 CGPA	310			
		17 months	7-7.5 CGPA	306			
			65%-70%	313			
		18 months	7.5-8 CGPA	308			
		20 months	5-6 CGPA	318			
		22 months	7.5-8 CGPA	303			
			8.5-9 CGPA	316			
		25 months	6.5-7 CGPA	310			
		29 months	7-7.5 CGPA	309			
		33 months	60%-65%	303			
		36 months	70%-75%	305			
		46 months	7-7.5 CGPA	314			
		50 months	7.5-8 CGPA	301			
	New York University	6 months	8-8.5 CGPA	305			
			70%-75%	310			
		9 months	6.5-7 CGPA	316			
		10 months	8.5-9 CGPA	321			
			70%-75%	315			
		12 months	7-7.5 CGPA	321			
		14 months	7.5-8 CGPA	312			
		20 months	7-7.5 CGPA	315			
			60%-65%	306			
		30 months	6-6.5 CGPA	307			
			7.5-8 CGPA	302			
		43 months	50%-59%	313			
		48 months	70%-75%	310			
		NA	8-8.5 CGPA	310			
	Northeastern University	NA	60%-65%	316			
			7-7.5 CGPA	300			
		5 months	7-7.5 CGPA	300			
		6 months	50%-59%	298			
		20 months	60%-65%	307			
			70%-75%	301			
		23 months	70%-75%	303			
		25 months	8-8.5 CGPA	315			
		40 months	75%-80%	316			
Northwestern University	NA	7-7.5 CGPA	300				
			301				
			314				
Northwestern University	47 months	8-8.5 CGPA	303				
	NA	50%-59%	314				
Pennsylvania State University	1 month	75%-80%	307				
	32 months	80%-85%	313				
				0	1	2	3
				Number of Records			

0 1 2 3
Number of Records

Sum of Number of Records for each Gre broken down by Status, University, Work_Ex and Undergrad (group). Color shows details about Status. The view is filtered on University, Status and Gre. The University filter keeps 36 of 44 members. The Status filter keeps Reject. The Gre filter keeps 20 of 58 members.

Applications which were Rejected



Sum of Number of Records for each Gre broken down by Status, University, Work_Ex and Undergrad (group). Color shows details about Status. The view is filtered on University, Status and Gre. The University filter keeps 36 of 44 members. The Status filter keeps Reject. The Gre filter keeps 20 of 58 members.

Applications which were Rejected

Status	University	Work_Ex	Undergrad (group)	Gre	Status
Reject	University at Buffalo SUNY	4 months	7-7.5 CGPA	307	Reject
		9 months	7-7.5 CGPA	308	
		12 months	50%-59%	308	
		14 months	7-7.5 CGPA	310	
		25 months	7.5-8 CGPA	311	
		26 months	9 CGPA and above	308	
		29 months	60%-65%	305	
				308	
			70%-75%	300	
		30 months	85%-90%	309	
		34 months	70%-75%	305	
		40 months	9 CGPA and above	305	
		45 months	8.5-9 CGPA	307	
		50 months	7.5-8 CGPA	301	
		54 months	65%-70%	308	
		60 months	6.5-7 CGPA	312	
		NA	7.5-8 CGPA	312	
	University of Arizona	1 month	7-7.5 CGPA	298	
		3 months	7-7.5 CGPA	314	
		13 months	70%-75%	309	
		19 months	7-7.5 CGPA	313	
		23 months	7-7.5 CGPA	313	
		24 months	70%-75%	311	
		30 months	65%-70%	315	
		43 months	9 CGPA and above	305	
			65%-70%	308	
		50 months	65%-70%	311	
		54 months	7.5-8 CGPA	316	
		NA	7.5-8 CGPA	307	
			10 CGPA	306	
			70%-75%	306	
	University of California, Irvine	25 months	8-8.5 CGPA	318	
		26 months	50%-59%	321	
	University of California, L.	20 months	8.5-9 CGPA	321	
	University of Cincinnati	1 month	8-8.5 CGPA	315	
		17 months	7-7.5 CGPA	309	
		20 months	65%-70%	306	
		25 months	75%-80%	311	
		27 months	60%-65%	306	
		30 months	9 CGPA and above	300	
		34 months	70%-75%	305	
		35 months	7.5-8 CGPA	306	
		37 months	70%-75%	307	
		40 months	6-6.5 CGPA	307	
		NA	7.5-8 CGPA	313	
	University of Delaware	1 month	6.5-7 CGPA	306	
		25 months	7-7.5 CGPA	305	
		NA	75%-80%	312	
	University of Florida	3 months	8-8.5 CGPA	313	
		5 months	6.5-7 CGPA	316	
		11 months	8.5-9 CGPA	303	
		13 months	7-7.5 CGPA	315	
		22 months	50%-59%	300	
		24 months	65%-70%	301	
		25 months	7-7.5 CGPA	315	

0 1 2 3
Number of Records

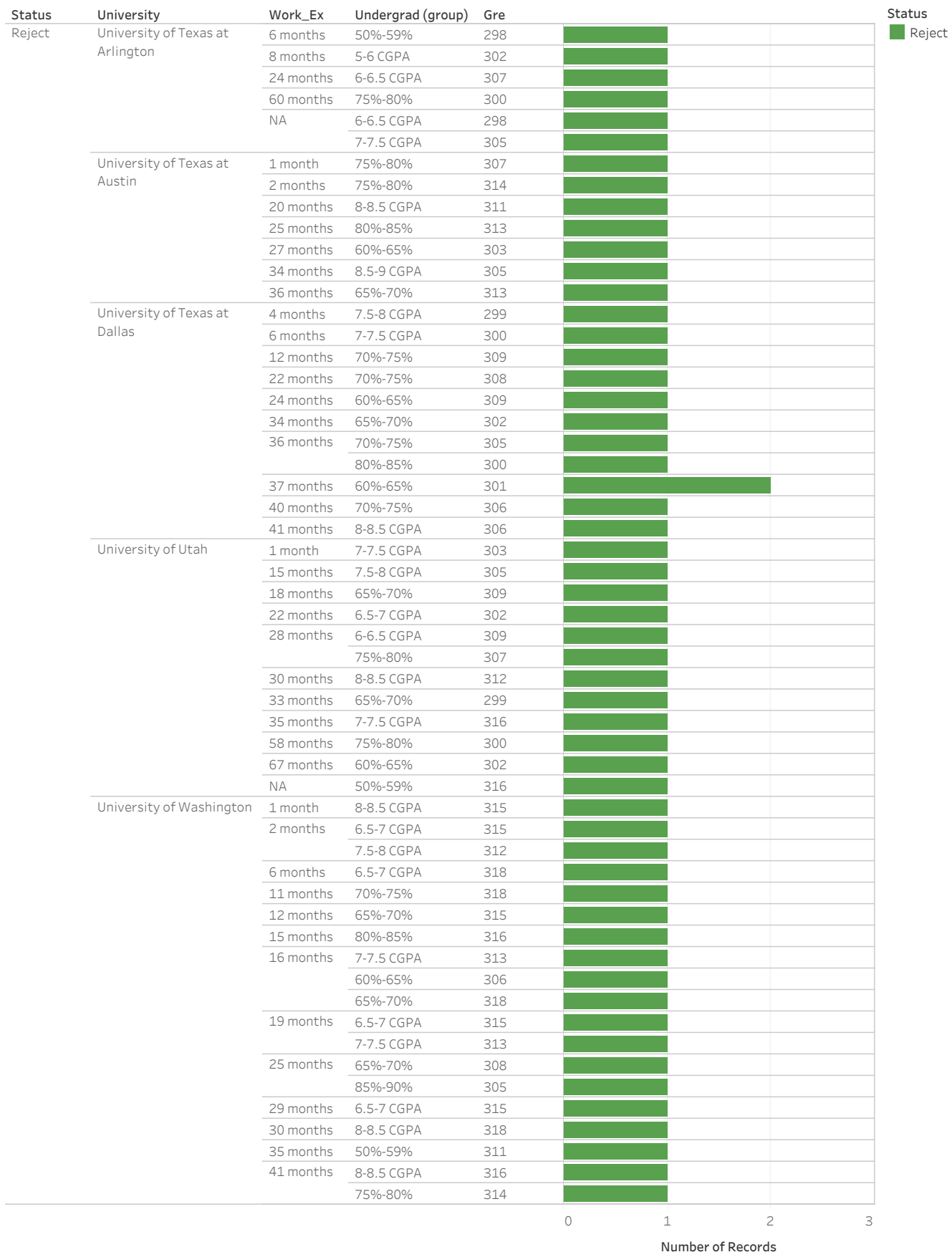
Sum of Number of Records for each Gre broken down by Status, University, Work_Ex and Undergrad (group). Color shows details about Status. The view is filtered on University, Status and Gre. The University filter keeps 36 of 44 members. The Status filter keeps Reject. The Gre filter keeps 20 of 58 members.

Applications which were Rejected



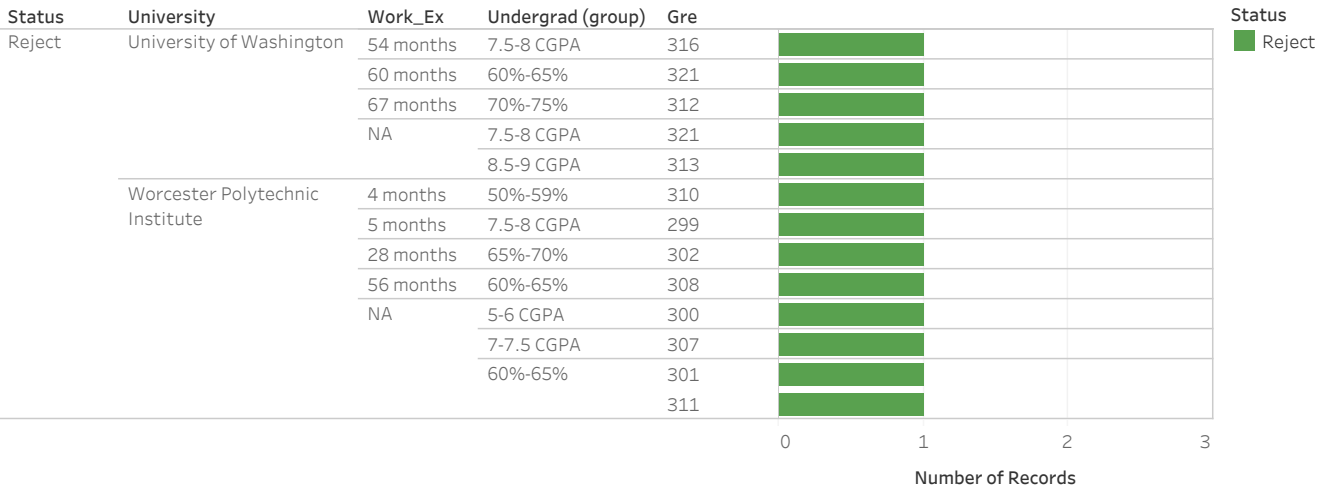
Sum of Number of Records for each Gre broken down by Status, University, Work_Ex and Undergrad (group). Color shows details about Status. The view is filtered on University, Status and Gre. The University filter keeps 36 of 44 members. The Status filter keeps Reject. The Gre filter keeps 20 of 58 members.

Applications which were Rejected



Sum of Number of Records for each Gre broken down by Status, University, Work_Ex and Undergrad (group). Color shows details about Status. The view is filtered on University, Status and Gre. The University filter keeps 36 of 44 members. The Status filter keeps Reject. The Gre filter keeps 20 of 58 members.

Applications which were Rejected



Applications which were Accepted

Status	University	Work_Ex	Undergrad (group)	Gre	Status
Admit	Arizona State University	3 months	75%-80%	315	Admit
		6 months	6.5-7 CGPA	318	
		12 months	7-7.5 CGPA	321	
		15 months	60%-65%	305	
		16 months	7.5-8 CGPA	314	
		22 months	65%-70%	310	
		24 months	8.5-9 CGPA	312	
		25 months	7.5-8 CGPA	311	
		27 months	60%-65%	306	
		30 months	80%-85%	299	
		31 months	8-8.5 CGPA	305	
		34 months	8-8.5 CGPA	307	
		38 months	75%-80%	313	
		60 months	80%-85%	301	
		74 months	65%-70%	301	
		NA	7-7.5 CGPA	305	
				310	
			70%-75%	306	
	Boston University	5 months	6.5-7 CGPA	316	
		6 months	6-6.5 CGPA	300	
		8 months	5-6 CGPA	296	
		10 months	7-7.5 CGPA	309	
		20 months	50%-59%	298	
		22 months	70%-75%	310	
		26 months	70%-75%	315	
		82 months	50%-59%	310	
	Carnegie Mellon University	3 months	8-8.5 CGPA	316	
			8.5-9 CGPA	315	
		6 months	85%-90%	315	
		8 months	80%-85%	315	
		13 months	9 CGPA and above	329	
		14 months	7-7.5 CGPA	310	
		15 months	7-7.5 CGPA	308	
		16 months	8.5-9 CGPA	317	
			9 CGPA and above	318	
		18 months	80%-85%	321	
		19 months	9 CGPA and above	315	
		21 months	7-7.5 CGPA	324	
			8-8.5 CGPA	316	
		22 months	75%-80%	314	
		23 months	8-8.5 CGPA	317	
		24 months	8-8.5 CGPA	320	
				326	
			8.5-9 CGPA	314	
			65%-70%	314	
		25 months	85%-90%	305	
		26 months	70%-75%	319	
		27 months	65%-70%	323	
			75%-80%	322	
			90% And above	318	
		30 months	7.5-8 CGPA	320	
			8-8.5 CGPA	318	
		32 months	8.5-9 CGPA	317	
		36 months	8.5-9 CGPA	317	
			75%-80%	321	

0 1 2 3
Number of Records

Sum of Number of Records for each Gre broken down by Status, University, Work_Ex and Undergrad (group). Color shows details about Status. The view is filtered on Status, University and Gre. The Status filter keeps Admit. The University filter keeps 38 of 44 members. The Gre filter keeps 43 of 58 members.

Applications which were Accepted

Status	University	Work_Ex	Undergrad (group)	Gre	Status
Admit	Carnegie Mellon University	38 months	75%-80%	314	Admit
		42 months	7.5-8 CGPA	316	
		44 months	75%-80%	316	
		60 months	8.5-9 CGPA	316	
			65%-70%	320	
		144 months	75%-80%	329	
		NA	8-8.5 CGPA	330	
				334	
			65%-70%	324	
	Drexel University	4 months	7-7.5 CGPA	309	
			8-8.5 CGPA	305	
		6 months	6.5-7 CGPA	314	
			8-8.5 CGPA	305	
				314	
			50%-59%	298	
		8 months	8-8.5 CGPA	302	
		20 months	7.5-8 CGPA	300	
		27 months	6.5-7 CGPA	308	
		28 months	65%-70%	302	
		41 months	8-8.5 CGPA	307	
		NA	6.5-7 CGPA	309	
			7.5-8 CGPA	302	
			8-8.5 CGPA	309	
			80%-85%	310	
	Illinois Institute of Technology	1 month	7-7.5 CGPA	302	
			7.5-8 CGPA	303	
		4 months	60%-65%	304	
		5 months	8-8.5 CGPA	299	
		8 months	50%-59%	293	
		18 months	6-6.5 CGPA	311	
		24 months	65%-70%	302	
		26 months	6.5-7 CGPA	307	
			65%-70%	305	
		27 months	65%-70%	291	
		29 months	60%-65%	300	
		30 months	65%-70%	305	
		32 months	7.5-8 CGPA	295	
		34 months	7-7.5 CGPA	296	
		35 months	50%-59%	294	
		36 months	80%-85%	300	
		40 months	8-8.5 CGPA	306	
		67 months	8.5-9 CGPA	299	
	Indiana University Bloomington	NA	6-6.5 CGPA	296	
			60%-65%	306	
		1 month	9 CGPA and above	326	
		2 months	8-8.5 CGPA	325	
		7 months	7.5-8 CGPA	323	
		9 months	65%-70%	303	
		11 months	9 CGPA and above	319	
		13 months	80%-85%	316	
		18 months	8.5-9 CGPA	320	
		28 months	80%-85%	320	
		30 months	8-8.5 CGPA	318	
		31 months	8-8.5 CGPA	313	
		35 months	7.5-8 CGPA	319	

0 1 2 3
Number of Records

Sum of Number of Records for each Gre broken down by Status, University, Work_Ex and Undergrad (group). Color shows details about Status. The view is filtered on Status, University and Gre. The Status filter keeps Admit. The University filter keeps 38 of 44 members. The Gre filter keeps 43 of 58 members.

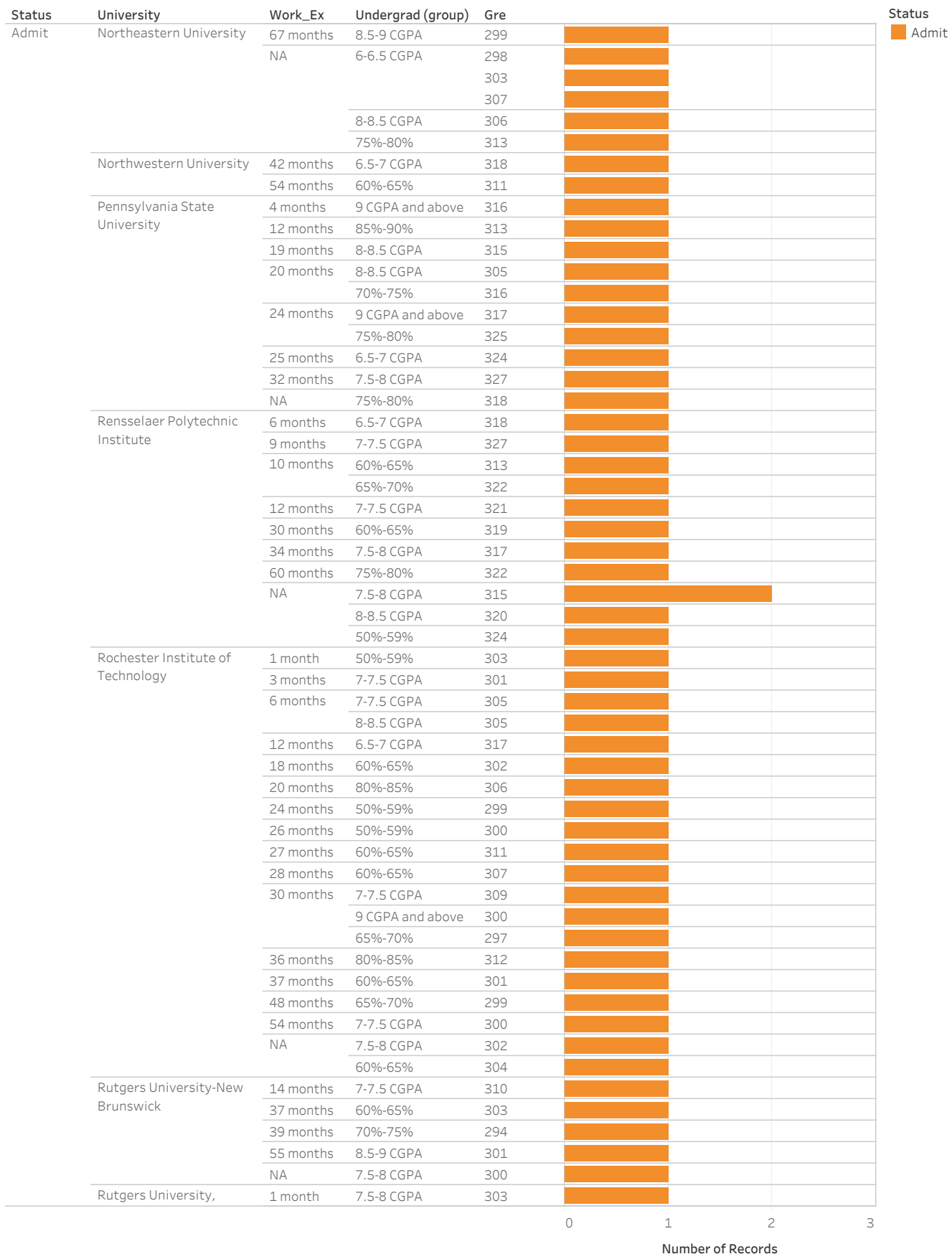
Applications which were Accepted

Status	University	Work_Ex	Undergrad (group)	Gre	Status
Admit	Indiana University Bloomington	NA	7-7.5 CGPA	315	Admit
			8-8.5 CGPA	325	
			60%-65%	316	
			65%-70%	312	
				324	
			70%-75%	319	
	Iowa State University	3 months	7.5-8 CGPA	309	
		8 months	6-6.5 CGPA	325	
		11 months	65%-70%	313	
		18 months	8.5-9 CGPA	316	
		20 months	70%-75%	311	
			7-7.5 CGPA	310	
		25 months	70%-75%	309	
			65%-70%	311	
		29 months	70%-75%	311	
		33 months	7.5-8 CGPA	307	
		34 months	8.5-9 CGPA	308	
		39 months	7.5-8 CGPA	305	
		40 months	7.5-8 CGPA	313	
		42 months	8-8.5 CGPA	315	
		43 months	75%-80%	309	
		55 months	80%-85%	306	
		56 months	60%-65%	308	
		72 months	70%-75%	305	
		NA	65%-70%	321	
			70%-75%	309	
	New York University	15 months	70%-75%	307	
		16 months	7-7.5 CGPA	304	
		17 months	7.5-8 CGPA	320	
		20 months	7.5-8 CGPA	312	
		24 months	65%-70%	330	
		25 months	7-7.5 CGPA	311	
		26 months	9 CGPA and above	308	
		33 months	70%-75%	318	
		34 months	90% And above	320	
		35 months	7.5-8 CGPA	311	
			50%-59%	311	
		36 months	7.5-8 CGPA	316	
		41 months	75%-80%	314	
		42 months	60%-65%	326	
		44 months	7-7.5 CGPA	323	
		60 months	8-8.5 CGPA	313	
			65%-70%	320	
		88 months	70%-75%	310	
		NA	8-8.5 CGPA	320	
	Northeastern University	3 months	7-7.5 CGPA	296	
		8 months	8-8.5 CGPA	305	
			5-6 CGPA	302	
			8.5-9 CGPA	305	
		20 months	80%-85%	306	
		24 months	60%-65%	331	
		38 months	50%-59%	309	
		51 months	70%-75%	305	
		60 months	65%-70%	303	
			70%-75%	306	

0 1 2 3
Number of Records

Sum of Number of Records for each Gre broken down by Status, University, Work_Ex and Undergrad (group). Color shows details about Status. The view is filtered on Status, University and Gre. The Status filter keeps Admit. The University filter keeps 38 of 44 members. The Gre filter keeps 43 of 58 members.

Applications which were Accepted




Sum of Number of Records for each Gre broken down by Status, University, Work_Ex and Undergrad (group). Color shows details about Status. The view is filtered on Status, University and Gre. The Status filter keeps Admit. The University filter keeps 38 of 44 members. The Gre filter keeps 43 of 58 members.

Applications which were Accepted

Status	University	Work_Ex	Undergrad (group)	Gre			Status
Admit	Rutgers University, Newark	2 months	7.5-8 CGPA	310			Admit
		3 months	3.5 CGPA	308			
		6 months	6-6.5 CGPA	303			
		12 months	6-6.5 CGPA	294			
		14 months	60%-65%	303			
		16 months	8.5-9 CGPA	294			
		19 months	6.5-7 CGPA	297			
		26 months	60%-65%	295			
		27 months	65%-70%	291			
		30 months	65%-70%	298			
		31 months	60%-65%	306			
		32 months	60%-65%	299			
		33 months	7-7.5 CGPA	293			
		35 months	50%-59%	294			
		36 months	50%-59%	310			
		56 months	65%-70%	300			
		82 months	65%-70%	300			
		NA	6.5-7 CGPA	294			
	Santa Clara University	2 months	8.5-9 CGPA	309			
		5 months	60%-65%	301			
		6 months	80%-85%	317			
		7 months	7-7.5 CGPA	298			
		12 months	3.1 CGPA	322			
		15 months	6.5-7 CGPA	319			
		28 months	70%-75%	322			
		29 months	60%-65%	308			
		30 months	60%-65%	307			
		34 months	7-7.5 CGPA	306			
		37 months	60%-65%	301			
		46 months	8-8.5 CGPA	304			
		48 months	80%-85%	314			
		52 months	70%-75%	307			
		54 months	8-8.5 CGPA	307			
		74 months	9 CGPA and above	304			
		NA	8-8.5 CGPA	317			
			60%-65%	316			
		70%-75%	306				
		75%-80%	307				
Stevens Institute of Technology	3 months	50%-59%	301				
	6 months	6-6.5 CGPA	303				
		50%-59%	300				
	19 months	6.5-7 CGPA	297				
	24 months	60%-65%	331				
		65%-70%	314				
	26 months	7-7.5 CGPA	304				
	36 months	50%-59%	310				
	38 months	6-6.5 CGPA	308				
	41 months	65%-70%	301				
	61 months	8-8.5 CGPA	304				
	NA	5-6 CGPA	299				
		6-6.5 CGPA	298				
			313				
		6.5-7 CGPA	309				
		7-7.5 CGPA	308				
			313				
					0		
					1		
					2		
					3		
Number of Records							

Sum of Number of Records for each Gre broken down by Status, University, Work_Ex and Undergrad (group). Color shows details about Status. The view is filtered on Status, University and Gre. The Status filter keeps Admit. The University filter keeps 38 of 44 members. The Gre filter keeps 43 of 58 members.

Applications which were Accepted

Status	University	Work_Ex	Undergrad (group)	Gre	Status
Admit	Stevens Institute of Technology	NA	8-8.5 CGPA	312	
			10 CGPA	306	
			60%-65%	306	
	Syracuse University	1 month	7-7.5 CGPA	302	
			60%-65%	317	
		3 months	3.5 CGPA	308	
		12 months	7.5-8 CGPA	304	
		14 months	6.5-7 CGPA	319	
			7-7.5 CGPA	310	
		19 months	65%-70%	308	
		20 months	8.5-9 CGPA	312	
		24 months	8-8.5 CGPA	300	
		27 months	7-7.5 CGPA	303	
		30 months	65%-70%	302	
		36 months	75%-80%	310	
		37 months	75%-80%	307	
		40 months	65%-70%	307	
		42 months	70%-75%	306	
		60 months	80%-85%	301	
		NA	7.5-8 CGPA	307	
			9 CGPA and above	314	
	Texas A&M; University, College Station	2 months	8-8.5 CGPA	325	
		3 months	7.5-8 CGPA	309	
		6 months	75%-80%	314	
		12 months	7-7.5 CGPA	330	
			7.5-8 CGPA	310	
		16 months	8-8.5 CGPA	309	
		20 months	8.5-9 CGPA	312	
			70%-75%	296	
		24 months	80%-85%	313	
		27 months	75%-80%	322	
		30 months	7.5-8 CGPA	320	
			50%-59%	320	
			65%-70%	315	
		34 months	8-8.5 CGPA	307	
				317	
		60 months	85%-90%	309	
		-1 months	75%-80%	318	
	University at Buffalo SUNY	6 months	70%-75%	310	
		13 months	80%-85%	323	
		18 months	65%-70%	317	
			75%-80%	304	
		20 months	80%-85%	301	
		23 months	7-7.5 CGPA	308	
		24 months	8-8.5 CGPA	314	
			80%-85%	313	
		25 months	6.5-7 CGPA	317	
		26 months	60%-65%	310	
		30 months	50%-59%	320	
			85%-90%	314	
		40 months	50%-59%	311	
			60%-65%	314	
		43 months	65%-70%	308	
		50 months	75%-80%	312	
		57 months	7.5-8 CGPA	317	

0 1 2 3
Number of Records

Sum of Number of Records for each Gre broken down by Status, University, Work_Ex and Undergrad (group). Color shows details about Status. The view is filtered on Status, University and Gre. The Status filter keeps Admit. The University filter keeps 38 of 44 members. The Gre filter keeps 43 of 58 members.

Applications which were Accepted

Status	University	Work_Ex	Undergrad (group)	Gre	Status
Admit	University at Buffalo SUNY	60 months	85%-90%	308	Admit
		NA	8-8.5 CGPA	317	
				318	
	University of Arizona	1 month	9 CGPA and above	326	
		3 months	75%-80%	315	
		4 months	9 CGPA and above	325	
		13 months	80%-85%	316	
		14 months	6.5-7 CGPA	319	
		18 months	6.5-7 CGPA	315	
		21 months	8-8.5 CGPA	316	
		23 months	8.5-9 CGPA	324	
		24 months	8.5-9 CGPA	312	
		25 months	6.5-7 CGPA	317	
			85%-90%	305	
		26 months	9 CGPA and above	325	
		37 months	8.5-9 CGPA	309	
		42 months	60%-65%	326	
			65%-70%	313	
		60 months	80%-85%	301	
			85%-90%	308	
		NA	8.5-9 CGPA	313	
			70%-75%	319	
	University of California, Irvine	20 months	70%-75%	316	
		30 months	7-7.5 CGPA	323	
		NA	8-8.5 CGPA	325	
	University of Cincinnati	13 months	80%-85%	316	
		17 months	7.5-8 CGPA	320	
		20 months	8.5-9 CGPA	312	
		25 months	7-7.5 CGPA	315	
			80%-85%	313	
		30 months	50%-59%	320	
			65%-70%	315	
		32 months	75%-80%	311	
		36 months	70%-75%	309	
		38 months	70%-75%	310	
		39 months	8.5-9 CGPA	309	
		40 months	50%-59%	311	
		44 months	8.5-9 CGPA	313	
			65%-70%	326	
		60 months	60%-65%	321	
			80%-85%	311	
			85%-90%	308	
		NA	6-6.5 CGPA	307	
	University of Delaware	2 months	7.5-8 CGPA	303	
			60%-65%	303	
		12 months	6-6.5 CGPA	313	
		16 months	7-7.5 CGPA	300	
		32 months	7.5-8 CGPA	295	
	University of Florida	NA	6-6.5 CGPA	310	
		3 months	65%-70%	311	
		5 months	65%-70%	302	
		13 months	8-8.5 CGPA	302	
		14 months	8-8.5 CGPA	309	
		15 months	6.5-7 CGPA	303	
		16 months	7-7.5 CGPA	304	

0 1 2 3
Number of Records

Sum of Number of Records for each Gre broken down by Status, University, Work_Ex and Undergrad (group). Color shows details about Status. The view is filtered on Status, University and Gre. The Status filter keeps Admit. The University filter keeps 38 of 44 members. The Gre filter keeps 43 of 58 members.

Applications which were Accepted

Status	University	Work_Ex	Undergrad (group)	Gre	Status
Admit	University of Florida	18 months	7-7.5 CGPA	306	Admit
			8-8.5 CGPA	305	
			60%-65%	312	
		20 months	65%-70%	320	
		23 months	65%-70%	309	
		24 months	50%-59%	297	
		25 months	7-7.5 CGPA	311	
		39 months	8.5-9 CGPA	309	
		41 months	8-8.5 CGPA	302	
				308	
		42 months	60%-65%	326	
		48 months	60%-65%	302	
		NA	7.5-8 CGPA	303	
			50%-59%	320	
	University of Illinois at Chicago	9 months	6.5-7 CGPA	312	
		12 months	7.5-8 CGPA	304	
		13 months	6-6.5 CGPA	309	
		14 months	7-7.5 CGPA	310	
		18 months	6.5-7 CGPA	315	
			65%-70%	317	
		20 months	7.5-8 CGPA	312	
			80%-85%	301	
		24 months	75%-80%	304	
			80%-85%	313	
		27 months	70%-75%	310	
		28 months	6-6.5 CGPA	309	
		29 months	60%-65%	305	
		30 months	50%-59%	320	
		34 months	7-7.5 CGPA	306	
		36 months	50%-59%	310	
		47 months	60%-65%	304	
		58 months	60%-65%	303	
		60 months	70%-75%	306	
		NA	5-6 CGPA	309	
	University of Maryland, College Park	1 month	6-6.5 CGPA	313	
		2 months	6.5-7 CGPA	315	
		6 months	7-7.5 CGPA	310	
		8 months	80%-85%	315	
		13 months	80%-85%	316	
		14 months	7-7.5 CGPA	310	
				312	
		18 months	60%-65%	312	
			65%-70%	317	
		21 months	8-8.5 CGPA	316	
		24 months	80%-85%	313	
		25 months	7-7.5 CGPA	311	
		35 months	7.5-8 CGPA	306	
			75%-80%	317	
		42 months	75%-80%	310	
		54 months	70%-75%	307	
		60 months	80%-85%	301	
		NA	8-8.5 CGPA	317	
			9 CGPA and above	314	
			70%-75%	315	
	University of Minnesota,	30 months	70%-75%	309	

0 1 2 3
Number of Records

Sum of Number of Records for each Gre broken down by Status, University, Work_Ex and Undergrad (group). Color shows details about Status. The view is filtered on Status, University and Gre. The Status filter keeps Admit. The University filter keeps 38 of 44 members. The Gre filter keeps 43 of 58 members.

Applications which were Accepted

Status	University	Work_Ex	Undergrad (group)	Gre			Status	
Admit	University of Minnesota, Twin Cities	NA	6-6.5 CGPA	287			Admit	
			75%-80%	319				
	University of North Carolina at Charlotte	3 months	65%-70%	306				
		6 months	8-8.5 CGPA	305				
			70%-75%	310				
			10 months	50%-59%	300			
			65%-70%	305				
		12 months	6.5-7 CGPA	303				
		13 months	50%-59%	302				
		15 months	60%-65%	306				
			70%-75%	307				
		19 months	8-8.5 CGPA	305				
		26 months	65%-70%	298				
		27 months	8-8.5 CGPA	297				
		28 months	50%-59%	310				
		30 months	8-8.5 CGPA	299				
		36 months	50%-59%	310				
		39 months	8.5-9 CGPA	309				
		43 months	65%-70%	308				
		50 months	80%-85%	301				
		80 months	75%-80%	294				
	University of Pennsylvania	10 months	8-8.5 CGPA	317				
		NA	60%-65%	317				
	University of Texas at Arlington	2 months	75%-80%	299				
		3 months	5-6 CGPA	298				
		5 months	70%-75%	298				
		6 months	50%-59%	304				
		12 months	6-6.5 CGPA	300				
		15 months	70%-75%	307				
		19 months	7.5-8 CGPA	296				
		32 months	75%-80%	304				
		37 months	75%-80%	303				
		40 months	50%-59%	301				
		41 months	65%-70%	310				
		46 months	75%-80%	299				
		48 months	70%-75%	310				
		49 months	8.5-9 CGPA	313				
		53 months	50%-59%	310				
			NA	6-6.5 CGPA	305			
				7-7.5 CGPA	305			
				60%-65%	297			
				70%-75%	306			
	University of Texas at Austin	2 months	9 CGPA and above	323				
		3 months	8.5-9 CGPA	315				
		12 months	75%-80%	314				
		13 months	70%-75%	309				
		16 months	65%-70%	318				
		20 months	75%-80%	314				
		25 months	8.5-9 CGPA	314				
		27 months	9 CGPA and above	316				
		39 months	60%-65%	321				
		40 months	7-7.5 CGPA	311				
			75%-80%	324				
		41 months	65%-70%	320				
	52 months	65%-70%	310					
					0	1	2	3
Number of Records								

0 1 2 3
Number of Records

Sum of Number of Records for each Gre broken down by Status, University, Work_Ex and Undergrad (group). Color shows details about Status. The view is filtered on Status, University and Gre. The Status filter keeps Admit. The University filter keeps 38 of 44 members. The Gre filter keeps 43 of 58 members.

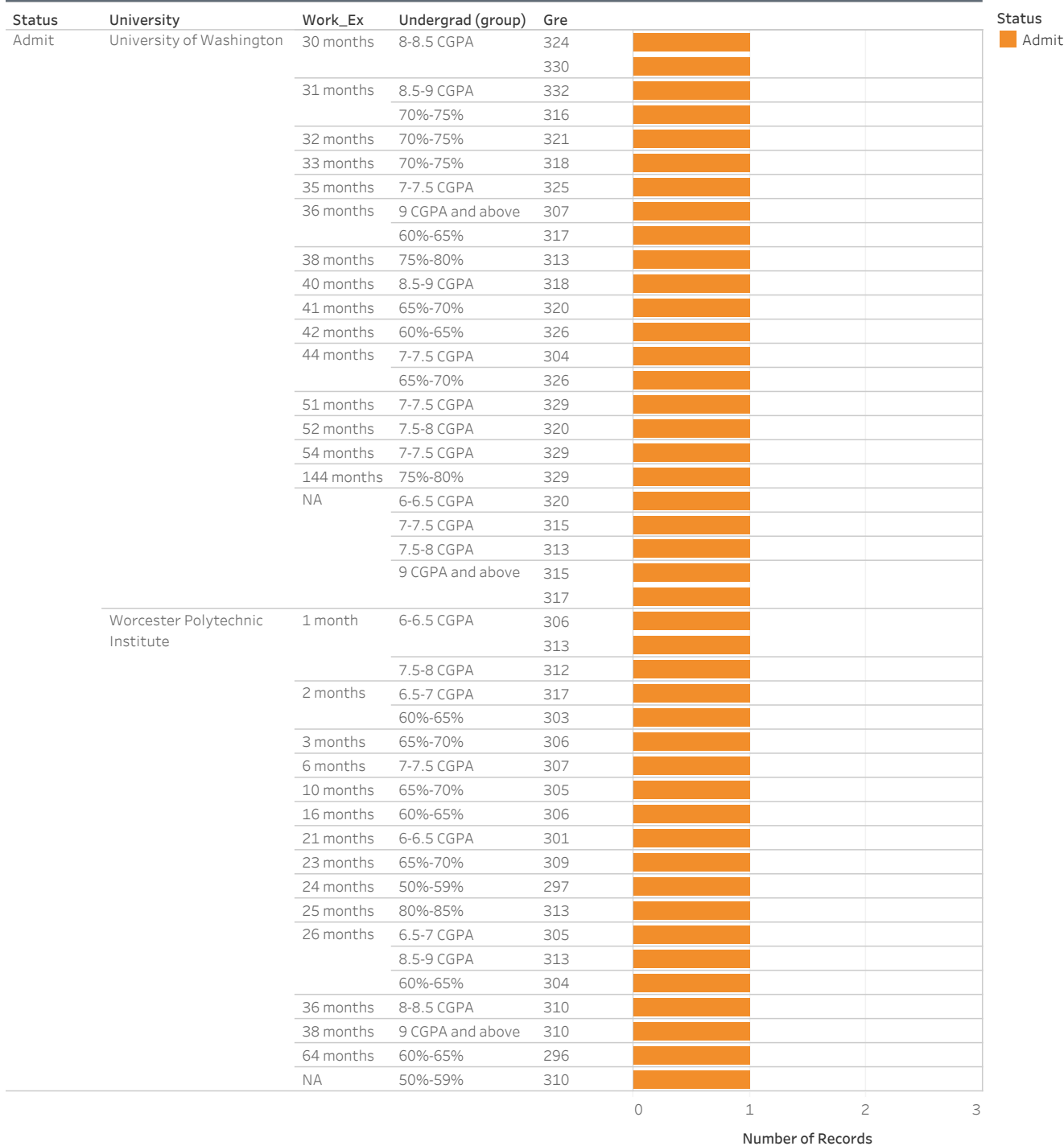
Applications which were Accepted

Status	University	Work_Ex	Undergrad (group)	Gre	Status
Admit	University of Texas at Austin	76 months	70%-75%	321	Admit
		84 months	70%-75%	308	
		85 months	70%-75%	311	
		NA	7.5-8 CGPA	324	
				328	
			8-8.5 CGPA	311	
	University of Texas at Dallas	2 months	5-6 CGPA	313	
		3 months	50%-59%	297	
		6 months	50%-59%	298	
		8 months	8-8.5 CGPA	306	
		12 months	65%-70%	313	
		16 months	65%-70%	310	
		19 months	85%-90%	310	
		20 months	7.5-8 CGPA	312	
			80%-85%	308	
		25 months	70%-75%	309	
		30 months	60%-65%	300	
		36 months	6.5-7 CGPA	308	
		48 months	70%-75%	299	
		60 months	70%-75%	306	
		NA	6-6.5 CGPA	305	
			7-7.5 CGPA	316	
	University of Utah	2 months	6.5-7 CGPA	321	
		7 months	85%-90%	297	
		11 months	9 CGPA and above	311	
		20 months	80%-85%	301	
		25 months	7-7.5 CGPA	311	
			80%-85%	313	
		30 months	65%-70%	314	
		32 months	60%-65%	302	
		38 months	7-7.5 CGPA	304	
		39 months	7-7.5 CGPA	300	
		40 months	6-6.5 CGPA	324	
		41 months	65%-70%	320	
		45 months	8.5-9 CGPA	307	
		46 months	60%-65%	297	
		48 months	65%-70%	307	
			70%-75%	299	
		85 months	70%-75%	311	
		NA	7.5-8 CGPA	323	
	University of Washingto	25 months	90% And above	322	
		1 month	8.5-9 CGPA	316	
	University of Washington		9 CGPA and above	326	
		2 months	6.5-7 CGPA	321	
		4 months	9 CGPA and above	325	
		8 months	8-8.5 CGPA	324	
		12 months	70%-75%	309	
		18 months	7-7.5 CGPA	323	
		19 months	65%-70%	307	
		20 months	65%-70%	313	
		21 months	8-8.5 CGPA	316	
		24 months	80%-85%	322	
		26 months	70%-75%	319	
		29 months	60%-65%	321	
				322	

0 1 2 3
Number of Records

Sum of Number of Records for each Gre broken down by Status, University, Work_Ex and Undergrad (group). Color shows details about Status. The view is filtered on Status, University and Gre. The Status filter keeps Admit. The University filter keeps 38 of 44 members. The Gre filter keeps 43 of 58 members.

Applications which were Accepted



Sum of Number of Records for each Gre broken down by Status, University, Work_Ex and Undergrad (group). Color shows details about Status. The view is filtered on Status, University and Gre. The Status filter keeps Admit. The University filter keeps 38 of 44 members. The Gre filter keeps 43 of 58 members.

Applied and Interested Applicants

University	Work_Ex	Undergrad (group)	Gre	Program	Status	
					Applied	Interested
Arizona State University	1 month	60%-65%	307	Management Information..	1	0
	2 months	8.5-9 CGPA	310	Management Information..	1	0
	6 months	7.5-8 CGPA	314	Management Information..	1	0
		60%-65%	313	Management Information..	1	0
	9 months	7.5-8 CGPA	320	Management Information..	0	1
	12 months	8-8.5 CGPA	315	Management Information..	0	1
		50%-59%	305	Management Information..	1	0
	16 months	7.5-8 CGPA	309	Management Information..	1	0
	17 months	8.5-9 CGPA	305	Management Information..	1	0
	24 months	8-8.5 CGPA	306	Management Information..	1	0
		70%-75%	304	Management Information..	0	1
	25 months	70%-75%	311	Management Information..	1	0
	26 months	65%-70%	301	Management Information..	1	0
			306	Management Information..	0	1
	27 months	70%-75%	307	Management Information..	1	0
	28 months	6.5-7 CGPA	319	Management Information..	1	0
	29 months	7-7.5 CGPA	310	Management Information..	1	0
	33 months	70%-75%	312	Management Information..	1	0
	35 months	8.5-9 CGPA	310	Management Information..	0	1
	36 months	70%-75%	306	Management Information..	1	0
	48 months	7-7.5 CGPA	290	Management Information..	1	0
		80%-85%	314	Management Information..	1	0
	NA	7.5-8 CGPA	322	Management Information..	1	0
		65%-70%	320	Management Information..	1	0
Boston University	2 months	9 CGPA and above	303	Management Information..	0	1
	10 months	6-6.5 CGPA	301	Management Information..	1	0
	18 months	8.5-9 CGPA	287	Management Information..	0	1
	30 months	6-6.5 CGPA	336	Management Information..	1	0
		70%-75%	313	Management Information..	1	0
	38 months	6-6.5 CGPA	308	Management Information..	0	1
	41 months	65%-70%	296	Management Information..	0	1
	44 months	75%-80%	297	Management Information..	0	1
	48 months	7-7.5 CGPA	290	Management Information..	0	1
		70%-75%	306	Management Information..	0	1
	NA	5-6 CGPA	305	Management Information..	1	0
			310	Management Information..	0	1
			325	Management Information..	1	0
		7-7.5 CGPA	310	Management Information..	0	1
		60%-65%	306	Management Information..	0	1
		70%-75%	302	Management Information..	0	1
			313	Management Information..	1	0
		75%-80%	299	Management Information..	1	0
		80%-85%	305	Management Information..	1	0
			307	Management Information..	1	0
Carnegie Mellon University	1 month	6-6.5 CGPA	322	Information Management..	0	1
		8-8.5 CGPA	310	Information Systems	1	0
	2 months	7-7.5 CGPA	323	Information Systems	1	0
		7.5-8 CGPA	312	Information Systems	1	0
		8.5-9 CGPA	311	Information Systems	1	0
		9 CGPA and above	319	Information Systems	0	1
	4 months	8-8.5 CGPA	323	Information Management..	0	1
	5 months	75%-80%	324	Information Management..	1	0
	6 months	5-6 CGPA	322	Information Systems	0	1
					0 1 2 3	0 1 2 3
					Number of Recor..	Number of Recor..

Sum of Number of Records for each Program broken down by Status vs. University, Work_Ex, Undergrad (group) and Gre. Color shows details about Status. The view is filtered on Status, University and Gre. The Status filter keeps Applied and Interested. The University filter excludes Drexel Universit, Syracuse University Management Information System, University and University of Washingto. The Gre filter excludes Null, 283 and 286.

Applied and Interested Applicants

University	Work_Ex	Undergrad (group)	Gre	Program	Status	
					Applied	Interested
Carnegie Mellon University	6 months	7-7.5 CGPA	325	Information Systems	1	0
		8-8.5 CGPA	318	Information Management..	0	1
				Information Systems	1	0
			322	Information Management..	1	0
		8.5-9 CGPA	322	Information Systems	0	1
	8 months	9 CGPA and above	319	Information Management..	1	0
		75%-80%	314	Information Systems	0	1
		8.5-9 CGPA	332	Information Systems	0	1
		9 CGPA and above	316	Information Management..	0	1
		70%-75%	317	Information Systems	0	1
	12 months			Information Systems	1	0
	13 months	7.5-8 CGPA	316	Information Systems	1	0
	15 months	8.5-9 CGPA	332	Information Systems	1	0
	16 months	9 CGPA and above	312	Information Management..	1	0
		60%-65%	324	Information Management..	1	0
	17 months	60%-65%	325	Information Management..	1	0
	20 months	7.5-8 CGPA	321	Information Systems	1	0
		70%-75%	296	Information Management..	1	0
	21 months	9 CGPA and above	308	Information Systems	1	0
	22 months	50%-59%	293	Information Systems	0	1
	24 months	7.5-8 CGPA	319	Information Systems	0	1
		9 CGPA and above	310	Information Management..	0	1
	25 months	6.5-7 CGPA	325	Information Systems	0	1
		65%-70%	308	Information Systems	1	0
	26 months	65%-70%	306	Information Management..	0	1
	28 months	5-6 CGPA	326	Information Management..	0	1
	30 months	8.5-9 CGPA	315	Information Management..	0	1
		9 CGPA and above	300	Information Management..	1	0
		75%-80%	328	Information Systems	1	0
				Information Systems	1	0
	31 months	8-8.5 CGPA	313	Information Systems	1	0
		75%-80%	312	Information Management..	1	0
	33 months	70%-75%	318	Information Management..	1	0
	34 months	8-8.5 CGPA	307	Information Management..	1	0
	36 months	7-7.5 CGPA	320	Information Systems	0	1
		50%-59%	311	Information Systems	1	0
		75%-80%	314	Information Systems	0	1
			319	Information Management..	0	1
	38 months	7.5-8 CGPA	321	Information Management..	0	1
		75%-80%	313	Information Systems	1	0
	46 months	65%-70%	321	Information Systems	0	1
	53 months	50%-59%	314	Information Systems	1	0
	54 months	70%-75%	319	Information Systems	1	0
	57 months	6-6.5 CGPA	317	Information Systems	1	0
	60 months	65%-70%	320	Information Management..	1	0
		70%-75%	318	Information Management..	1	0
			322	Information Management..	0	1
	68 months	65%-70%	322	Information Systems	1	0
	76 months	70%-75%	321	Information Systems	1	0
	85 months	70%-75%	311	Information Management..	1	0
	134 months	75%-80%	313	Information Management..	0	1
				Information Management..	0	1
	NA	7.5-8 CGPA	318	Information Systems	0	1
			331	Information Management..	0	1
		9 CGPA and above	315	Information Management..	1	0
		65%-70%	309	Information Systems	0	1
					0 1 2 3	0 1 2 3
					Number of Recor..	Number of Recor..

Sum of Number of Records for each Program broken down by Status vs. University, Work_Ex, Undergrad (group) and Gre. Color shows details about Status. The view is filtered on Status, University and Gre. The Status filter keeps Applied and Interested. The University filter excludes Drexel Universit, Syracuse University Management Information System, University and University of Washingto. The Gre filter excludes Null, 283 and 286.

Applied and Interested Applicants

University	Work_Ex	Undergrad (group)	Gre	Program	Status				Status					
					Applied		Interested		Applied					
Carnegie Mellon University	NA	70%-75%	306	Information Management..	<div></div>				<div></div>					
		80%-85%	315	Information Management..	<div></div>									
		85%-90%	321	Information Management..	<div></div>									
Drexel University	6 months	7-7.5 CGPA	309	Information Systems			<div></div>		<div></div>					
	7 months	70%-75%	298	Information Systems			<div></div>							
	8 months	60%-65%	305	Information Systems			<div></div>							
		65%-70%	305	Information Systems	<div></div>									
	10 months	6-6.5 CGPA	301	Information Systems	<div></div>									
	12 months	9 CGPA and above	295	Information Systems			<div></div>							
		65%-70%	313	Information Systems	<div></div>									
	24 months	7-7.5 CGPA	314	Information Systems			<div></div>							
	26 months	65%-70%	306	Information Systems			<div></div>							
	27 months	70%-75%	311	Information Systems			<div></div>							
	30 months	50%-59%	311	Information Systems			<div></div>							
		60%-65%	315	Information Systems			<div></div>							
		65%-70%	296	Information Systems			<div></div>							
	36 months	7.5-8 CGPA	292	Information Systems	<div></div>									
	38 months	6-6.5 CGPA	308	Information Systems			<div></div>							
	40 months	6.5-7 CGPA	302	Information Systems			<div></div>							
	57 months	60%-65%	310	Information Systems			<div></div>							
	NA	7-7.5 CGPA	309	Information Systems			<div></div>							
			318	Information Systems			<div></div>							
			50%-59%	303	Information Systems			<div></div>						
Illinois Institute of Techn..	90 months	65%-70%	289	y Management Informatio..	<div></div>				<div></div>					
Illinois Institute of Technology	2 months	7-7.5 CGPA	289	Management Information..	<div></div>									
	3 months	5-6 CGPA	298	Management Information..	<div></div>									
		6-6.5 CGPA	297	Management Information..	<div></div>									
	6 months	8-8.5 CGPA	307	Management Information..			<div></div>							
	7 months	6-6.5 CGPA	315	Management Information..	<div></div>									
	12 months	65%-70%	300	Management Information..			<div></div>							
	14 months	60%-65%	293	Management Information..	<div></div>									
			309	Management Information..	<div></div>									
	15 months	6-6.5 CGPA	297	Management Information..	<div></div>									
		65%-70%	331	Management Information..			<div></div>							
	17 months	60%-65%	303	Management Information..	<div></div>									
	18 months	7.5-8 CGPA	299	Management Information..			<div></div>							
		60%-65%	302	Management Information..	<div></div>									
	19 months	7.5-8 CGPA	301	Management Information..			<div></div>							
	21 months	60%-65%	314	Management Information..	<div></div>									
	24 months	6.5-7 CGPA	300	Management Information..			<div></div>							
		9 CGPA and above	298	Management Information..			<div></div>							
		50%-59%	309	Management Information..	<div></div>									
	29 months	7-7.5 CGPA	310	Management Information..	<div></div>									
	35 months	65%-70%	304	Management Information..			<div></div>							
	37 months	60%-65%	304	Management Information..	<div></div>									
	38 months	75%-80%	303	Management Information..	<div></div>									
	43 months	7-7.5 CGPA	296	Management Information..			<div></div>							
	48 months	8-8.5 CGPA	296	Management Information..			<div></div>							
		70%-75%	300	Management Information..	<div></div>									
	60 months	50%-59%	301	Management Information..	<div></div>									
		70%-75%	281	Management Information..			<div></div>							
	NA	8-8.5 CGPA	296	Management Information..			<div></div>							
			307	Management Information..	<div></div>									
						0	1	2		3	0	1	2	3
						Number of Recor..				Number of Recor..				

Sum of Number of Records for each Program broken down by Status vs. University, Work_Ex, Undergrad (group) and Gre. Color shows details about Status. The view is filtered on Status, University and Gre. The Status filter keeps Applied and Interested. The University filter excludes Drexel Universit, Syracuse University Management Information System, University and University of Washingto. The Gre filter excludes Null, 283 and 286.

Applied and Interested Applicants

University	Work_Ex	Undergrad (group)	Gre	Program	Status	
					Applied	Interested
Technology	NA	60%-65%	289	Management Information..	1	0
Indiana University Bloomington	1 month	6-6.5 CGPA	322	Management Information..	0	1
	2 months	7-7.5 CGPA	318	Management Information..	1	0
		9 CGPA and above	303	Management Information..	0	1
	3 months	8.5-9 CGPA	315	Management Information..	1	0
	6 months	6.5-7 CGPA	319	Management Information..	1	0
		7.5-8 CGPA	314	Management Information..	1	0
	7 months	8.5-9 CGPA	323	Management Information..	1	0
	11 months	65%-70%	315	Management Information..	1	0
	15 months	8-8.5 CGPA	314	Management Information..	0	1
	16 months	80%-85%	318	Management Information..	1	0
	18 months	8-8.5 CGPA	307	Management Information..	1	0
	24 months	8-8.5 CGPA	317	Management Information..	1	0
	27 months	80%-85%	310	Management Information..	1	0
	28 months	70%-75%	321	Management Information..	1	0
	29 months	60%-65%	316	Management Information..	1	0
		85%-90%	324	Management Information..	1	0
	33 months	60%-65%	328	Management Information..	1	0
	36 months	75%-80%	310	Management Information..	0	1
	37 months	8.5-9 CGPA	321	Management Information..	1	0
		75%-80%	330	Management Information..	1	0
	38 months	7.5-8 CGPA	321	Management Information..	0	1
		85%-90%	316	Management Information..	1	0
	39 months	7-7.5 CGPA	327	Management Information..	1	0
	40 months	8-8.5 CGPA	308	Management Information..	0	1
		60%-65%	309	Management Information..	1	0
	NA	7-7.5 CGPA	305	Management Information..	0	1
		60%-65%	306	Management Information..	0	1
		70%-75%	302	Management Information..	0	1
Iowa State University	1 month	7-7.5 CGPA	300	Management Information..	0	1
	2 months	8-8.5 CGPA	309	Management Information..	1	0
	3 months	8-8.5 CGPA	318	Management Information..	1	0
	11 months	7-7.5 CGPA	316	Management Information..	0	1
	18 months	60%-65%	299	Management Information..	1	0
	19 months	7-7.5 CGPA	311	Management Information..	1	0
	21 months	75%-80%	317	Management Information..	1	0
	22 months	50%-59%	293	Management Information..	0	1
	24 months	60%-65%	309	Management Information..	1	0
	25 months	60%-65%	310	Management Information..	0	1
	26 months	6.5-7 CGPA	305	Management Information..	1	0
	28 months	5-6 CGPA	326	Management Information..	0	1
		65%-70%	316	Management Information..	0	1
	30 months	7.5-8 CGPA	303	Management Information..	1	0
		8-8.5 CGPA	310	Management Information..	1	0
		50%-59%	315	Management Information..	1	0
	35 months	8.5-9 CGPA	310	Management Information..	0	1
	36 months	65%-70%	315	Management Information..	1	0
	37 months	7.5-8 CGPA	307	Management Information..	1	0
			318	Management Information..	1	0
	80 months	50%-59%	287	Management Information..	0	1
	NA	0%	311	Management Information..	1	0
		7-7.5 CGPA	314	Management Information..	1	0
		7.5-8 CGPA	305	Management Information..	1	0
					0 1 2 3	0 1 2 3
					Number of Recor..	Number of Recor..

Sum of Number of Records for each Program broken down by Status vs. University, Work_Ex, Undergrad (group) and Gre. Color shows details about Status. The view is filtered on Status, University and Gre. The Status filter keeps Applied and Interested. The University filter excludes Drexel Universit, Syracuse University Management Information System, University and University of Washingto. The Gre filter excludes Null, 283 and 286.

Applied and Interested Applicants

University	Work_Ex	Undergrad (group)	Gre	Program	Status	
					Applied	Interested
Iowa State University	NA	7.5-8 CGPA	315	Management Information..	1	0
		60%-65%	307	Management Information..	1	0
		65%-70%	300	Management Information..	1	0
			307	Management Information..	0	1
		75%-80%	304	Management Information..	1	0
New York University	1 month	7-7.5 CGPA	316	Information Systems	1	0
			321	Information Systems	0	1
	2 months	9 CGPA and above	303	Information Systems	0	1
		70%-75%	325	Information Systems	0	1
	6 months	5-6 CGPA	322	Information Systems	1	0
		8-8.5 CGPA	318	Information Systems	0	1
		90% And above	316	Information Systems	1	0
	7 months	7.5-8 CGPA	309	Information Systems	1	0
			320	Information Systems	0	1
	9 months	6-6.5 CGPA	311	Information Systems	1	0
	10 months	6-6.5 CGPA	292	Information Systems	0	1
	12 months	60%-65%	319	Information Systems	0	1
	16 months	9 CGPA and above	319	Information Systems	1	0
	18 months	7-7.5 CGPA	310	Information Systems	1	0
		7.5-8 CGPA	308	Information Systems	1	0
		65%-70%	311	Information Systems	1	0
	22 months	50%-59%	293	Information Systems	0	1
	24 months	8.5-9 CGPA	312	Information Systems	1	0
		50%-59%	314	Information Systems	1	0
		65%-70%	316	Information Systems	0	1
	29 months	8-8.5 CGPA	302	Information Systems	1	0
	30 months	7-7.5 CGPA	310	Information Systems	1	0
		50%-59%	311	Information Systems	0	1
	38 months	60%-65%	314	Information Systems	1	0
	41 months	50%-59%	295	Information Systems	0	1
	84 months	60%-65%	307	Information Systems	1	0
			298	Information Systems	0	1
			313	Information Systems	1	0
			318	Information Systems	0	1
		70%-75%	315	Information Systems	1	0
		75%-80%	311	Information Systems	1	0
Northeastern University	1 month	6-6.5 CGPA	322	Information Systems	0	1
	2 months	9 CGPA and above	312	Information Systems	0	1
	4 months	7-7.5 CGPA	307	Information Systems	1	0
		65%-70%	290	Information Systems	1	0
	6 months	6-6.5 CGPA	303	Information Systems	1	0
		60%-65%	313	Information Systems	1	0
	15 months	65%-70%	320	Information Systems	1	0
	17 months	6.5-7 CGPA	300	Information Systems	1	0
	18 months	8.5-9 CGPA	287	Information Systems	1	0
	20 months	80%-85%	308	Information Systems	1	0
	22 months	50%-59%	293	Information Systems	0	1
	23 months	65%-70%	298	Information Systems	0	1
	24 months	9 CGPA and above	298	Information Systems	0	1
		65%-70%	310	Information Systems	1	0
	26 months	65%-70%	305	Information Systems	1	0
	30 months	70%-75%	308	Information Systems	0	1
	33 months	60%-65%	289	Information Systems	1	0
					0 1 2 3	0 1 2 3
					Number of Recor..	Number of Recor..

Sum of Number of Records for each Program broken down by Status vs. University, Work_Ex, Undergrad (group) and Gre. Color shows details about Status. The view is filtered on Status, University and Gre. The Status filter keeps Applied and Interested. The University filter excludes Drexel Universit, Syracuse University Management Information System, University and University of Washingto. The Gre filter excludes Null, 283 and 286.

Applied and Interested Applicants

University	Work_Ex	Undergrad (group)	Gre	Program	Status	
					Applied	Interested
Northeastern University	35 months	65%-70%	304	Information Systems		
	40 months	65%-70%	301	Information Systems		
	41 months	50%-59%	295	Information Systems		
	43 months	50%-59%	310	Information Systems		
	44 months	60%-65%	293	Information Systems		
			315	Information Systems		
	45 months	60%-65%	296	Information Systems		
	46 months	75%-80%	303	Information Systems		
	60 months	60%-65%	308	Information Systems		
	NA	5-6 CGPA	310	Information Systems		
		6-6.5 CGPA	296	Information Systems		
			297	Information Systems		
		7.5-8 CGPA	296	Information Systems		
			312	Information Systems		
		8-8.5 CGPA	305	Information Systems		
Northwestern University	12 months	7.5-8 CGPA	326	Management Information..		
		8-8.5 CGPA	315	Management Information..		
			326	Management Information..		
	20 months	7-7.5 CGPA	311	Management Information..		
		8-8.5 CGPA	318	Management Information..		
	22 months	50%-59%	293	Management Information..		
	24 months	60%-65%	331	Management Information..		
	30 months	7-7.5 CGPA	317	Management Information..		
		8-8.5 CGPA	318	Management Information..		
		9 CGPA and above	319	Management Information..		
	35 months	8.5-9 CGPA	310	Management Information..		
	36 months	60%-65%	316	Management Information..		
	50 months	7-7.5 CGPA	326	Management Information..		
	60 months	80%-85%	317	Management Information..		
	80 months	50%-59%	287	Management Information..		
	NA	7.5-8 CGPA	315	Management Information..		
Pennsylvania State University	12 months	8-8.5 CGPA	328	Information Science		
	15 months	8.5-9 CGPA	312	Information Science		
	16 months	8-8.5 CGPA	315	Information Science		
	17 months	75%-80%	313	Information Science		
	22 months	65%-70%	313	Information Science		
	29 months	75%-80%	299	Information Science		
	33 months	7-7.5 CGPA	312	Information Science		
	34 months	7-7.5 CGPA	318	Information Science		
	36 months	7-7.5 CGPA	321	Information Science		
	39 months	6.5-7 CGPA	284	Information Science		
	NA	80%-85%	316	Information Science		
Rensselaer Polytechnic Institute	2 months	6.5-7 CGPA	321	Management Information..		
	4 months	7-7.5 CGPA	329	Management Information..		
	5 months	6-6.5 CGPA	302	Management Information..		
	22 months	50%-59%	293	Management Information..		
	30 months	6.5-7 CGPA	294	Management Information..		
		7-7.5 CGPA	312	Management Information..		
		8-8.5 CGPA	318	Management Information..		
		60%-65%	315	Management Information..		
	32 months	75%-80%	320	Management Information..		
		6.5-7 CGPA	291	Management Information..		
			297	Management Information..		
					0 1 2 30	0 1 2 3
					Number of Recor..	Number of Recor..

Sum of Number of Records for each Program broken down by Status vs. University, Work_Ex, Undergrad (group) and Gre. Color shows details about Status. The view is filtered on Status, University and Gre. The Status filter keeps Applied and Interested. The University filter excludes Drexel Universit, Syracuse University Management Information System, University and University of Washingto. The Gre filter excludes Null, 283 and 286.

Applied and Interested Applicants

University	Work_Ex	Undergrad (group)	Gre	Program	Status	
					Applied	Interested
Rensselaer Polytechnic Institute	34 months	8-8.5 CGPA	306	Management Information..		
	60 months	6.5-7 CGPA	334	Management Information..		
	87 months	65%-70%	297	Management Information..		
	NA	8-8.5 CGPA	328	Management Information..		
		8.5-9 CGPA	323	Management Information..		
		9 CGPA and above	300	Management Information..		
		60%-65%	306	Management Information..		
		70%-75%	302	Management Information..		
Rochester Institute of Technology	6 months	60%-65%	310	Information Science		
	7 months	50%-59%	321	Information Science		
	10 months	65%-70%	305	Information Science		
	12 months	70%-75%	306	Information Science		
	14 months	9 CGPA and above	299	Information Science		
		50%-59%	295	Information Science		
	20 months	50%-59%	303	Information Science		
	24 months	8-8.5 CGPA	304	Information Science		
			305	Information Science		
	30 months	6-6.5 CGPA	304	Information Science		
		50%-59%	290	Information Science		
		65%-70%	301	Information Science		
	36 months	7-7.5 CGPA	285	Information Science		
	37 months	7.5-8 CGPA	316	Information Science		
	38 months	6-6.5 CGPA	308	Information Science		
	39 months	60%-65%	289	Information Science		
	41 months	50%-59%	295	Information Science		
	42 months	50%-59%	295	Information Science		
	44 months	50%-59%	303	Information Science		
	54 months	6.5-7 CGPA	300	Information Science		
	NA	5-6 CGPA	314	Information Science		
		6-6.5 CGPA	290	Information Science		
			295	Information Science		
			297	Information Science		
		6.5-7 CGPA	303	Information Science		
		7-7.5 CGPA	301	Information Science		
			307	Information Science		
			311	Information Science		
		7.5-8 CGPA	306	Information Science		
		60%-65%	301	Information Science		
		75%-80%	302	Information Science		
Rutgers University-New Brunswick	7 months	50%-59%	321	Information Science		
	11 months	6-6.5 CGPA	320	Information Science		
	14 months	9 CGPA and above	299	Information Science		
	18 months	65%-70%	296	Information Science		
	21 months	6-6.5 CGPA	293	Information Science		
	22 months	7-7.5 CGPA	304	Information Science		
		50%-59%	293	Information Science		
	24 months	8-8.5 CGPA	304	Information Science		
	27 months	8.5-9 CGPA	306	Information Science		
	37 months	7.5-8 CGPA	316	Information Science		
Rutgers University, Newark	NA	5-6 CGPA	314	Information Science		
		6-6.5 CGPA	313	Information Science		
	2 months	9 CGPA and above	316	Management Information..		
	4 months	6-6.5 CGPA	310	Management Information..		

0 1 2 30 1 2 3
Number of Recor.. Number of Recor..

Sum of Number of Records for each Program broken down by Status vs. University, Work_Ex, Undergrad (group) and Gre. Color shows details about Status. The view is filtered on Status, University and Gre. The Status filter keeps Applied and Interested. The University filter excludes Drexel Universit, Syracuse University Management Information System, University and University of Washingto. The Gre filter excludes Null, 283 and 286.

Applied and Interested Applicants

University	Work_Ex	Undergrad (group)	Gre	Program	Status	
					Applied	Interested
Rutgers University, Newark	12 months	70%-75%	306	Management Information..	1	0
	13 months	6.5-7 CGPA	292	Management Information..	0	1
	17 months	65%-70%	309	Management Information..	1	0
	18 months	6.5-7 CGPA	302	Management Information..	1	0
		60%-65%	302	Management Information..	1	0
	23 months	65%-70%	298	Management Information..	0	1
	24 months	8-8.5 CGPA	302	Management Information..	0	1
		50%-59%	322	Management Information..	1	0
	25 months	50%-59%	299	Management Information..	1	0
	26 months	8-8.5 CGPA	306	Management Information..	1	0
	28 months	6-6.5 CGPA	310	Management Information..	0	1
	35 months	8.5-9 CGPA	310	Management Information..	0	1
	40 months	70%-75%	302	Management Information..	0	1
			303	Management Information..	1	0
	41 months	50%-59%	295	Management Information..	0	1
	52 months	8-8.5 CGPA	304	Management Information..	1	0
	60 months	60%-65%	308	Management Information..	0	1
	80 months	50%-59%	287	Management Information..	0	1
	NA	5-6 CGPA	304	Management Information..	1	0
			310	Management Information..	0	1
		6-6.5 CGPA	290	Management Information..	0	1
			297	Management Information..	1	0
			319	Management Information..	1	0
		7-7.5 CGPA	303	Management Information..	0	1
			309	Management Information..	1	0
		8.5-9 CGPA	302	Management Information..	1	0
		50%-59%	297	Management Information..	1	0
		60%-65%	318	Management Information..	1	0
		75%-80%	299	Management Information..	1	0
Santa Clara University	1 month	7-7.5 CGPA	300	Information Systems	0	1
	2 months	9 CGPA and above	303	Information Systems	0	1
	8 months	60%-65%	305	Information Systems	0	1
	10 months	8-8.5 CGPA	315	Information Systems	0	1
		65%-70%	304	Information Systems	1	0
	12 months	65%-70%	300	Information Systems	0	1
	15 months	65%-70%	331	Information Systems	0	1
	18 months	70%-75%	305	Information Systems	0	1
	20 months	50%-59%	303	Information Systems	1	0
	24 months	60%-65%	302	Information Systems	1	0
	26 months	60%-65%	309	Information Systems	1	0
	30 months	50%-59%	315	Information Systems	1	0
		70%-75%	312	Information Systems	1	0
	31 months	70%-75%	296	Information Systems	0	1
	32 months	50%-59%	293	Information Systems	1	0
	33 months	60%-65%	289	Information Systems	1	0
	38 months	6-6.5 CGPA	308	Information Systems	0	1
	46 months	75%-80%	302	Information Systems	0	2
	48 months	8-8.5 CGPA	296	Information Systems	0	1
		70%-75%	306	Information Systems	1	0
	53 months	7.5-8 CGPA	305	Information Systems	1	0
	60 months	75%-80%	295	Information Systems	1	0
	61 months	8-8.5 CGPA	304	Information Systems	0	1
	NA	0%	311	Information Systems	1	0
					0 1 2 3	0 1 2 3
					Number of Recor..	Number of Recor..

Sum of Number of Records for each Program broken down by Status vs. University, Work_Ex, Undergrad (group) and Gre. Color shows details about Status. The view is filtered on Status, University and Gre. The Status filter keeps Applied and Interested. The University filter excludes Drexel Universit, Syracuse University Management Information System, University and University of Washingto. The Gre filter excludes Null, 283 and 286.

Applied and Interested Applicants

University	Work_Ex	Undergrad (group)	Gre	Program	Status	
					Applied	Interested
Santa Clara University	NA	2 CGPA	292	Information Systems	1	0
		7-7.5 CGPA	313	Information Systems	1	0
		65%-70%	309	Information Systems	1	0
			310	Information Systems	1	0
		70%-75%	319	Information Systems	1	0
		75%-80%	275	Information Systems	1	0
			288	Information Systems	1	0
			302	Information Systems	1	0
Stevens Institute of Technology	1 month	6.5-7 CGPA	305	Information Systems	1	0
		7-7.5 CGPA	300	Information Systems	0	1
	2 months	7-7.5 CGPA	289	Information Systems	1	0
	3 months	5-6 CGPA	298	Information Systems	1	0
	8 months	5-6 CGPA	296	Information Systems	1	0
		60%-65%	305	Information Systems	0	1
	9 months	6-6.5 CGPA	291	Information Systems	1	0
	10 months	6-6.5 CGPA	295	Information Systems	1	0
	15 months	75%-80%	294	Information Systems	1	0
	22 months	50%-59%	293	Information Systems	0	1
	23 months	60%-65%	325	Information Systems	0	1
	24 months	75%-80%	294	Information Systems	1	0
	30 months	50%-59%	311	Information Systems	0	1
		75%-80%	304	Information Systems	1	0
	32 months	6.5-7 CGPA	291	Information Systems	1	0
	35 months	65%-70%	304	Information Systems	0	1
	36 months	60%-65%	296	Information Systems	0	1
	38 months	7-7.5 CGPA	292	Information Systems	1	0
	39 months	70%-75%	294	Information Systems	1	0
	44 months	65%-70%	292	Information Systems	1	0
	46 months	60%-65%	297	Information Systems	1	0
	60 months	60%-65%	308	Information Systems	1	0
			309	Information Systems	0	1
	NA	5-6 CGPA	310	Information Systems	0	1
		6-6.5 CGPA	297	Information Systems	1	0
			300	Information Systems	0	1
		7-7.5 CGPA	302	Information Systems	0	1
		7.5-8 CGPA	300	Information Systems	1	0
		50%-59%	300	Information Systems	0	1
Syracuse University	1 month	6-6.5 CGPA	322	Management Information..	0	1
		8-8.5 CGPA	315	Management Information..	1	0
	2 months	9 CGPA and above	303	Management Information..	0	1
	6 months	7.5-8 CGPA	302	Management Information..	1	0
		6.5-7 CGPA	303	Management Information..	1	0
	8 months	70%-75%	306	Management Information..	1	0
		9 CGPA and above	316	Management Information..	0	1
		60%-65%	319	Management Information..	0	1
	15 months	60%-65%	306	Management Information..	1	0
	16 months	7-7.5 CGPA	303	Management Information..	1	0
		7.5-8 CGPA	308	Management Information..	1	0
	17 months	7.5-8 CGPA	320	Management Information..	1	0
	19 months	65%-70%	311	Management Information..	1	0
	20 months	70%-75%	296	Management Information..	1	0
	22 months	50%-59%	293	Management Information..	0	1

0 1 2 30 1 2 3
Number of Recor.. Number of Recor..

Sum of Number of Records for each Program broken down by Status vs. University, Work_Ex, Undergrad (group) and Gre. Color shows details about Status. The view is filtered on Status, University and Gre. The Status filter keeps Applied and Interested. The University filter excludes Drexel Universit, Syracuse University Management Information System, University and University of Washingto. The Gre filter excludes Null, 283 and 286.

Applied and Interested Applicants

University	Work_Ex	Undergrad (group)	Gre	Program	Status	
					Applied	Interested
Syracuse University	24 months	6.5-7 CGPA	295	Management Information..		
		70%-75%	304	Management Information..		
	26 months	7.5-8 CGPA	308	Management Information..		
	28 months	7.5-8 CGPA	304	Management Information..		
		65%-70%	316	Management Information..		
		70%-75%	322	Management Information..		
	29 months	60%-65%	300	Management Information..		
	30 months	80%-85%	299	Management Information..		
	38 months	6-6.5 CGPA	308	Management Information..		
	40 months	50%-59%	311	Management Information..		
	41 months	50%-59%	295	Management Information..		
	43 months	7-7.5 CGPA	296	Management Information..		
		8-8.5 CGPA	308	Management Information..		
	46 months	60%-65%	297	Management Information..		
	60 months	70%-75%	281	Management Information..		
	74 months	65%-70%	301	Management Information..		
		7.5-8 CGPA	312	Management Information..		
		8-8.5 CGPA	305	Management Information..		
Texas A&M; University, Co..	35 months	7.5-8 CGPA	310	n Management Informati..		
		70%-75%	325	Management Information..		
	6 months	6-6.5 CGPA	329	Management Information..		
		65%-70%	315	Management Information..		
	11 months	8-8.5 CGPA	315	Management Information..		
	12 months	7.5-8 CGPA	316	Management Information..		
		70%-75%	309	Management Information..		
	16 months	80%-85%	318	Management Information..		
	20 months	7-7.5 CGPA	327	Management Information..		
	21 months	8-8.5 CGPA	317	Management Information..		
	24 months	7-7.5 CGPA	314	Management Information..		
	26 months	65%-70%	306	Management Information..		
	29 months	85%-90%	324	Management Information..		
	31 months	65%-70%	322	Management Information..		
		75%-80%	312	Management Information..		
	36 months	7-7.5 CGPA	316	Management Information..		
	42 months	7.5-8 CGPA	316	Management Information..		
	43 months	70%-75%	315	Management Information..		
		80%-85%	317	Management Information..		
	48 months	80%-85%	314	Management Information..		
	60 months	75%-80%	317	Management Information..		
	76 months	70%-75%	321	Management Information..		
		7-7.5 CGPA	305	Management Information..		
		7.5-8 CGPA	318	Management Information..		
		8-8.5 CGPA	309	Management Information..		
		60%-65%	319	Management Information..		
		65%-70%	309	Management Information..		
University at Buffalo SUNY	1 month	7-7.5 CGPA	309	Management Information..		
		60%-65%	313	Management Information..		
	12 months	6-6.5 CGPA	310	Management Information..		
		8-8.5 CGPA	315	Management Information..		

Sum of Number of Records for each Program broken down by Status vs. University, Work_Ex, Undergrad (group) and Gre. Color shows details about Status. The view is filtered on Status, University and Gre. The Status filter keeps Applied and Interested. The University filter excludes Drexel Universit, Syracuse University Management Information System, University and University of Washingto. The Gre filter excludes Null, 283 and 286.

Applied and Interested Applicants

University	Work_Ex	Undergrad (group)	Gre	Program	Status	
					Applied	Interested
University at Buffalo SUNY	15 months	60%-65%	305	Management Information..	1	0
	20 months	65%-70%	312	Management Information..	1	0
		70%-75%	306	Management Information..	0	1
		80%-85%	306	Management Information..	1	0
	23 months	6.5-7 CGPA	310	Management Information..	0	1
	24 months	3.69 CGPA	304	Management Information..	1	0
		9 CGPA and above	298	Management Information..	0	1
	27 months	80%-85%	308	Management Information..	1	0
	28 months	70%-75%	322	Management Information..	1	0
	31 months	70%-75%	318	Management Information..	1	0
	32 months	7-7.5 CGPA	313	Management Information..	1	0
	36 months	7-7.5 CGPA	316	Management Information..	1	0
	37 months	70%-75%	307	Management Information..	1	0
	40 months	8-8.5 CGPA	306	Management Information..	1	0
	48 months	65%-70%	307	Management Information..	1	0
	57 months	75%-80%	304	Management Information..	1	0
	59 months	60%-65%	313	Management Information..	1	0
	72 months	60%-65%	311	Management Information..	1	0
	NA	7.5-8 CGPA	315	Management Information..	0	1
			318	Management Information..	0	1
		8.5-9 CGPA	309	Management Information..	1	0
		70%-75%	302	Management Information..	0	1
		75%-80%	290	Management Information..	0	1
University of Arizona			311	Management Information..	1	0
	1 month	7.5-8 CGPA	320	Management Information..	0	1
		8-8.5 CGPA	315	Management Information..	1	0
	6 months	5-6 CGPA	322	Management Information..	1	0
		8-8.5 CGPA	313	Management Information..	0	1
			318	Management Information..	0	1
	12 months	6-6.5 CGPA	310	Management Information..	0	1
	13 months	6.5-7 CGPA	318	Management Information..	0	1
	14 months	6.5-7 CGPA	319	Management Information..	1	0
	15 months	6.5-7 CGPA	319	Management Information..	1	0
	16 months	7.5-8 CGPA	308	Management Information..	1	0
		65%-70%	307	Management Information..	1	0
	19 months	65%-70%	311	Management Information..	2	0
	20 months	65%-70%	312	Management Information..	1	0
	26 months	7.5-8 CGPA	308	Management Information..	1	0
	30 months	65%-70%	318	Management Information..	1	0
		85%-90%	321	Management Information..	1	0
	32 months	65%-70%	318	Management Information..	1	0
	35 months	7.5-8 CGPA	310	Management Information..	0	1
	36 months	8.5-9 CGPA	308	Management Information..	1	0
University of California, Irvine	38 months	7.5-8 CGPA	321	Management Information..	0	1
	40 months	60%-65%	314	Management Information..	1	0
	42 months	8-8.5 CGPA	320	Management Information..	1	0
	60 months	65%-70%	312	Management Information..	1	0
		75%-80%	317	Management Information..	1	0
	NA	65%-70%	302	Management Information..	0	1
	3 months	65%-70%	278	ICS with concentration in ..	0	1
	4 months	7.5-8 CGPA	307	ICS with concentration in ..	1	0
	5 months	8-8.5 CGPA	313	ICS with concentration in ..	0	1
	12 months	8-8.5 CGPA	315	ICS with concentration in ..	0	1

0 1 2 30 1 2 3
Number of Recor.. Number of Recor..

Sum of Number of Records for each Program broken down by Status vs. University, Work_Ex, Undergrad (group) and Gre. Color shows details about Status. The view is filtered on Status, University and Gre. The Status filter keeps Applied and Interested. The University filter excludes Drexel Universit, Syracuse University Management Information System, University and University of Washington. The Gre filter excludes Null, 283 and 286.

Applied and Interested Applicants

University	Work_Ex	Undergrad (group)	Gre	Program	Status	
					Applied	Interested
University of California, Irvine	12 months	8-8.5 CGPA	326	ICS with concentration in ..		
	20 months	8-8.5 CGPA	317	ICS with concentration in ..		
	26 months	65%-70%	306	ICS with concentration in ..		
	31 months	75%-80%	313	ICS with concentration in ..		
	NA	7-7.5 CGPA	332	ICS with concentration in ..		
		7.5-8 CGPA	315	ICS with concentration in ..		
		70%-75%	305	ICS with concentration in ..		
University of California, Los Angeles	2 months	65%-70%	280	Management Information..		
	12 months	8-8.5 CGPA	315	Management Information..		
			326	Management Information..		
			316	Management Information..		
	13 months	50%-59%	302	Management Information..		
	17 months	75%-80%	313	Management Information..		
	22 months	50%-59%	293	Management Information..		
		65%-70%	313	Management Information..		
	30 months	6-6.5 CGPA	312	Management Information..		
	34 months	7-7.5 CGPA	318	Management Information..		
	39 months	6.5-7 CGPA	284	Management Information..		
	44 months	75%-80%	316	Management Information..		
	85 months	70%-75%	311	Management Information..		
	NA	0%	311	Management Information..		
		6-6.5 CGPA	290	Management Information..		
		6.5-7 CGPA	285	Management Information..		
		7.5-8 CGPA	318	Management Information..		
		8-8.5 CGPA	300	Management Information..		
		9 CGPA and above	323	Management Information..		
		50%-59%	294	Management Information..		
			320	Management Information..		
		60%-65%	314	Management Information..		
		65%-70%	309	Management Information..		
University of Cincinnati	1 month	6-6.5 CGPA	322	Management Information..		
	6 months	7.5-8 CGPA	314	Management Information..		
	7 months	7.5-8 CGPA	320	Management Information..		
	8 months	75%-80%	290	Management Information..		
	13 months	6-6.5 CGPA	317	Management Information..		
	14 months	6.5-7 CGPA	319	Management Information..		
	15 months	6.5-7 CGPA	319	Management Information..		
		8-8.5 CGPA	314	Management Information..		
	16 months	65%-70%	307	Management Information..		
	18 months	7.5-8 CGPA	299	Management Information..		
		65%-70%	311	Management Information..		
	19 months	65%-70%	311	Management Information..		
	20 months	85%-90%	317	Management Information..		
	27 months	70%-75%	309	Management Information..		
	29 months	85%-90%	324	Management Information..		
	30 months	6.5-7 CGPA	322	Management Information..		
		75%-80%	304	Management Information..		
	35 months	7.5-8 CGPA	310	Management Information..		
	36 months	7-7.5 CGPA	316	Management Information..		
	37 months	7.5-8 CGPA	307	Management Information..		
	38 months	7.5-8 CGPA	321	Management Information..		
		75%-80%	310	Management Information..		
	40 months	9 CGPA and above	309	Management Information..		

Sum of Number of Records for each Program broken down by Status vs. University, Work_Ex, Undergrad (group) and Gre. Color shows details about Status. The view is filtered on Status, University and Gre. The Status filter keeps Applied and Interested. The University filter excludes Drexel University, Syracuse University Management Information System, University and University of Washington. The Gre filter excludes Null, 283 and 286.

Applied and Interested Applicants

University	Work_Ex	Undergrad (group)	Gre	Program	Status	
					Applied	Interested
University of Cincinnati	41 months	8-8.5 CGPA	302	Management Information..	1	0
	45 months	7-7.5 CGPA	316	Management Information..	1	0
	49 months	60%-65%	323	Management Information..	1	0
	NA	8-8.5 CGPA	322	Management Information..	1	0
University of Delaware	8 months	60%-65%	305	Management Information..	0	1
	12 months	65%-70%	300	Management Information..	0	1
	15 months	65%-70%	331	Management Information..	0	1
	19 months	7.5-8 CGPA	301	Management Information..	0	1
	29 months	65%-70%	302	Management Information..	0	1
	30 months	6-6.5 CGPA	304	Management Information..	2	0
		8-8.5 CGPA	308	Management Information..	2	0
		50%-59%	300	Management Information..	1	0
		70%-75%	296	Management Information..	1	0
	32 months	6.5-7 CGPA	297	Management Information..	0	1
	36 months	70%-75%	309	Management Information..	0	1
	38 months	75%-80%	304	Management Information..	0	1
	40 months	9 CGPA and above	309	Management Information..	1	0
	48 months	8-8.5 CGPA	296	Management Information..	0	1
		65%-70%	311	Management Information..	1	0
	53 months	65%-70%	302	Management Information..	0	1
	54 months	50%-59%	305	Management Information..	1	0
	60 months	70%-75%	281	Management Information..	0	1
	NA	6.5-7 CGPA	306	Management Information..	1	0
		7-7.5 CGPA	300	Management Information..	1	0
		50%-59%	282	Management Information..	0	1
University of Florida	3 months	8-8.5 CGPA	305	Management Information..	1	0
	6 months	7.5-8 CGPA	326	Management Information..	1	0
	8 months	75%-80%	290	Management Information..	0	1
	12 months	6.5-7 CGPA	303	Management Information..	1	0
		70%-75%	304	Management Information..	1	0
	13 months	6-6.5 CGPA	309	Management Information..	1	0
	15 months	80%-85%	304	Management Information..	1	0
	16 months	8-8.5 CGPA	321	Management Information..	1	0
	17 months	7.5-8 CGPA	293	Management Information..	1	0
		75%-80%	306	Management Information..	1	0
	19 months	6.5-7 CGPA	303	Management Information..	1	0
	20 months	80%-85%	306	Management Information..	1	0
	22 months	50%-59%	293	Management Information..	0	1
	26 months	65%-70%	306	Management Information..	0	1
	28 months	65%-70%	316	Management Information..	0	1
	29 months	60%-65%	308	Management Information..	1	0
	32 months	7-7.5 CGPA	313	Management Information..	1	0
	35 months	8.5-9 CGPA	310	Management Information..	0	1
		60%-65%	304	Management Information..	1	0
	40 months	70%-75%	302	Management Information..	0	1
	47 months	6.5-7 CGPA	306	Management Information..	1	0
		8-8.5 CGPA	303	Management Information..	1	0
	60 months	6.5-7 CGPA	302	Management Information..	0	1
	80 months	50%-59%	287	Management Information..	0	1
	NA	8-8.5 CGPA	306	Management Information..	1	0
			313	Management Information..	1	0
		60%-65%	296	Management Information..	0	1
		65%-70%	307	Management Information..	1	0
					0 1 2 3	0 1 2 3
					Number of Recor..	Number of Recor..

Sum of Number of Records for each Program broken down by Status vs. University, Work_Ex, Undergrad (group) and Gre. Color shows details about Status. The view is filtered on Status, University and Gre. The Status filter keeps Applied and Interested. The University filter excludes Drexel Universit, Syracuse University Management Information System, University and University of Washingto. The Gre filter excludes Null, 283 and 286.

Applied and Interested Applicants

University	Work_Ex	Undergrad (group)	Gre	Program	Status				Status			
					Applied		Interested		Applied			
University of Illinois at Chicago	1 month	8-8.5 CGPA	315	Management Information..	<div></div>					<div><div></div> Applied</div> <div><div></div> Interested</div>		
	9 months	6.5-7 CGPA	291	Management Information..			<div></div>					
	12 months	8-8.5 CGPA	315	Management Information..			<div></div>					
	16 months	65%-70%	313	Management Information..	<div></div>							
		7-7.5 CGPA	303	Management Information..	<div></div>							
		7.5-8 CGPA	308	Management Information..	<div></div>							
	18 months	65%-70%	307	Management Information..	<div></div>							
		8.5-9 CGPA	316	Management Information..	<div></div>							
		75%-80%	303	Management Information..			<div></div>					
	20 months	75%-80%	303	Management Information..			<div></div>					
	22 months	50%-59%	293	Management Information..			<div></div>					
	24 months	75%-80%	308	Management Information..	<div></div>							
	28 months	70%-75%	322	Management Information..	<div></div>							
	30 months	6.5-7 CGPA	322	Management Information..			<div></div>					
		7.5-8 CGPA	302	Management Information..	<div></div>							
		75%-80%	304	Management Information..	<div></div>							
	32 months	65%-70%	318	Management Information..	<div></div>							
	35 months	8.5-9 CGPA	310	Management Information..			<div></div>					
		65%-70%	304	Management Information..			<div></div>					
	40 months	70%-75%	302	Management Information..	<div></div>							
	51 months	7-7.5 CGPA	329	Management Information..	<div></div>							
	55 months	80%-85%	314	Management Information..	<div></div>							
	60 months	60%-65%	308	Management Information..	<div></div>							
	80 months	50%-59%	287	Management Information..			<div></div>					
	NA	6.5-7 CGPA	307	Management Information..	<div></div>							
		7-7.5 CGPA	309	Management Information..	<div></div>							
		8-8.5 CGPA	301	Management Information..	<div></div>							
		306	Management Information..	<div></div>								
University of Iowa	2 months	8.5-9 CGPA	311	Informatics	<div></div>							
	8 months	75%-80%	290	Informatics			<div></div>					
	14 months	9 CGPA and above	299	Informatics			<div></div>					
	24 months	8-8.5 CGPA	304	Informatics			<div></div>					
	26 months	65%-70%	314	Informatics			<div></div>					
	37 months	7.5-8 CGPA	316	Informatics			<div></div>					
	48 months	7-7.5 CGPA	313	Informatics	<div></div>							
	NA	5-6 CGPA	314	Informatics			<div></div>					
		7-7.5 CGPA	307	Informatics	<div></div>							
University of Maryland, College Park		60%-65%	296	Informatics			<div></div>					
	1 month	6-6.5 CGPA	322	Management Information..			<div></div>					
	2 months	8-8.5 CGPA	309	Management Information..	<div></div>							
	5 months	6.5-7 CGPA	318	Management Information..	<div></div>							
	6 months	6.5-7 CGPA	310	Management Information..	<div></div>							
	9 months	8-8.5 CGPA	318	Management Information..			<div></div>					
		8-8.5 CGPA	308	Management Information..	<div></div>							
	12 months	9 CGPA and above	316	Management Information..			<div></div>					
	15 months	8-8.5 CGPA	314	Management Information..			<div></div>					
	16 months	7-7.5 CGPA	303	Management Information..	<div></div>							
	20 months	75%-80%	303	Management Information..			<div></div>					
	24 months	70%-75%	304	Management Information..			<div></div>					
	25 months	7.5-8 CGPA	311	Management Information..	<div></div>							
		85%-90%	305	Management Information..	<div></div>							
		8-8.5 CGPA	301	Management Information..	<div></div>							
	29 months	60%-65%	322	Management Information..	<div></div>							
		9 CGPA and above	300	Management Information..	<div></div>							
					0	1	2	3	0	1	2	3
					Number of Recor..				Number of Recor..			

Sum of Number of Records for each Program broken down by Status vs. University, Work_Ex, Undergrad (group) and Gre. Color shows details about Status. The view is filtered on Status, University and Gre. The Status filter keeps Applied and Interested. The University filter excludes Drexel Universit, Syracuse University Management Information System, University and University of Washingto. The Gre filter excludes Null, 283 and 286.

Applied and Interested Applicants

University	Work_Ex	Undergrad (group)	Gre	Program	Status				Status			
					Applied		Interested					
University of Maryland, College Park	32 months	65%-70%	318	Management Information..	1				Applied			
	35 months	7.5-8 CGPA	310	Management Information..			1		Interested			
	38 months	7.5-8 CGPA	321	Management Information..			1		Interested			
	40 months	6-6.5 CGPA	324	Management Information..	1				Applied			
	43 months	9 CGPA and above	305	Management Information..	1				Applied			
	45 months	65%-70%	311	Management Information..			1		Interested			
	48 months	80%-85%	313	Management Information..	1				Applied			
	60 months	70%-75%	322	Management Information..			1		Interested			
		75%-80%	317	Management Information..	1				Applied			
	74 months	65%-70%	301	Management Information..	1				Applied			
	NA	7-7.5 CGPA	305	Management Information..			1		Interested			
			313	Management Information..	1				Applied			
312			Management Information..			1		Interested				
307			Management Information..	1				Applied				
University of Minnesota, Twin Cities	1 month	7-7.5 CGPA	300	Management Information..			1		Interested			
	7 months	7.5-8 CGPA	320	Management Information..			1		Interested			
	8 months	60%-65%	305	Management Information..			1		Interested			
	14 months	70%-75%	320	Management Information..			1		Interested			
	20 months	65%-70%	306	Management Information..	1				Applied			
	22 months	8.5-9 CGPA	296	Management Information..			1		Interested			
	30 months	7-7.5 CGPA	320	Management Information..	1				Applied			
	33 months	7-7.5 CGPA	312	Management Information..			1		Interested			
	38 months	7.5-8 CGPA	321	Management Information..			1		Interested			
	45 months	65%-70%	311	Management Information..			1		Interested			
	60 months	85%-90%	304	Management Information..			1		Interested			
	76 months	70%-75%	321	Management Information..	1				Applied			
	NA	0%	311	Management Information..	1				Applied			
			318	Management Information..	1				Applied			
			308	Management Information..	1				Applied			
			326	Management Information..	1				Applied			
318			Management Information..			1		Interested				
University of North Carolina at Charlotte	2 months	6-6.5 CGPA	294	Management Information..	1				Applied			
		9 CGPA and above	303	Management Information..			1		Interested			
	4 months	6-6.5 CGPA	305	Management Information..	1				Applied			
		60%-65%	304	Management Information..	1				Applied			
	5 months	7.5-8 CGPA	299	Management Information..	1				Applied			
	8 months	75%-80%	290	Management Information..			1		Interested			
	12 months	9 CGPA and above	316	Management Information..			1		Interested			
		50%-59%	299	Management Information..	1				Applied			
		70%-75%	304	Management Information..	1				Applied			
	15 months	8-8.5 CGPA	308	Management Information..	1				Applied			
	24 months	8-8.5 CGPA	302	Management Information..			1		Interested			
		9 CGPA and above	298	Management Information..			1		Interested			
	26 months	8-8.5 CGPA	306	Management Information..	1				Applied			
	29 months	65%-70%	302	Management Information..	1				Applied			
	30 months	7.5-8 CGPA	302	Management Information..	1				Applied			
	32 months	70%-75%	287	Management Information..	1				Applied			
	36 months	50%-59%	309	Management Information..			1		Interested			
		75%-80%	296	Management Information..			1		Interested			
	40 months	9 CGPA and above	309	Management Information..	1				Applied			
	42 months	50%-59%	302	Management Information..	1				Applied			
60%-65%		299	Management Information..	1				Applied				
60 months		75%-80%	304	Management Information..	1				Applied			
					0	1	2	3	0	1	2	3
					Number of Recor..				Number of Recor..			

Sum of Number of Records for each Program broken down by Status vs. University, Work_Ex, Undergrad (group) and Gre. Color shows details about Status. The view is filtered on Status, University and Gre. The Status filter keeps Applied and Interested. The University filter excludes Drexel Universit, Syracuse University Management Information System, University and University of Washingto. The Gre filter excludes Null, 283 and 286.

Applied and Interested Applicants

University	Work_Ex	Undergrad (group)	Gre	Program	Status				Status			
					Applied		Interested		Applied			
University of North Carolina at Charlotte	NA	5-6 CGPA	304	Management Information..	1				Interested			
		6-6.5 CGPA	303	Management Information..	1							
		7-7.5 CGPA	301	Management Information..	1							
		50%-59%	297	Management Information..	1							
		60%-65%	292	Management Information..	1							
			296	Management Information..			1					
		65%-70%	302	Management Information..			1					
		70%-75%	309	Management Information..			1					
	75%-80%	290	Management Information..			1						
University of Pennsylvania	2 months	9 CGPA and above	303	Management Information..			1					
	4 months	7-7.5 CGPA	315	Management Information..			1					
	6 months	8-8.5 CGPA	318	Management Information..			1					
	7 months	7.5-8 CGPA	320	Management Information..			1					
	10 months	6-6.5 CGPA	301	Management Information..	1							
	22 months	50%-59%	293	Management Information..			1					
	24 months	9 CGPA and above	310	Management Information..			1					
	30 months	8.5-9 CGPA	315	Management Information..			1					
	32 months	7-7.5 CGPA	314	Management Information..			1					
	40 months	8-8.5 CGPA	308	Management Information..			1					
	45 months	65%-70%	311	Management Information..			1					
	48 months	7-7.5 CGPA	290	Management Information..			1					
	55 months	60%-65%	311	Management Information..	1							
	60 months	70%-75%	302	Management Information..			1					
		NA	6-6.5 CGPA	290	Management Information..	1						
			7.5-8 CGPA	318	Management Information..			1				
University of Texas at Arlington	1 month	7-7.5 CGPA	298	Management Information..	1							
	3 months	7.5-8 CGPA	297	Management Information..	1							
		70%-75%	305	Management Information..	1							
	5 months	60%-65%	301	Management Information..	1							
	7 months	60%-65%	294	Management Information..	1							
	8 months	60%-65%	305	Management Information..			1					
	9 months	5-6 CGPA	307	Management Information..	1							
	10 months	6-6.5 CGPA	295	Management Information..	1							
	12 months	9 CGPA and above	316	Management Information..			1					
	18 months	60%-65%	292	Management Information..	1							
	24 months	7-7.5 CGPA	295	Management Information..	1							
	29 months	7.5-8 CGPA	297	Management Information..	1							
	30 months	70%-75%	289	Management Information..	1							
	34 months	50%-59%	294	Management Information..	1							
	38 months	7-7.5 CGPA	292	Management Information..	1							
	43 months	7-7.5 CGPA	296	Management Information..			1					
	44 months	65%-70%	292	Management Information..	1							
		70%-75%	300	Management Information..	1							
	48 months	60%-65%	293	Management Information..			1					
		70%-75%	306	Management Information..	1							
	60 months	70%-75%	281	Management Information..			1					
		NA	5-6 CGPA	310	Management Information..			1				
			6-6.5 CGPA	297	Management Information..	1						
			7-7.5 CGPA	292	Management Information..	1						
			8-8.5 CGPA	296	Management Information..			1				
			75%-80%	290	Management Information..			1				
University of Texas at Austin	2 months	70%-75%	325	Management Information..	1							
	10 months	6-6.5 CGPA	292	Management Information..			1					
					0	1	2	3	0	1	2	3
					Number of Recor..				Number of Recor..			

0 1 2 30 1 2 3
Number of Recor.. Number of Recor..

Sum of Number of Records for each Program broken down by Status vs. University, Work_Ex, Undergrad (group) and Gre. Color shows details about Status. The view is filtered on Status, University and Gre. The Status filter keeps Applied and Interested. The University filter excludes Drexel Universit, Syracuse University Management Information System, University and University of Washingto. The Gre filter excludes Null, 283 and 286.

Applied and Interested Applicants

University	Work_Ex	Undergrad (group)	Gre	Program	Status			
					Applied	Interested		
University of Texas at Austin	10 months	85%-90%	329	Management Information..	1			
	12 months	8-8.5 CGPA	302	Management Information..		1		
			315	Management Information..		1		
			326	Management Information..		1		
	20 months	8-8.5 CGPA	330	Management Information..	1			
	22 months	60%-65%	312	Management Information..		1		
	24 months	50%-59%	322	Management Information..	1			
	25 months	75%-80%	319	Management Information..	1			
	30 months	7-7.5 CGPA	320	Management Information..	1			
	33 months	60%-65%	328	Management Information..	1			
	36 months	8.5-9 CGPA	326	Management Information..	1			
	38 months	7.5-8 CGPA	321	Management Information..		1		
	40 months	7.5-8 CGPA	322	Management Information..	1			
		60%-65%	314	Management Information..	1			
	46 months	7-7.5 CGPA	314	Management Information..	1			
	48 months	8-8.5 CGPA	296	Management Information..		1		
		80%-85%	314	Management Information..	1			
	55 months	7-7.5 CGPA	324	Management Information..		1		
	60 months	70%-75%	322	Management Information..		1		
	NA	7.5-8 CGPA	318	Management Information..		1		
		8-8.5 CGPA	327	Management Information..	1			
		60%-65%	296	Management Information..	1			
			314	Management Information..	1			
		65%-70%	295	Management Information..	1			
			304	Management Information..	1			
			320	Management Information..	1			
		75%-80%	299	Management Information..	1			
University of Texas at Dallas	3 months	8-8.5 CGPA	306	Information Technology a..		1		
	6 months	7-7.5 CGPA	311	Information Technology a..	1			
	7 months	9 CGPA and above	315	Information Technology a..		1		
	12 months	6-6.5 CGPA	310	Information Technology a..		1		
		50%-59%	317	Information Technology a..		1		
	13 months	7-7.5 CGPA	305	Information Technology a..	1			
	14 months	70%-75%	307	Information Technology a..	1			
	17 months	75%-80%	312	Information Technology a..		1		
	18 months	8-8.5 CGPA	307	Information Technology a..	1			
		65%-70%	309	Information Technology a..		1		
		70%-75%	305	Information Technology a..		1		
	19 months	7-7.5 CGPA	306	Information Technology a..	1			
	21 months	8-8.5 CGPA	303	Information Technology a..		1		
	23 months	6.5-7 CGPA	301	Information Technology a..	1			
	25 months	8.5-9 CGPA	306	Information Technology a..	1			
	26 months	60%-65%	304	Information Technology a..	1			
	30 months	60%-65%	298	Information Technology a..	1			
			307	Information Technology a..		1		
			315	Information Technology a..		1		
	33 months	70%-75%	299	Information Technology a..	1			
	35 months	65%-70%	304	Information Technology a..		1		
	36 months	7-7.5 CGPA	310	Information Technology a..	1			
		65%-70%	288	Information Technology a..		1		
			301	Information Technology a..		1		
			306	Information Technology a..	1			
	44 months	60%-65%	295	Information Technology a..	1			
					0	1	2	3
					Number of Recor..			

Sum of Number of Records for each Program broken down by Status vs. University, Work_Ex, Undergrad (group) and Gre. Color shows details about Status. The view is filtered on Status, University and Gre. The Status filter keeps Applied and Interested. The University filter excludes Drexel Universit, Syracuse University Management Information System, University and University of Washington. The Gre filter excludes Null, 283 and 286.

Applied and Interested Applicants

University	Work_Ex	Undergrad (group)	Gre	Program	Status				Status			
					Applied		Interested		Applied			
University of Texas at Dallas	45 months	65%-70%	309	Information Technology a..	<div></div>				<div></div>			
	49 months	9 CGPA and above	305	Information Technology a..	<div></div>		<div></div>		<div></div>			
	57 months	6-6.5 CGPA	317	Information Technology a..	<div></div>				<div></div>			
	117 months	60%-65%	311	Information Technology a..	<div></div>		<div></div>		<div></div>			
	NA	7.5-8 CGPA	311	Information Technology a..	<div></div>				<div></div>			
		50%-59%	310	Information Technology a..	<div></div>		<div></div>		<div></div>			
		60%-65%	309	Information Technology a..	<div></div>				<div></div>			
University of Utah	7 months	6.5-7 CGPA	306	Management Information..	<div></div>		<div></div>		<div></div>			
	15 months	8-8.5 CGPA	314	Management Information..	<div></div>		<div></div>		<div></div>			
	18 months	7.5-8 CGPA	308	Management Information..	<div></div>				<div></div>			
	20 months	80%-85%	297	Management Information..	<div></div>		<div></div>		<div></div>			
	21 months	5-6 CGPA	308	Management Information..	<div></div>				<div></div>			
		7.5-8 CGPA	310	Management Information..	<div></div>		<div></div>		<div></div>			
	24 months	70%-75%	302	Management Information..	<div></div>		<div></div>		<div></div>			
	26 months	8-8.5 CGPA	295	Management Information..	<div></div>		<div></div>		<div></div>			
	27 months	6-6.5 CGPA	311	Management Information..	<div></div>				<div></div>			
	30 months	7-7.5 CGPA	304	Management Information..	<div></div>		<div></div>		<div></div>			
	33 months	70%-75%	299	Management Information..	<div></div>				<div></div>			
			312	Management Information..	<div></div>				<div></div>			
	36 months	7-7.5 CGPA	304	Management Information..	<div></div>		<div></div>		<div></div>			
		60%-65%	305	Management Information..	<div></div>				<div></div>			
		65%-70%	303	Management Information..	<div></div>		<div></div>		<div></div>			
		70%-75%	301	Management Information..	<div></div>		<div></div>		<div></div>			
	38 months	6-6.5 CGPA	308	Management Information..	<div></div>		<div></div>		<div></div>			
	39 months	60%-65%	321	Management Information..	<div></div>		<div></div>		<div></div>			
	40 months	9 CGPA and above	305	Management Information..	<div></div>		<div></div>		<div></div>			
	44 months	7.5-8 CGPA	312	Management Information..	<div></div>				<div></div>			
	50 months	65%-70%	290	Management Information..	<div></div>		<div></div>		<div></div>			
			302	Management Information..	<div></div>				<div></div>			
	58 months	65%-70%	298	Management Information..	<div></div>		<div></div>		<div></div>			
	60 months	65%-70%	305	Management Information..	<div></div>				<div></div>			
	NA	50%-59%	297	Management Information..	<div></div>		<div></div>		<div></div>			
		70%-75%	318	Management Information..	<div></div>		<div></div>		<div></div>			
University of Washington	1 month	7.5-8 CGPA	320	Management Information..	<div></div>		<div></div>		<div></div>			
		8-8.5 CGPA	318	Information Management	<div></div>				<div></div>			
			320	Management Information..	<div></div>		<div></div>		<div></div>			
	2 months	7-7.5 CGPA	315	Management Information..	<div></div>				<div></div>			
			323	Management Information..	<div></div>				<div></div>			
	6 months	9 CGPA and above	319	Management Information..	<div></div>		<div></div>		<div></div>			
		6.5-7 CGPA	319	Management Information..	<div></div>				<div></div>			
		8-8.5 CGPA	318	Management Information..	<div></div>		<div></div>		<div></div>			
			322	Information Management	<div></div>		<div></div>		<div></div>			
		9 CGPA and above	317	Management Information..	<div></div>				<div></div>			
	7 months	7.5-8 CGPA	319	Management Information..	<div></div>		<div></div>		<div></div>			
			320	Management Information..	<div></div>		<div></div>		<div></div>			
	12 months	9 CGPA and above	316	Management Information..	<div></div>		<div></div>		<div></div>			
		60%-65%	319	Information Management	<div></div>		<div></div>		<div></div>			
	14 months	8.5-9 CGPA	317	Information Management	<div></div>		<div></div>		<div></div>			
	15 months	6.5-7 CGPA	319	Management Information..	<div></div>				<div></div>			
		7-7.5 CGPA	326	Management Information..	<div></div>		<div></div>		<div></div>			
		7.5-8 CGPA	324	Management Information..	<div></div>				<div></div>			
17 months	75%-80%	306	Management Information..	<div></div>				<div></div>				
18 months	7.5-8 CGPA	327	Management Information..	<div></div>				<div></div>				
					0	1	2	3	0	1	2	3
					Number of Recor..				Number of Recor..			

Sum of Number of Records for each Program broken down by Status vs. University, Work_Ex, Undergrad (group) and Gre. Color shows details about Status. The view is filtered on Status, University and Gre. The Status filter keeps Applied and Interested. The University filter excludes Drexel Universit, Syracuse University Management Information System, University and University of Washingto. The Gre filter excludes Null, 283 and 286.

Applied and Interested Applicants

University	Work_Ex	Undergrad (group)	Gre	Program	Status				Status			
					Applied		Interested			Applied	Interested	
University of Washington	18 months	8.5-9 CGPA	325	Management Information..								
		50%-59%	312	Information Management								
	20 months	7-7.5 CGPA	324	Management Information..								
		70%-75%	316	Information Management								
		75%-80%	303	Management Information..								
	24 months	8-8.5 CGPA	307	Information Management								
			312	Information Management								
		8.5-9 CGPA	312	Information Management								
		75%-80%	316	Information Management								
	26 months	70%-75%	319	Management Information..								
	27 months	60%-65%	306	Information Management								
				Management Information..								
	28 months	70%-75%	322	Information Management								
	31 months	9 CGPA and above	328	Management Information..								
	34 months	70%-75%	314	Management Information..								
	36 months	7-7.5 CGPA	316	Management Information..								
	38 months	7.5-8 CGPA	321	Management Information..								
	40 months	7-7.5 CGPA	316	Information Management								
	42 months	75%-80%	310	Management Information..								
	43 months	70%-75%	315	Management Information..								
		85%-90%	317	Information Management								
	44 months	75%-80%	316	Information Management								
	48 months	8.5-9 CGPA	309	Information Management								
		65%-70%	308	Information Management								
	52 months	8.5-9 CGPA	302	Information Management								
	60 months	65%-70%	320	Information Management								
		75%-80%	317	Management Information..								
	NA	8-8.5 CGPA	314	Information Management								
			321	Management Information..								
		8.5-9 CGPA	322	Management Information..								
Worcester Polytechnic Institute	4 months	60%-65%	306	Management Information..								
	6 months	6-6.5 CGPA	310	Management Information..								
		60%-65%	310	Management Information..								
	8 months	70%-75%	306	Management Information..								
	12 months	70%-75%	306	Management Information..								
	20 months	50%-59%	298	Management Information..								
	29 months	8-8.5 CGPA	300	Management Information..								
	30 months	6.5-7 CGPA	307	Management Information..								
		50%-59%	311	Management Information..								
		60%-65%	315	Management Information..								
		65%-70%	309	Management Information..								
	31 months	50%-59%	306	Management Information..								
	32 months	6.5-7 CGPA	297	Management Information..								
	45 months	65%-70%	311	Management Information..								
	52 months	7-7.5 CGPA	308	Management Information..								
	87 months	65%-70%	297	Management Information..								
	NA	6.5-7 CGPA	314	Management Information..								
		7-7.5 CGPA	293	Management Information..								
			300	Management Information..								
			302	Management Information..								
		7.5-8 CGPA	301	Management Information..								
		50%-59%	306	Management Information..								
			309	Management Information..								
					0	1	2	3	0	1	2	3
					Number of Recor..				Number of Recor..			

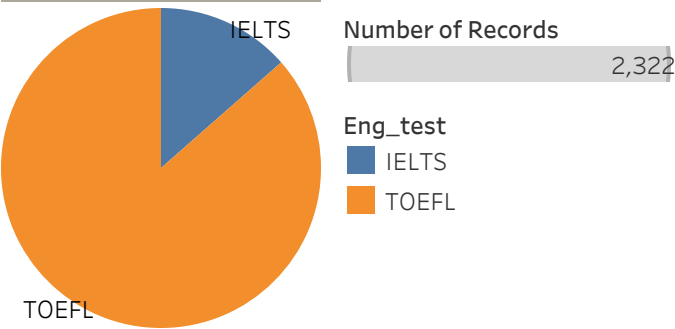
Sum of Number of Records for each Program broken down by Status vs. University, Work_Ex, Undergrad (group) and Gre. Color shows details about Status. The view is filtered on Status, University and Gre. The Status filter keeps Applied and Interested. The University filter excludes Drexel Universit, Syracuse University Management Information System, University and University of Washingto. The Gre filter excludes Null, 283 and 286.

Applied and Interested Applicants

University	Work_Ex	Undergrad (group)	Gre	Program	Status								Status	
					Applied				Interested				Applied	
Worcester Polytechnic Institute	NA	60%-65%	306	Management Information..										<div>■ Applied</div> <div>■ Interested</div>
			309	Management Information..										
		70%-75%	302	Management Information..										
					0	1	2	3	0	1	2	3		
					Number of Recor..				Number of Recor..					

Sum of Number of Records for each Program broken down by Status vs. University, Work_Ex, Undergrad (group) and Gre. Color shows details about Status. The view is filtered on Status, University and Gre. The Status filter keeps Applied and Interested. The University filter excludes Drexel Universit, Syracuse University Management Information System, University and University of Washingto. The Gre filter excludes Null, 283 and 286.

IELTS VS TOFEL



Eng_test. Color shows details about Eng_test. Size shows sum of Number of Records. The marks are labeled by Eng_test. The view is filtered on Eng_test, which keeps IELTS and TOEFL.

